

Department of Labor and Workforce Development

ADMINISTRATIVE SERVICES
Management Services

PO Box 111149 Juneau, Alaska 99811 Main: 907.465.5980 Fax: 907-465-2107

April 29, 2020

Phat Chau, Cost Negotiator
OASAM/BOC/OAMS/Division of Cost Determination (DCD)
U.S. Department of Labor
200 Constitution Avenue, N.W., Room S-1510
Washington, DC 20210

Dear Mr. Chau,

Enclosed is the FY2020 Indirect Cost Proposal for the Alaska Department of Labor and Workforce Development. Changes to this plan include:

- The transfer of the director position of the Administrative Services Division to the Office of Management and Budget in the Office of the Governor per Administrative Order #302.
- The transfer of the Grants Unit positions from the Division of Employment and Training Services, Workforce Development to the Workforce Investment Board in the Commissioner's Office.
- Reiterating costs from FY17 SWCAP report as the FY18 SWCAP report is not yet available. Costs are reflected in Schedule VII-A for the Statewide Indirect Cost Rate.
- Costs above the federal salary cap for Executive Level II under TEGL 05-06 are included in the Direct Costs columns in Schedules VI C-1 and VI C-2.
- Adding Appendix B2-2 for unbilled indirect cost from previous fiscal years. Costs are reflected in Schedules VII-B Department-Wide and Schedule IX-B.

If there is additional information needed, please feel free to contact Rachel Paguio, Finance Officer, Administrative Services Division, at (907) 465-6529.

Sincerely,

William Endicott Acting Director

Enclosures

cc: Rachel Paguio, Finance Officer, Administrative Services, DOLWD



Alaska Department of Labor and Workforce Development

FY2020 Indirect Cost Proposal

For Fiscal Year Ending June 30, 2020

State of Alaska
Department of Labor and Workforce Development
Division of Administrative Services



TABLE OF CONTENTS

Section I.	Introduction	1
Section II.	Certificate of Indirect Costs	4
Section III.	Organization Overview	6
Section IV.	Cost Policy	22
Section V.	Financial Information	27
Section VI.	Classification of Costs	37
Section VII.	FY2020 Department-Wide Fixed Indirect Cost Rate	79
Section VIII.	FY2020 Vocational Rehabilitation Division Fixed Indirect Cost Rate	84
Section IX.	FY2020 Employment and Training Services Division Fixed Indirect Cost Rate	89
Section X.	Allocated Costs	94
Appendix A:	FY2020 Organization Charts	
Appendix B1:	Chart of Accounts	
Appendix B2:	Financial Reports	
Appendix C:	FY2018 and FY2020 Leases	
Appendix D:	FY2018 Legislative Audit	
Appendix E:	FY2018 Administrative Systems (IRIS/AKPAY/ALDER) Unbilled	
Appendix F:	FY2017 Statewide Cost Allocation Plan Agreement	
Appendix G:	FY2018 Tax Collection Activity	
Appendix H:	FY2018 Unemployment Insurance Penalties and Interest Activity	
Appendix I:	Income Eligibility Verification System	
Appendix J:	Trend Analysis, FY2019 and FY2020	



SECTION I INTRODUCTION

INTRODUCTION PAGE 1



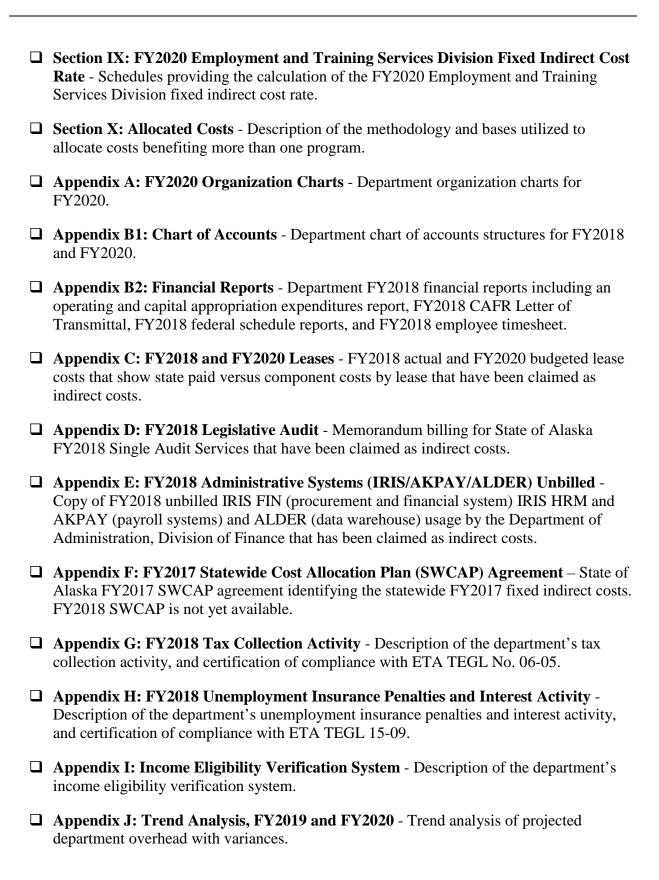
INTRODUCTION

This document comprises the indirect cost rate proposal (hereby known as the proposal) for the Alaska Department of Labor and Workforce Development (hereby known as the department) for the department's fiscal year beginning July 1, 2019 and ending June 30, 2020 (FY2020). The proposal has been developed to support the approval of a FY2020 department-wide fixed indirect cost rate, FY2020 Vocational Rehabilitation division fixed indirect cost rate, and FY2020 Employment and Training Services division fixed indirect cost rate by the U.S. Department of Labor (USDOL). The department's federal cognizant agency is USDOL.

The proposal has been prepared in accordance with U.S. Office of Management and Budget (OMB) Circular 2 CFR 200 Subpart E, "Cost Principles," which establishes principles and procedures for the allowability and recovery of both direct and indirect costs on federally funded programs. Financial and supporting information required by OMB Circular 2 CFR 200 Appendix VII and USDOL to be included in an indirect cost rate proposal have been included in this submission. The information is presented in the following proposal sections and appendices:

Section II: Certificate of Indirect Costs - Certificate signed by an authorized department official certifying the proposal has been prepared in accordance with applicable policies and procedures of OMB Circular 2 CFR 200 Subpart E.
Section III: Organization Overview - Description of the responsibilities, services and funding of the department's divisions and programs.
Section IV: Cost Policy - Statements on the department's cost policies and descriptions of procedures and methods used to assign costs to benefiting programs and funding sources.
Section V: Financial Information - Schedules providing the department's actual expenditures for the fiscal year ended June 30, 2018 (FY2018) and budgeted expenditures and funding for FY2020.
Section VI: Classification of Costs - Schedules providing the department's classification of costs as either direct or indirect and supporting schedules for costs classified as indirect costs.
Section VII: FY2020 Department-Wide Fixed Indirect Cost Rate - Schedules providing the calculation of the FY2020 department-wide fixed indirect cost rate.
Section VIII: FY2020 Vocational Rehabilitation Division Fixed Indirect Cost Rate - Schedules providing the calculation of the FY2020 Vocational Rehabilitation Division fixed indirect cost rate.

INTRODUCTION PAGE 2



INTRODUCTION PAGE 3

ALASKA DEPARTMENT OF
LABOR AND WORKFORCE DEVELOPMENT

FY2020 ICRP

SECTION II

CERTIFICATE OF INDIRECT COSTS



STATE OF ALASKA DEPARTMENT OF LABOR AND WORKFORCE DEVELOPMENT CERTIFICATE OF INDIRECT COSTS

This is to certify that I have reviewed the indirect cost rate proposal submitted herewith and to the best of my knowledge and belief:

- 1) All costs included in this proposal to establish fixed indirect costs rates for FY2020 are allowable in accordance with the requirements of the Federal award(s) to which they apply and OMB Circular 2 CFR 200 Subpart E, "Cost Principles." Unallowable costs have been adjusted for in allocating costs as indicated in the cost allocation plan.
- 2) All costs included in this proposal are properly allocable to Federal awards on the basis of a beneficial or causal relationship between the expenses incurred and the agreements to which they are allocated in accordance with the applicable requirements. Further, the same costs that have been treated as indirect costs have not been claimed as direct costs. Similar types of costs have been accounted for consistently and the Federal government will be notified of any accounting changes that would affect the predetermined rate.

I declare that the foregoing is true and correct.

Governmental Unit: State of Alaska, Department of Labor and Workforce Development	t
Signature: William English	
Name of Official: William Endicott	
Title: Acting Director, Division of Administrative Services	
Date of Execution: $4/29/20$	



SECTION III
ORGANIZATION OVERVIEW



ORGANIZATION OVERVIEW

In FY2020, the department consists of the Office of the Commissioner, the Alaska Workforce Investment Board, the Alaska Labor Relations Agency and six divisions: Administrative Services, Workers' Compensation, Labor Standards and Safety, Employment and Training Services, Vocational Rehabilitation and the Alaska Vocational Technical Center. Each division consists of components which are described below.

FY2018 actual expenditures and FY2020 budgeted expenditures and funding information for each component is provided in Section V of the proposal, and FY2020 organization charts are provided in Appendix A of the proposal.

Office of the Commissioner

The mission of the Office of the Commissioner is to provide support and policy direction to divisions within the department. The Office of the Commissioner is responsible for ensuring coordination and accomplishment of the department's mission and responsibilities. The Commissioner and Deputy Commissioner provide policy direction and management oversight of all department activities. Strong direction from the Office of the Commissioner is critical to the success of the services provided by the department.

Funding Sources:

1003: General Fund Match

1004: General Fund Receipts

1007: Inter-Agency Receipts

Alaska Workforce Investment Board

The Workforce Investment Board (WIB) component provides staff support to the Alaska Workforce Investment Board, which contributes to the department's mission as the lead state planning and coordinating entity for state and federal workforce development programs. Effective July 15, 2019, the Grants Unit from the Division of Employment and Training Services (DETS), Workforce Development component was transferred to the WIB component for supervision. In FY2020, the positions, and sub-grantee awards were funded by a reimbursable services agreement (RSA). In FY2021, the budget authorization will transfer to WIB, removing the need for a RSA. DETS Administrative component will continue to provide financial, reporting, technical assistance and support.

Funding Sources:

1007: Inter-Agency Receipts

Alaska Labor Relations Agency

The mission of the Alaska Labor Relations Agency is to facilitate cooperative relations between Alaska's public employers and the labor organizations that represent public employees. The component administers the Public Employment Relations Act and the labor provisions of the Alaska Railroad Corporation Act. The Agency promotes cooperative relations between government and its employees and protects the public by assuring effective and orderly operations of government.

Agency services include: conducting elections on union representation for collective bargaining; investigating unfair labor practice complaints, unit composition disputes, representation and other issues; conducting pre-hearing conferences, hearings and issuing decisions; considering employee claims for religious exemption from the obligation to pay monthly union dues; determining strike class eligibility of employees; conducting periodic public meetings and training.

Funding Source:

1004: General Fund Receipts

Administrative Services Division

The mission of the Administrative Services Division (ASD) is to provide support to the department's programs. The division provides centralized support services, assists in formulation of operating policies, and develops and implements management procedures for the department. The division consists of four components: Management Services, Leasing, Data Processing, and Labor Market Information.

Management Services Component

The Management Services component provides for efficient and effective administrative services in support of the department's programs. The component provides budget planning, development, monitoring and reporting; federal and state accounting and reporting; human resources consultation and recruitment support; and procurement, mail and office space management for department programs.

In FY2017, Shared Services of Alaska (SSOA) was created as a new division under the Alaska Department of Administration (DOA) to provide back-office support of common administrative transactions to allow agencies to focus on core mission responsibilities. The first function moved to SSOA was travel reimbursements, and as a result three positions from the Management Services component were transferred to SSOA in FY2018. The second function moved to SSOA is general accounts payable, and as a result two positions from the Management Services component transferred to SSOA in FY2019. Funding for all five of these positions are charged to Management Services from SSOA via Reimbursable Service Agreement.

Per Administrative Order number 302 and effective January 3, 2019, to ensure cohesive and effective implementation of statewide policy and fiscal directives, the director position of the

Administrative Services Division was transferred to the Office of Management and Budget (OMB) in the Office of Governor. The purpose of this order was to streamline and increase accountability of budget and policy administration within the Executive Branch of State government by centralizing all significant administrative services oversight. This position continues to provide supervision of the Administrative Services Division, and funding for the position is charged to Management Services from OMB via RSA.

Funding Sources:

1002: Federal Receipts

■ Indirect cost recoveries from grants and awards administered by the department.

1003: General Fund Match

1004: General Fund Receipts

1007: Inter-Agency Receipts

Leasing Component

The Leasing component provides state funding to offset lease costs for department programs. These lease costs are paid via a RSA with DOA. DOA provides lease procurement, space management and makes payments to lessors for space occupied by the department. Divisions pay the remainder of the RSA for lease expenses to DOA.

Funding Sources:

1004: General Fund Receipts

Data Processing Component

The Data Processing component provides technical, analytical and business specific expertise to assist customers in efficiently achieving their goals. The component also supports and enhances the department's information infrastructure, which includes developing, integrating and maintaining applications, and securing data in department databases and files.

Per Administrative Order 284 and effective April 25, 2017, the Office of Information Technology (OIT) was established within DOA to work with departments to improve the way the State acquires and manages information technology and to use a coordinated approach that builds on existing structures and successful practices for maximum public benefit. As a part of this initiative, the department's lead Data Processing Manager was transferred to OIT in FY2018. This position continues to provide supervision of the department's Data Processing component and IT positions. In FY2019, eight more positions from the Data Processing component were transferred to OIT. Funding for all nine of these positions are charged to Data Processing from OIT via RSA.

Funding Sources:

1002: Federal Receipts

- CFDA 17.207 Employment Service/Wagner-Peyser Funded Activities
- CFDA 17.225 Unemployment Insurance Administration

1004: General Fund Receipts

1007: Inter-Agency Receipts

Labor Market Information Component

The Labor Market Information component provides accurate and timely economic and demographic data and analysis to assist government, industry, and individuals in making informed decisions. The component collects, analyzes, and publishes information on employment, unemployment, wage, occupational injuries, population estimates, and forecasts.

Funding Sources:

1002: Federal Receipts

- CFDA 17.002 Labor Force Statistics Current Employment Statistics; Local Area Unemployment Statistics; Quarterly Census of Employment and Wages; and Occupational Employment Statistics
- CFDA 17.005 Compensation and Working Conditions Annual Survey; Census of Fatal Occupational Injuries
- CFDA 17.207 Employment Service/Wagner-Peyser Funded Activities Labor Market/Workforce Information Grants to States
- CFDA 90.100 Denali Commission Program Distressed Community

1004: General Fund Receipts

1007: Inter-Agency Receipts

1092: Mental Health Trust Authority Authorized Receipts

1108: Statutory Designated Program Receipts

1157: Workers Safety and Compensation Administration Account

ORGANIZATION OVERVIEW

Workers' Compensation Division

The mission of the Workers' Compensation Division is to ensure the efficient, fair and predictable delivery of indemnity, medical and reemployment benefits intended to enable workers to return to work at a reasonable cost to employers. The division ensures injured Alaska workers receive benefits as defined by law. The division assures that employees are properly compensated for their work related injuries or illnesses; that employers' rights are protected; that payments to and from the Second Injury Fund are made properly to assure the viability and stability of the fund; and provides assistance with medical and health care costs for injured fishermen. The division consists of five components: Workers' Compensation, Workers' Compensation Appeals Commission, Workers' Compensation Benefits Guaranty Fund, Second Injury Fund and Fishermen's Fund.

Workers' Compensation Component

The Workers' Compensation component is the administrative arm of the Alaska Workers' Compensation Board, enforcing the Alaska Workers' Compensation Act. The component investigates uninsured employers, tracks and records all aspects of workers' compensation and provides information as requested. The component conducts mediations, pre-hearings and formal hearings, issues formal decisions and orders that are appealable, administers the volunteer reemployment benefits program and provides for general compliance with the Act.

Funding Sources:

1157: Workers Safety and Compensation Administration Account

Workers' Compensation Appeals Commission Component

The Workers' Compensation Appeals Commission component ensures timely, thoughtful, well-reasoned, and sound decisions on appeals from final decisions and orders of the Alaska Workers' Compensation Board. The commission is the exclusive and final authority for determining all questions of law and fact arising out of the Alaska Workers' Compensation Act. On matters taken to the commission, the decision of the commission is final and conclusive, unless appealed to the Alaska Supreme Court.

Funding Sources:

1157: Workers Safety and Compensation Administration Account

Workers' Compensation Benefits Guaranty Fund Component

The Workers' Compensation Benefits Guaranty Fund component provides for paying benefits (both medical and weekly disability compensation) to workers who have been injured while working for an employer that was not in compliance with the Alaska Workers' Compensation Act and fails to pay benefits owed the injured worker. Payment of medical benefits allows workers to receive

prompt medical care allowing them to recover and return to work. Revenue to the fund is received from penalties and fines assessed against employers that do not comply with the Act.

Funding Sources:

1203: Workers' Compensation Benefits Guaranty Fund

Second Injury Fund Component

The Second Injury Fund component facilitates reemployment of injured workers. The component ensures that workers' compensation insurance premiums for employees suffering from a condition caused by an earlier injury are equivalent to those of able-bodied workers by limiting the liability of an employer in regards to the amount of compensation, which is paid when a disabled employee is involved in a second injury. The component provides an incentive for employers to hire or retain an injured or disabled worker by helping to maintain insurance premiums for these employees that are equivalent to those of able-bodied workers. Revenue to the fund is from insurers and self-insured employers.

Funding Sources:

1031: Second Injury Fund Reserve Account

Fishermen's Fund Component

The Fishermen's Fund component provides assistance with the medical and health care costs of occupational injuries or illnesses due to commercial fishing activities on shore or in state waters, allowing commercial fishermen to get back to work promptly. The Fishermen's Fund was established in 1951 and provides funds for the care and treatment of Alaska licensed commercial fishermen whose injuries or illnesses are directly connected to operations as fishermen. The Fund is not an insurance program, but an emergency payer of last resort for medical costs. Revenue to the fund comes from commercial fishing licenses.

Funding Sources:

1032: Fishermen's Fund Reserve Account

Labor Standards and Safety Division

The mission of the Labor Standards and Safety Division is to provide safe and legal working conditions. The division provides oversight, enforcement, consultation and training services relating to wage and hour laws, employment preference, child labor laws and occupational safety and health; licensing enforcement of construction contractors and electrical and mechanical administrators; certification of electricians, power linemen, plumbers, blasters and painters; certification and training for individuals who work with toxic and hazardous substances; and inspections of electrical and mechanical systems for code compliance. The division consists of four components: Wage and

Hour Administration, Mechanical Inspection, Occupational Safety and Health and the Alaska Safety Advisory Council.

Wage and Hour Administration Component

The Wage and Hour Administration component ensures that employees are justly compensated for their work, safeguards workers from unscrupulous employment practices, and ensures that children are not exploited by employment in dangerous occupations. Collection of wages for employees, who have not been properly paid, is performed by a staff of investigators and technicians in three regional offices statewide, who investigate underpayment, or nonpayment, of wages earned or benefits accrued. Investigative staff also educate employers and employees about their rights and obligations under Alaska labor laws through employer visits, seminars, briefings and other forums.

Funding Sources:

1004: General Fund Receipts

1007: Inter-Agency Receipts

Mechanical Inspection Component

The Mechanical Inspection component protects the public safety by providing oversight and inspection for hazards related to boilers, pressure vessels, elevators, escalators, trams, lifts, and electrical and plumbing installations statewide; and by testing and licensing people associated with some of these activities. Component services include:

- ☐ Issuance of certificates of fitness for validating the qualifications of electricians, power linemen, plumbers, and boiler operators;
- ☐ Inspection of boilers and pressure vessels for safety;
- ☐ Inspection of new construction and alterations to existing construction, for compliance with applicable state plumbing and electrical codes;
- ☐ Inspection of new and existing elevators, escalators, tramways, ski lifts and amusement rides for safety and proper maintenance and operation;
- ☐ In conjunction with the Department of Commerce, Community and Economic Development, ensuring electricians, plumbers, construction contractors and electrical/mechanical administrators have proper certificates and/or licenses.

Funding Sources:

1005: General Fund Program Receipts

1007: Inter-Agency Receipts

1172: Building Safety Account

Occupational Safety and Health Component

The Occupational Safety and Health component works in partnership with Alaskan employers and workers toward eliminating workplace injuries, illnesses and deaths through a combination of consultation and enforcement functions and by assisting employers in complying with state and federal regulations relating to occupational safety and health. Component services include:

Providing for prompt elimination or restraint of imminent danger situations and investigating employee complaints, work-related fatalities, and catastrophes;
Completing compliance inspections in accordance with state and federal mandates, without advance notice, to assess workplace safety and health and issuing citations if necessary;
Preparing, adopting, amending, or repealing general and specific safety and health standards governing the conditions of employment in all workplaces to be "as stringent" as those adopted or recognized by the United States Secretary of Labor under the authority of the Occupational Safety and Health Act of 1970;
Protecting employees against discharge or discrimination for exercising the rights afforded by the Alaska Occupational Safety and Health (AKOSH) standards;
Encouraging voluntary compliance by employers and employees in reducing the number of safety and health hazards at their work places through consultative on-site visits and providing employers and employees training on state and federal regulations;
Processing employer requests for variances from existing standards;
Compiling and disseminating statistical information on program activity for department and state administrators and the federal Occupational Safety and Health Administration (OSHA);
Issuing certificates of fitness for validating the qualifications of painters, asbestos abatement workers, and explosive handlers; and auditing asbestos abatement and explosive handlers training programs.

Funding Sources:

1002: Federal Receipts

- CFDA 17.503 Occupational Safety and Health Program 23G
- CFDA 17.504 Consultation Agreements 21D

1003: General Fund Match

1004: General Fund Receipts

1005: General Fund Program Receipts

1007: Inter-Agency Receipts

1157: Workers Safety and Compensation Administration Account

Alaska Safety Advisory Council Component

The Alaska Safety Advisory Council component organizes the annual Governor's Safety and Health Conference that presents three days of occupational safety and health seminars to business owners, managers, supervisors and employees and is funded by receipts from attendees and businesses that choose to participate. In addition to sponsoring the annual conference, the Alaska Safety Advisory Council works with organizations, individuals and groups that are interested in the promotion of safety to reduce accidental death and injury.

Funding Sources:

1108: Statutory Designated Program Receipts

Employment and Training Services Division

The mission of the Employment and Training Services Division is to develop and support workforce development programs designated to meet Alaska's needs and to provide labor exchange, employment and training services, and unemployment insurance to Alaskans and Alaska business thereby advancing opportunities for employment and providing economic stability for communities in Alaska.

Employment and Training Services Administration Component

The Employment and Training Services Administration component provides administrative support and oversight of the division's budget and financial policies and procedures.

Funding Sources:

1002: Federal Receipts

■ Indirect cost recoveries from grants and awards administered by the division.

1007: Inter-Agency Receipts

Workforce Services Component

The Workforce Services component provides labor exchange services for all Alaskans, connects employers with job seekers, prepares job seekers for employment, provides specialized labor exchange services in order to place job seekers in unsubsidized employment and provides priority services to veterans in compliance with federal laws.

Funding Sources:

1002: Federal Receipts

- CFDA 17.207 Employment Service/Wagner-Peyser Funded Activities
- CFDA 17.258 WIOA Adult Program
- CFDA 17.268 H-1B Job Training Grants American Apprenticeship Initiative Project
- CFDA 17.278 WIOA Dislocated Worker Formula Grants
- CFDA 17.801 Disabled Veterans' Outreach Program Disable Veterans Outreach and Local Veterans' Employment Representative Programs
- CFDA 96.008 Social Security Work Incentives Planning and Assistance Program

1007: Inter-Agency Receipts

1049: Training and Building Fund

1108: Statutory Designated Program Receipts

Workforce Development Component

The Workforce Development component administers state and federal workforce development programs designed to meet Alaska's workforce needs in priority occupations and industries identified by the Alaska Workforce Investment Board. The component provides grant program performance evaluation, and through grants provides adult learners instruction in the basic skills of reading, writing, mathematics, English as a Second Language (ESL) and General Educational Development (GED) preparation and testing with emphasis on practical life skills and integrating workplace readiness skills into instruction. This component also manages pass-through grants for the Technical and Vocational Education Program and Alaska Construction Academy programs. Effective July 15, 2019, the Grants Unit from the Division of Employment and Training Services (DETS), Workforce Development component was transferred to the WIB component for supervision. However, DETS will continue to provide financial, reporting, technical assistance and support.

Funding Sources:

1002: Federal Receipts

- CFDA 17.207 Employment Service/Wagner-Peyser Funded Activities
- CFDA 17.235 Senior Community Service Employment Program
- CFDA 17.245 Trade Adjustment Assistance
- CFDA 17.258 WIOA Adult Program
- CFDA 17.259 WIOA Youth Activities
- CFDA 17.268 H-1B Job Training Grants American Apprenticeship Initiative Project
- CFDA 17.270 Reentry Employment Opportunities Fidelity Bonding Demonstration
- CFDA 17.271 Work Opportunity Tax Credit Program
- CFDA 17.273 Temporary Labor Certification for Foreign Workers
- CFDA 17.277 WIOA National Dislocated Worker National Emergency Grants
- CFDA 17.278 WIOA Dislocated Worker Formula Grants
- CFDA 17.280 WIOA Dislocated Worker National Reserve Demonstration Grants— Opioid Crisis
- CFDA 17.285 Apprenticeship USA Grants
- CFDA 17.801 Disabled Veterans Outreach Program and Local Veterans' Employment Representative Program
- CFDA 84.002 Adult Education Basic Grants to States

1003: General Fund Match

1004: General Fund Receipts

1054: State Training and Employment Program Account

1151: Technical and Vocational Education Program Account

Unemployment Insurance Component

The Unemployment Insurance (UI) component assesses and collects employer and employee contributions for deposit into the UI Trust Fund, the State Training and Employment Program account, and the Technical and Vocational Education Program account; and pays UI benefits to workers who are temporarily unemployed.

Funding Sources:

1002: Federal Receipts

- CFDA 17.207 Employment Service/Wagner-Peyser Funded Activities
- CFDA 17.225 Unemployment Insurance Administration; and Alternative Trade Adjustment Assistance benefit, Emergency Unemployment Compensation, Reemployment & Eligibility Assessment, SBR Benefit Audit Recovery Tracking System, SBR State Information Data Exchange System Implementation, SBR Wage Verification, Disaster Unemployment Assistance Administration and Disaster Unemployment Assistance Benefits
- CFDA 97.034 Disaster Unemployment Assistance Disaster Relief Administration and Benefits

1005: General Fund Program Receipts

1007: Inter-Agency Receipts

1054: State Training and Employment Program Account

1108: Statutory Designated Program Receipts

1151: Technical and Vocational Education Program Account

Vocational Rehabilitation Division

The mission of the Vocational Rehabilitation Division is to assist people with disabilities to obtain and maintain employment. The division administers a combined federal/state program under the authority of the Rehabilitation Act of 1973, as amended in 1998. The division works to assist in accomplishing the individualized goals for employment of each person with a disability. A full array of vocational rehabilitation services, support and assistance in employment, assistive technology and referrals are offered. In partnership with other state agencies, private sector businesses, vendors and non-profit organizations, individuals are assisted and encouraged in realizing their potential and personal independence as full participants and citizens in their community. Employers are provided with properly trained and willing workers able to do the job.

ORGANIZATION OVERVIEW

The division also adjudicates claims on behalf of the Social Security Administration for Title II and Title XVI applicants for disability benefits and provides referrals for services. The division consists of four components: Vocational Rehabilitation Administration, Client Services, Disability Determination, and Special Projects.

Vocational Rehabilitation Administration Component

The Vocational Rehabilitation Administration component provides administrative oversight and support for all programs and activities of the division. The component: sets policy and provides oversight and evaluation of the activities of the division; monitors grants to public and private non-profit organizations providing disabilities services; identifies new federal and state resources available to support the program; participates in a collaborative partnership with two federally required consumer controlled councils to ensure an effective service delivery system.

Funding Sources:

1002: Federal Receipts

■ Indirect cost recoveries from grants and awards administered by the division.

1007: Inter-Agency Receipts

Client Services Component

The Client Services component provides direct services to individuals with disabilities. Services are planned and delivered for the purpose of assisting individuals with disabilities who are in need of vocational rehabilitation to prepare for and acquire employment in the competitive labor market. Vocational rehabilitation counselors, assistants and support staff provide direct services to individuals with disabilities. Case services funds are used to purchase services for individuals with disabilities who are eligible for vocational rehabilitation. Federal law requires the provision of a variety of services to meet the individual vocational needs of a person with a disability. The Client Services component also manages the Business Enterprise Program (BEP). BEP has two sources of income: revenue from state property vending facilities; and the portion of revenue attributable to facilities on federal property also known as Randolph-Sheppard receipts.

Funding Sources:

1002: Federal Receipts

- CFDA 84.126 Rehabilitation Services Vocational Rehabilitation Grants to States
- CFDA 96.006 Supplemental Security Income

1003: General Fund Match

1117: Randolph Sheppard Small Business Fund

1237: Vocational Rehabilitation Small Business Enterprise Revolving Fund

Disability Determination Component

The Disability Determination (DD) component provides efficient adjudication of claims for disability benefits under the Title II and Title XVI of the Social Security Act. DD operates as a federally regulated agency. Adjudication services are also provided for the Department of Health and Social Services, Division of Public Assistance and are funded through an RSA. DD is responsible for obtaining medical records and in certain situations purchasing medical exams in order to adjudicate these disability claims.

Funding Sources:

1002: Federal Receipts

■ CFDA 96.001 - Social Security - Disability Insurance

1007: Inter-Agency Receipts

Special Projects Component

The Special Projects component includes innovative projects that address client needs in support of their employment goals and are complementary to the basic vocational rehabilitation service program designed to address state and federal initiatives. The Special Projects component also provides for the development, implementation, and evaluation of a comprehensive service delivery system whereby persons with disabilities residing in all areas of the state will be able to access assistive technology services and/or devices.

Funding Sources:

1002: Federal Receipts

- CFDA 84.177 Rehabilitation Services Independent Living Services for Older Individuals Who are Blind
- CFDA 84.187 Supported Employment Services for Individuals with the Most Significant Disabilities
- CFDA 93.464 Administration for Community Living (ACL) Assistive Technology

1003: General Fund Match

1004: General Fund Receipts

1007: Inter-Agency Receipts

Alaska Vocational Technical Center Division

The mission of the Alaska Vocational Technical Center (AVTEC) Division is to provide marketdriven vocational and technical training. AVTEC consists of two components: Alaska Vocational Technical Center, and AVTEC Facilities Maintenance.

Alaska Vocational Technical Center Component

The Alaska Vocational Technical Center (AVTEC) component offers post-secondary vocational and technical training for Alaskans. AVTEC provides long-term programs supporting business and industry employment needs plus a wide variety of short-term training and educational programs. AVTEC coordinates with secondary education programs in preparing career paths for Alaska high school students.

Funding Sources:

1002: Federal Receipts

- CFDA 84.063 Federal Pell Grant Program
- CFDA 84.268 Federal Direct Student Loans

1004: General Fund Receipts

1005: General Fund Program Receipts

1007: Inter-Agency Receipts

1108: Statutory Designated Program Receipts

1151: Technical and Vocational Education Program Account

AVTEC Facilities Maintenance Component

The AVTEC Facilities Maintenance component includes costs for maintenance, repair, renewal, replacement, upgrade and custodial services of AVTEC's 16 state-owned education facilities.

In FY2018, the Division of Facilities Services (DFS) was established within Department of Transportation and Public Facilities (DOTPF) to consolidate statewide facilities maintenance functions under one department. The transition of maintenance staff from individual agencies to DOTPF has been staggered. Six AVTEC Facilities Maintenance staff transferred to DFS in FY2020. Funding for all of these positions are charged to AVTEC from DFS via RSA.

Funding Sources:

1007: Inter-Agency Receipts

1061: Capital Improvement Project Receipts

This concludes the department's organization overview. Organization charts are provided in Appendix A.

SECTION IV COST POLICY

COST POLICY PAGE 22



COST POLICY

The State of Alaska maintains a statewide accounting system, the Integrated Resource Information System (IRIS), which identifies all expenditures by department, division, component, program, type of cost and appropriation or funding source. IRIS integrates the statewide procurement and financial (IRIS FIN), and payroll (IRIS HRM) systems. Costs recorded in IRIS are identified by appropriation and major program/program structures. Data is extracted from IRIS into a statewide reporting system (ALDER). ALDER is a data warehouse system and reporting platform for financial and payroll activity that is used for financial statements and reporting. The state's fiscal year is July 1st through June 30th. The state utilizes a modified accrual basis for accounting and financial statements.

Accounting Policies

Due to the funding of department programs by both state and federal funding sources, the department's policies and procedures related to the assignment of costs to funding sources follow both state and federal principles, standards and policies. The department incurs and records costs in accordance with State of Alaska fiscal policies and procedures. State policies and procedures have been developed in accordance with generally accepted accounting principles (GAAP) as recognized by the Governmental Accounting Standards Board (GASB). The department's policies and procedures related to the assignment of costs to funding sources follow GAAP principles as recognized by GASB and principles presented in U.S. Office of Management and Budget (OMB) Circular 2 CFR 200 Subpart E, "Cost Principles."

Department procedures and controls are routinely reviewed for compliance with applicable state and federal accounting standards and policies by the State of Alaska, Division of Legislative Audit (DLA) and by federal program auditors. The State of Alaska Comprehensive Annual Financial Report is audited by DLA in accordance with Government Auditing Standards and the results are released via the Single Audit for the State of Alaska.

Generally Accepted Accounting Principles

There are three basic concepts incorporated within GAAP that are followed by the department. First, costs are necessary and reasonable for proper performance of a program. Second, costs are charged or allocated to programs in accordance with relative benefits received. A program is only charged for services it utilizes or benefits from and is only charged in relation to benefits derived from the service. Third, costs are accorded consistent treatment as either direct or indirect. A cost is not charged to a program as a direct cost if any other costs incurred for the same purpose in like circumstances have been allocated to a program as indirect costs.

OMB Circular 2 CFR 200 Subpart E

In recognition of OMB Circular 2 CFR 200 Subpart E requirements, department costs are determined and charged to federal awards in accordance with the following general criteria:

COST POLICY PAGE 23

	Costs are necessary and reasonable for proper and efficient performance and administration of federal awards;	
	Costs are allocable to federal awards only if the goods or services involved are chargeable or assignable to such federal awards in accordance with relative benefits received;	
	Costs are authorized or not prohibited under federal, state or local laws or regulations;	
	Costs conform to any limitations or exclusions set forth in the circular principles, federal laws, terms and conditions of the federal award, or other governing regulations as to types or amounts of cost items;	
	Costs are accorded consistent treatment - a cost has not been assigned to a federal award as a direct cost if any other cost incurred for the same purpose in like circumstances has been allocated to the federal award as an indirect cost;	
	Except as otherwise provided for in the circular, costs have been determined in accordance with generally accepted accounting principles;	
	Costs have not been included as a cost or used to meet cost sharing or matching requirements of any other federal award in either the current or a prior period, except as specifically provided by federal law or regulation;	
	Costs are net of all applicable credits;	
	Costs are adequately documented.	
Types of Costs		
_	ment, in the performance of its duties and responsibilities, incurs both direct and indirect	

The department, in the performance of its duties and responsibilities, incurs both direct and indirect costs. Direct costs are costs that can be specifically or readily identified with a specific cost objective or program. Indirect costs are costs necessary for the effective, efficient operation of programs that cannot be readily identified to a specific cost objective or program without effort disproportionate to results achieved. Three methods are used to assign costs: direct cost assignment, cost allocation and application of indirect cost rates.

Direct Cost Assignment

The majority of the department's costs are costs that are specifically or readily identifiable with a specific cost objective or program. All direct costs are supported by auditable documentation.

□ Salaries and wages are charged directly to appropriate programs based on state policies and procedures and applicable OMB Circular 2 CFR 200 Subpart E requirements for the documentation of personnel services.

COST POLICY PAGE 24

- ☐ Fringe Benefits are identified specifically to each employee and are assigned to programs in the same ratio as an employee's salary. Fringe benefits include:
 - Health, dental and life insurance
 - Federal and state unemployment insurance
 - Public Employee Retirement Plan
 - Alaska Supplemental Benefits in lieu of Social Security benefits
 - Legal Trust Plan
 - Workers' Compensation
 - Terminal leave (a reserve account used to pay terminating employees the unused balance of their leave account)
 - Leave cash-in (a reserve account used to pay employees when they cash in leave in lieu of taking time off)
- Other all other direct costs are supported by vendor invoices, contracts, reimbursable service agreements and other appropriate documentation.

Cost Allocation

The department allocates costs benefiting more than one program that cannot be readily identified with a specific cost objective or program. Costs are allocated as they occur on appropriate allocation bases. Costs allocated to central administrative and support units and division administrative units are included in the development of indirect cost rates. Examples of allocated costs are leave costs of personnel charged to multiple funding sources, leased space that is shared by multiple benefitting programs, maintenance agreements for equipment that is shared by multiple benefitting programs, and office supplies. Section X, Allocated Costs, of the proposal provides information on allocated costs and the bases utilized to allocate costs.

Indirect Cost Rate

The department utilizes indirect cost rates prepared in accordance with OMB Circular 2 CFR 200 Subpart E, Appendix VII to recover some statewide costs, the costs of department-wide central administrative support services, and division administrative support costs for the Vocational Rehabilitation and Employment and Training Services divisions. Section VI, Classification of Costs, provides information on costs that are included in these indirect cost rates.

The department-wide fixed indirect cost rate includes OMB Circular 2 CFR 200 Subpart E allowable costs of the Office of the Commissioner, Administrative Services Division, Alaska Vocational Technical Education Center and other administrative support costs benefiting all

COST POLICY PAGE 25

divisions, programs and funding sources of the department. Section VII, FY2020 Department-Wide Fixed Indirect Cost Rate, provides the rate proposed for FY2020.

The Vocational Rehabilitation Division's fixed indirect cost rate includes division administrative support costs that benefit all programs administered by the Vocational Rehabilitation Division. Section VIII, FY2020 Vocational Rehabilitation Division Fixed Indirect Cost Rate, provides the rate proposed for FY2020.

The Employment and Training Services Division's fixed indirect cost rate includes division administrative support costs that benefit all programs administered by the Employment and Training Services Division. Section IX, FY2020 Employment and Training Services Division Fixed Indirect Cost Rate, provides the rate proposed for FY2020.

This concludes the section of the proposal on the department's Cost Policy.

COST POLICY PAGE 26

SECTION V FINANCIAL INFORMATION

PAGE 27 FINANCIAL INFORMATION



FINANCIAL INFORMATION

Schedules in this section provide the department's actual expenditures for FY2018 and budgeted expenditures and funding for FY2020. All subsequent schedules in the proposal reconcile to the schedules presented in this section. The schedules are provided following a brief description.

FY2018 Actual Department Expenditures

Schedule V-A, Actual Department Expenditures for the Fiscal Year Ended June 30, 2018, provides the department's total operating expenditures for FY2018 as recorded in the state's accounting system, IRIS. The schedule provides expenditures by component within the respective division. Expenditures are presented in the following six main cost categories:

Personal Services - employee wages, benefits and other payroll related costs.
Travel - transportation, per diem and other costs related to travel.
Services - includes, but not limited to, professional services contracts, utilities, leases and rentals, communication, motor pool charges, freight, and minor repair and maintenance costs.
Supplies - includes office supplies, small tools and non-capitalized equipment.
Capital Outlay - includes capitalized equipment, land, structures and depreciation.
Assistance - includes grants, benefits and other non-exchange transactions paid by the department to individuals and other entities.

FY2020 Budgeted Department Expenditures

Schedule V-B, Budgeted Department Expenditures for the Fiscal Year Ending June 30, 2020, provides the department's total budgeted expenditures for FY2020 as presented in the FY2020 Management Plan Budget Scenario (16155). The schedule provides budgeted expenditures by component within the respective division. Budgeted expenditures are presented in the same six cost categories as Schedule V-A.

FY2020 Budgeted Department Funding

Schedule V-C, Budgeted Department Funding for the Fiscal Year Ending June 30, 2020, provides the department's total budgeted funding for FY2020 as presented in the FY2020 Management Plan Budget Scenario (16155). The schedule provides budgeted funding by component within the respective division. Information on the source of budgeted funding for each component is provided in Section III, Organization Overview.

FINANCIAL INFORMATION PAGE 28

Funding sources in Schedule V-C are summarized as follows: ☐ Federal Receipts (1002) - federal funding provided to the department. ☐ General Fund - includes the following general fund account codes: General Fund Match (1003) - appropriation from the general fund used to match federal program funding. General Fund Receipts (1004) - appropriation from the general fund not required as a match for federal programs. General Fund Program Receipts (1005) - receipts for services provided by programs funded by general fund appropriations. □ I/A (Inter-Agency) Receipts (1007) - receipts for services provided to other department appropriations/programs and other state agencies. ☐ Employ Training - the State Training and Employment Program (STEP) Account (1054). A diversion of a portion of employee unemployment insurance tax payments (0.1 percent of covered wages) AS 23.15.625. ☐ Workers Safety - the Workers' Safety and Compensation Administration Account (1157). A percentage of workers' compensation premiums paid to insurers or a percentage of benefits paid by self-insurers AS 23.05.067. ☐ Second Injury - the Second Injury Fund Reserve Account (1031). A percentage of indemnity benefits paid by insurers and employers AS 23.30.040. □ Other - includes the following funding sources: ■ Fishermen's Fund Reserve Account (1032) - A percentage of fishermen's license and the equivalent from commercial fisheries entry permits AS 23.35.060. Training and Building Fund (1049) - Derived through the collection of interest and penalties from past due unemployment insurance tax payments, penalties for failure to file reports and penalties for nonpayment of taxes (AS 23.20.185, AS 23.20.190 and AS 23.20.195) established under AS 23.20.130(d).

FINANCIAL INFORMATION PAGE 29

Health Trust Authority funding provided to the department.

are designated to specific projects.

Capital Improvement Project Receipts (1061) - capital improvement receipts that

Mental Health Trust Authority Authorized Receipts (1092) - Alaska Mental

- Statutory Designated Program Receipts (1108) program receipts that are designated to specific programs.
- Randolph Sheppard Small Business Fund (1117) commissions from vending machines located in Federal buildings, AS 23.15.133.
- Technical and Vocational Education Program (TVEP) Account (1151) program revenue generated through the diversion of a portion of employee unemployment insurance tax payments (0.16 percent of covered wages), AS 23.15.835.
- Building Safety Account (1172) revenue from fees for inspections of boilers, pressure vessels and lifting devices such as elevators. Also includes fees from certificates of fitness for plumbers and electricians.
- Workers' Compensation Benefits Guaranty Fund (1203) civil penalty payments made by employers under the Alaska Workers' Compensation Act, AS 23.30.080, income earned on investment of the money in the fund, money deposited in the fund by the department, and appropriations to the fund, if any.
- Vocational Rehabilitation Small Business Enterprises Revolving Fund (1237) commissions from vending machines located in State and public occupied buildings, AS 23.15.130.

This concludes the description of the schedules provided in this section. The schedules are provided on the following pages.

FINANCIAL INFORMATION PAGE 30

ACTUAL DEPARTMENT EXPENDITURES FOR THE FISCAL YEAR ENDED JUNE 30, 2018

ORGANIZATION UNIT	PERSONAL SERVICES 1000	TRAVEL 2000	SERVICES 3000	SUPPLIES 4000	CAPITAL OUTLAY 5000	ASSISTANCE 7000	TOTAL COST TOTAL
Office of the Commissioner							
Commissioner's Office	\$ 761,382	\$ 24,454	\$ 124,636	\$ 10,443	\$ 5,919		\$ 926,834
Workforce Investment Board	346,834	17,471	55,830	656			420,791
AK Labor Relations Agency	391,900	31,300	82,800	32,600			538,600
Total	1,500,116	73,225	263,266	43,699	5,919	<u> </u>	1,886,225
Administrative Services							
Management Services	2,818,846	4,340	505,624	11,906			3,340,716
Leasing			2,826,993	1,907			2,828,900
Data Processing	2,730,635	6,390	2,072,955	39,602	22,338		4,871,920
Labor Market Information	2,918,237	25,503	507,863	20,583			3,472,186
Total	8,467,718	36,233	5,913,435	73,998	22,338	<u> </u>	14,513,722
Workers' Compensation							
Workers' Compensation	4,223,999	18,246	1,163,915	85,114		21,351	5,512,625
WC Appeals Commission	253,925	-,	45,513	2,301		,	301.739
WC Benefits Guaranty Fund	89,118		157,343	,		300,216	546,677
Second Injury Fund	188,046		44,763	3,058		2,408,649	2,644,516
Fishermen's Fund	170,690	9,068	88,182	5,241		551,423	824,604
Total	4,925,778	27,314	1,499,716	95,714	-	3,281,639	9,830,161
Labor Standards and Safety							
Wage and Hour Admin.	1.643.522	6,832	615,474	10.181			2.276.009
Mechanical Inspection	2,086,063	113,132	393,545	16,268	23,185		2,632,193
Occupational Safety and Health	3,033,646	109,335	1,386,134	46,663	11,003		4,586,781
Alaska Safety Advisory Council	3,000,010	.00,000	143,813	89	11,000		143,902
Total	6,763,231	229,299	2,538,966	73,201	34,188	-	9,638,885
Employment and Training Services							
Employment & Training Svcs Admin	938,601	9,049	127,698	21,533			1,096,881
Workforce Services	8,500,519	57,656	2,675,721	108,502	119,177	3,438,068	14,899,643
Workforce Development	3,523,792	42,956	1,832,639	33,863	110,111	20,358,292	25,791,542
Unemployment Insurance	15,120,964	52,579	4,623,289	109,344		20,000,202	19,906,176
Total	28,083,876	162,240	9,259,347	273,242	119,177	23,796,360	61,694,242
1000	20,000,070	102,210	0,200,011	210,272	. 10,177	20,100,000	01,001,212

ACTUAL DEPARTMENT EXPENDITURES FOR THE FISCAL YEAR ENDED JUNE 30, 2018

ORGANIZATION UNIT	PERSONAL SERVICES 1000	TRAVEL 2000	SERVICES 3000	SUPPLIES 4000	CAPITAL OUTLAY 5000	ASSISTANCE 7000	TOTAL COST TOTAL
Vocational Rehabilitation Vocational Rehabilitation Admin Client Services Disability Determination Special Projects Total	880,411 8,417,321 2,298,545 7,689 11,603,966	5,322 59,754 14,051 1,041 80,168	125,065 1,942,830 745,833 119 2,813,847	3,626 132,483 18,713	5,761	4,615,073 1,413,524 1,045,456 7,074,053	1,020,185 15,167,461 4,490,666 1,054,305 21,732,617
AK Vocational Technical Center AK Vocational Technical Center AVTEC Facilities Maintenance Total Total Operating Appropriations	6,863,703 874,764 7,738,467 69,083,152	64,884 64,884 673,363	3,124,341 1,139,273 4,263,614 26,552,191	1,056,327 87,607 1,143,934 1,858,610	59,258 59,258 246,641	909,729 909,729 35,061,781	12,078,242 2,101,644 14,179,886 133,475,738
Capital Appropriations AVT Def Maint, Rnwl, Repair & Equip B14A AVT Hvy Equip Shop Ph 1 B14B AVT Def Maint Rnwl, Repair & Equip B15A AVT Hvy Equip Shop Ph 2 B15B AVT Def Maint, Rnwl, Repair & Equip B17E AVT Def Maint, Rnwl, Reoair & Equip B17F Total	-	<u>.</u>	96,801 1,839 12,093 50,223 160,956	2,147 1,782 69,479 (1,782)		-	2,147 1,782 166,280 57 12,093 50,223 232,582
Capital RSAs AVT SW Deferred Maintenance CIP IA Total Grand Total	\$ 69,083,152	\$ 673,363	327,331 327,331 \$ 27,040,478	5,210 5,210 \$ 1,935,446	\$ 246,641	\$ 35,061,781	332,541 332,541 \$ 134,040,861

BUDGETED DEPARTMENT EXPENDITURES FOR THE FISCAL YEAR ENDING JUNE 30, 2020

ORGANIZATION UNIT	PERSONAL SERVICES 1000	TRAVEL 2000	SERVICES 3000	SUPPLIES 4000	CAPITAL OUTLAY 5000	ASSISTANCE 7000	TOTAL COST TOTAL
Office of the Commissioner Commissioner's Office	\$ 881,000	\$ 44,100	\$ 109,600	\$ 15,000	\$ 10,000		\$ 1,059,700
Workforce Investment Board	464,800	53,900	30,400	26,400	,		575,500
AK Labor Relations Agency	369,200	27,800	113,200	27,000			537,200
Total	1,715,000	125,800	253,200	68,400	10,000		2,172,400
Administrative Services							
Management Services	2,890,200	12,800	1,046,200	28,100			3,977,300
Leasing		·	2,547,500				2,547,500
Data Processing	2,495,000	6,800	2,984,000	127,100	25,000		5,637,900
Labor Market Information	3,225,600	39,200	1,215,400	25,000	-		4,505,200
Total	8,610,800	58,800	7,793,100	180,200	25,000		16,667,900
Workers' Compensation							
Workers' Compensation	4,427,400	38,200	1,195,000	85,100	6,000	12,000	5,763,700
WC Appeals Commission	280,400	1,500	138,000	5,000			424,900
WC Benefits Guaranty Fund	91,500		252,300	2,000		432,700	778,500
Second Injury Fund	194,000		84,600	4,300		2,568,300	2,851,200
Fishermen's Fund	247,500	11,000	223,700	9,700		916,100	1,408,000
Total	5,240,800	50,700	1,893,600	106,100	6,000	3,929,100	11,226,300
Labor Standards and Safety							
Wage and Hour Admin.	1,986,300	4,800	449,400	12,000			2,452,500
Mechanical Inspection	2,414,000	115,000	412,200	20,000			2,961,200
Occupational Safety and Health	3,863,400	127,800	1,557,900	55,000			5,604,100
Alaska Safety Advisory Council	22,800	5,000	97,200	60,000			185,000
Total	8,286,500	252,600	2,516,700	147,000	-		11,202,800

BUDGETED DEPARTMENT EXPENDITURES FOR THE FISCAL YEAR ENDING JUNE 30, 2020

ORGANIZATION UNIT	PERSONAL SERVICES 1000	TRAVEL 2000	SERVICES 3000	SUPPLIES 4000	CAPITAL OUTLAY 5000	ASSISTANCE 7000	TOTAL COST TOTAL
Employment and Training Services							
Employment Training Svcs Admin	1,160,500	16,500	202,600	21,600			1,401,200
Workforce Services	8,806,800	61,100	3,729,900	106,200	120,500	4,645,900	17,470,400
Workforce Development	2,195,300	8,700	3,801,000	51,800		21,522,200	27,579,000
Unemployment Insurance	17,030,200	34,600	5,324,600	252,300	7,500	1,000,000	23,649,200
Total	29,192,800	120,900	13,058,100	431,900	128,000	27,168,100	70,099,800
Vocational Rehabilitation							
Vocational Rehab. Admin.	901,000	16,600	264,800	60,000	10,000		1,252,400
Client Services	9,135,600	107,800	2,094,800	215,100	-	5,454,400	17,007,700
Disability Determination	2,979,800	5,000	1,088,500	42,500		1,764,500	5,880,300
Special Projects	15,600	4,200	3,200			1,219,600	1,242,600
Total	13,032,000	133,600	3,451,300	317,600	10,000	8,438,500	25,383,000
AK Vocational Technical Center							
AK Vocational Technical Center	7,069,300	45,200	3,426,400	1,135,500	87,900	1,149,200	12,913,500
AVTEC Facilities Maintenance	401,600		1,468,500	52,900			1,923,000
Total	7,470,900	45,200	4,894,900	1,188,400	87,900	1,149,200	14,836,500
Grand Total	\$ 73,548,800	\$ 787,600	\$ 33,860,900	\$ 2,439,600	\$ 266,900	\$ 40,684,900	\$ 151,588,700

BUDGETED DEPARTMENT FUNDING FOR THE FISCAL YEAR ENDING JUNE 30, 2020

ORGANIZATION UNIT	FEDERAL RECEIPTS	GENERAL FUND	I/A RECEIPTS	EMPLOY TRAINING	WORKERS SAFETY	SECOND INJURY	OTHER	TOTAL
Office of the Commissioner		6 540 500	ф. Б40.000					¢ 4.050.700
Commissioner's Office Workforce Investment Board		\$ 543,500	\$ 516,200					\$ 1,059,700
AK Labor Relations Agency		537,200	575,500					575,500 537,200
Total		1,080,700	1,091,700					2,172,400
iotai	<u> </u>	1,000,700	1,091,700			<u>-</u>	<u> </u>	2,172,400
Administrative Services								
Management Services	2,473,600	423,400	1,080,300					3,977,300
Leasing		2,547,500						2,547,500
Data Processing	3,566,000	167,900	1,904,000					5,637,900
Labor Market Information	1,376,800	1,424,700	1,484,600		124,100		95,000	4,505,200
Total	7,416,400	4,563,500	4,468,900	<u>-</u>	124,100		95,000	16,667,900
Workers' Compensation								
Workers' Compensation					5,763,700			5,763,700
WC Appeals Commission					424,900			424,900
WC Benefits Guaranty Fund							778,500	778,500
Second Injury Fund						2,851,200		2,851,200
Fishermen's Fund					2 422 222	0.074.000	1,408,000	1,408,000
Total	-		<u> </u>		6,188,600	2,851,200	2,186,500	11,226,300
Labor Standards and Safety								
Wage and Hour Admin.		1,825,900	626,600					2,452,500
Mechanical Inspection		132,300	708,400				2,120,500	2,961,200
Occupational Safety and Health	2,045,900	308,900	289,800		2,959,500		, .,	5,604,100
Alaska Safety Advisory Council	,,,,,,,,,,,,,,,,,,,,,,,,,,,,,,,,,,,,,,,				,,,,,,,,,		185,000	185,000
Total	2,045,900	2,267,100	1,624,800	-	2,959,500	-	2,305,500	11,202,800
			,					

BUDGETED DEPARTMENT FUNDING FOR THE FISCAL YEAR ENDING JUNE 30, 2020

ORGANIZATION UNIT	FEDERAL RECEIPTS	GENERAL FUND	I/A RECEIPTS	EMPLOY TRAINING	WORKERS SAFETY	SECOND INJURY	OTHER	TOTAL
Employment and Training Services								
Employment Training Svcs Admin	1,197,900		203,300					1,401,200
Workforce Services	12,264,800		4,415,900				789,700	17,470,400
Workforce Development	11,365,800	3,825,000		8,048,700			4,339,500	27,579,000
Unemployment Insurance	22,433,600	8,100	338,900	424,300			444,300	23,649,200
Total	47,262,100	3,833,100	4,958,100	8,473,000			5,573,500	70,099,800
Vocational Rehabilitation Vocational Rehab. Admin.	977,700		274,700					1,252,400
Client Services	12,132,300	4 552 000	274,700				222 400	, ,
	, ,	4,553,000	200.400				322,400	17,007,700
Disability Determination	5,591,200	167,000	289,100					5,880,300
Special Projects Total	955,900	167,000	119,700				222.400	1,242,600
lotai	19,657,100	4,720,000	683,500	<u> </u>		<u> </u>	322,400	25,383,000
AK Vocational Technical Center								
AK Vocational Technical Center	815,300	8,034,300	1,040,700				3,023,200	12,913,500
AVTEC Facilities Maintenance			1,823,200				99,800	1,923,000
Total	815,300	8,034,300	2,863,900				3,123,000	14,836,500
Grand Total	\$ 77,196,800	\$ 24,498,700	\$ 15,690,900	\$ 8,473,000	\$ 9,272,200	\$ 2,851,200	\$ 13,605,900	\$ 151,588,700



SECTION VI CLASSIFICATION OF COSTS



CLASSIFICATION OF COSTS

For the development of indirect cost rates, the department classifies costs as either direct costs, department-wide indirect costs, or division indirect costs. Direct costs are costs that can be specifically or readily identified with a specific cost objective or program. Department-wide indirect costs are costs necessary for the effective, efficient operation of all department programs that cannot be readily identified to a specific cost objective or program without effort disproportionate to results achieved. Division indirect costs are administrative and support costs of a division that benefit all programs administered by the division that cannot be readily identified to a specific cost objective or program without effort disproportionate to results achieved.

This section includes schedules that support the classification of all department costs. All schedules reconcile to the schedules provided in Section V, Financial Information. A brief description of each schedule is provided in the following text.

Schedule VI-A: Classification of FY2018 Total Actual Costs

Schedule VI-A provides the classification of the department's total actual costs for FY2018. The schedule reconciles to Schedule V-A, Actual Department Expenditures for the Fiscal Year Ended June 30, 2018, in Section V of the proposal. The schedule also identifies additional non-department financial statement costs that have been incurred on behalf of department programs. Schedule information is utilized in the determination of the FY2018 carry-forward adjustments, which are included in the development of FY2020 fixed indirect cost rates. The schedule is formatted as follows:

	Organization Unit - brief title of divisions and components comprising each division;
	Support Schedule - provides a reference to the support schedule that will provide detail information on costs that have been classified as department-wide or division indirect costs;
	Total Costs - total costs of the department that reconciles to Schedule V-A in Section V of the proposal;
	Direct Costs - costs specifically or readily identifiable with a specific program;
	Department-Wide Indirect Costs - indirect costs benefiting all programs of the department;
	Division Indirect Costs - indirect costs benefiting all programs of a division;
П	Total Indirect Costs - total costs classified as indirect costs

Support Schedules for Schedule VI-A and VI-B

The support schedules provide detail information for each component that has FY2018	actual	costs
that have been classified as indirect. These schedules are formatted as follows:		

	Description - brief description of cost category;
	Total Costs - total component costs that reconciles to Schedule V-A and VI-A;
	Direct Costs - costs that benefit a specific program, do not benefit all programs and/or are unallowable as indirect costs under OMB Circular 2 CFR 200 Subpart E;
	Indirect Costs - costs that have been classified as either department-wide or division indirect costs.
Schedule	VI A-1: Commissioner's Office
overall co Commissi direction a Commissi	missioner, Deputy Commissioners and their support staff are responsible for ensuring the ordination and accomplishment of the department mission and responsibilities. The oner and Deputy Commissioners, in cooperation with division directors, provide policy and management oversight of all department activities. Strong direction from the oner's Office is critical to the success of the services provided by the department. For are Commissioner's Office responsibilities:
	Provide planning and management oversight of all activities and services of the Commissioner's Office;
	Research state and federal program statutes, policies and procedures;
	Provide assistance to division and program management in the development and revision of department program regulations;
	Provide clerical support for the Commissioner's Office, and provide other general department support activities benefiting all programs of the department;
	Provide guidance and policy recommendations, provide public need assessments, and serve as liaison with both state and federal government entities;
	Monitor, research and report all aspects of issues related to the management of the department;
	Assist in the development of policy and coordination of program activities to ensure state and federal program objectives are accomplished;

☐ Provide communications support to enhance Alaskan awareness of department programs through development and implementation of a comprehensive communications strategy.

Schedule VI A-2: Management Services

The Management Services component of the Administrative Services Division is responsible for the provision of efficient and effective administrative services in support of all department programs. The component provides budget planning, development, monitoring and reporting; federal and state accounting and reporting; human resources consultation and recruitment support; and procurement, mail and office space management for department programs. All costs of the component have been classified as indirect costs, except for OMB unallowable costs. In FY2018, the component was organized into the following sections:

- Director's Office This section is responsible for assisting in the development of department administrative policies and procedures; resolution of any state or federal audit findings; budget planning, preparation, monitoring and reporting; and management oversight of all activities and services of the Administrative Services Division. Services provided benefit all department programs.
- ☐ Human Resources Section This section assists the department in recruiting, managing and developing a high quality workforce. Services include monitoring and ensuring department compliance with all state and federal employment laws, policies and procedures, and collective bargaining agreements. Services provided benefit all department programs.
- ☐ Procurement and Office Services Section This section is responsible for records management, mailroom, procurement, property management and other general administrative services. Services provided benefit all department programs.
- ☐ Fiscal Services Section This section is responsible for the proper processing and recording of all department expenditure and revenue transactions; preparing financial reports for internal and external distribution; assuring department compliance with all state and federal accounting and financial reporting policies and procedures; and fiscal contract monitoring. Services provided benefit all department programs.

Schedule VI A-3: Labor Market Information

Within the Labor Market Information component of the Administrative Services Division is the Publications Office. The Publications Office provides writing, editing and production services for information in support of all department programs. In addition to writing, editing and production services, the Publications Office also arranges for distribution of products and maintains mailing lists representing a wide spectrum of the public. Information supported by the Publications Office includes employment/unemployment issues, career planning, housing, economy, demographics, industry, health and safety concerns of the work force and the effects of

changing statutes and regulations. The costs of the Publications Office are included in the department-wide indirect cost pool.

Schedule VI A-4: Alaska Vocational Technical Center (AVTEC)

AVTEC is a public post-secondary training institute that provides vocational technical education programs for Alaskans from across the state. AVTEC has administrative support staff that provide some of the same services that the Management Services component staff provide for the other divisions and sections in the department. These services include procurement, accounting, purchasing, and travel processing for multiple AVTEC programs. As a result, AVTEC does not require the same level of administrative support from the Management Services component. In order to be equitable and treat like costs in a like manner across the department, the AVTEC staff that perform these accounting and procurement activities are included in the department-wide indirect cost pool, along with some support costs for those positions.

Schedule VI A-5: Vocational Rehabilitation Administration

The Vocational Rehabilitation Administration component provides administrative oversight and centralized administrative services for all components and programs of the Vocational Rehabilitation Division (DVR). Services provided are particular to DVR and include: processing payments for multiple clients and grantees; preparation of federal and state budgets; reporting on federal grants; procurement services for clients and field offices; development of the federally required strategic plan of action; and research and analysis providing statistical support on the number of clients applying and served.

All costs of the component have been classified as division indirect costs, except for OMB unallowable costs.

Schedule VI A-6: Employment and Training Services Administration

The Employment and Training Services Administration component provides administrative oversight and centralized administrative services for all components and programs of the Employment and Training Services Division (DETS). Services provided are particular to DETS and include: processing payments for multiple clients and grantees; preparation of federal and state budgets; reporting on federal grants; procurement services for clients and field offices; development of the federally required strategic plan of action; and research and analysis providing statistical support on the number of clients applying and served.

All costs of the component have been classified as division indirect costs, except for OMB unallowable costs.

Schedule VI-B: Classification of FY2018 Actual Personal Services Costs

Schedule VI-B provides the classification of the department's actual personal services costs for FY2018. The schedule reconciles to Schedule V-A, Actual Department Expenditures for the Fiscal

Year Ended June 30, 2018, in Section V of the proposal. Schedule information is utilized in the determination of the FY2018 carry-forward adjustments, which are included in the development of FY2020 fixed rates. The schedule is formatted as follows: Organization Unit - brief title of divisions and components comprising each division; ☐ Support Schedule - provides a reference to the support schedule that will provide detail information on costs that have been classified as department-wide or division indirect costs (same schedules supporting Schedule VI-A); ☐ Total Personal Services - total personal services costs of the department that reconcile to Schedule V-A in Section V of the proposal; ☐ Direct Personal Services - personal services costs of positions specifically or readily identifiable with a specific program; ☐ Department-Wide Indirect Personal Services Costs - personal services costs of positions providing services benefiting all programs of the department; ☐ Division Indirect Personal Services Costs - personal services costs of positions benefiting all programs of a division; ☐ Total Indirect Personal Services Costs - total personal services costs of positions providing services classified as indirect costs. Schedule VI-C: Classification of FY2020 Total Budgeted Costs Schedule VI-C provides the classification of the department's total budgeted costs for FY2020. The schedule reconciles to Schedule V-B, Budgeted Department Expenditures for the Fiscal Year Ending June 30, 2020, in Section V of the proposal. The schedule also identifies additional nondepartment financial statement costs incurred on behalf of department programs. The schedule is formatted as follows: • Organization Unit - brief title of divisions and components comprising each division; ☐ Support Schedule - provides a reference to the support schedule that provides detail information on budgeted costs that have been classified as department-wide or division indirect costs; ☐ Total Costs - total budgeted costs of the department that reconciles to schedule V-B in Section V of the proposal;

CLASSIFICATION OF COSTS PAGE 42

☐ Adjusted/Excluded Costs - budgeted costs included in the department's budget

scenario that are not expected to occur;

	Direct Costs - budgeted costs specifically or readily identifiable with a specific program;
	Department-Wide Indirect Costs - indirect costs benefiting all programs of the department;
	Division Indirect Costs - indirect costs benefiting all programs of a division;
	Total Indirect Costs - total budgeted costs classified as indirect costs.
Support S	chedules for Schedule VI-C
	nedules provide detail information for each component and cost that has been classified These schedules are formatted as follows:
	Description - brief description of positions and costs;
	PCN - position control number;
	Per Budget - total costs originally included in the FY2020 Management Plan Budget Scenario (16155);
	Adjusted/Excluded Costs - costs added to or excluded from the department's budget as submitted by the Governor to the Legislature;
	Total Costs - total costs that are expected to occur;
	Direct Costs - costs that are specifically or readily identifiable with a specific program, and costs above the federal salary cap for Executive Level II under TEGL 05-06 are included in this column;
	Indirect Costs - costs that have been classified as either department-wide or division indirect costs.

Schedule VI C-1: Commissioner's Office

The Commissioner, Deputy Commissioners and their support staff are responsible for ensuring the overall coordination and accomplishment of the department mission and responsibilities. The Commissioner and Deputy Commissioners, in cooperation with division directors, provide policy direction and management oversight of all department activities. Strong direction from the Commissioner's Office is critical to the success of the services provided by the department.

In addition to the Commissioner (PCN 07-1001), Deputy Commissioners (PCN 07-1002 and 07-1003) and Assistant Commissioner (PCN 07-1037), the following support position is included in the Commissioner's Office:

☐ Executive Secretary II (PCN 07-1015) - Provides clerical support for the Commissioner's Office and provides other general department support activities benefiting all programs of the department.

Schedule VI C-2: Management Services

The Management Services component provides for efficient and effective administrative services in support of the department's programs. The component provides budget planning, development, monitoring and reporting; federal and state accounting and reporting; human resources consultation and recruitment support; and procurement, mail and office space management for department programs.

In FY2017, Shared Services of Alaska (SSOA), was created a new division under the Alaska Department of Administration (DOA) to provide back-office support of common administrative transactions to allow agencies to focus on core mission responsibilities. The first function moved to SSOA was travel reimbursements, and as a result three positions from the Management Services component were transferred to SSOA in FY2018. The second function moved to SSOA was general accounts payable, and as a result two positions (PCNs 08-0475 and 21-2034) from the Management Services component transferred to SSOA in FY2019. Funding for all five of these positions are charged to Management Services from SSOA via Reimbursable Service Agreement (RSA).

Per Administrative Order number 302 and effective January 3, 2019, to ensure cohesive and effective implementation of statewide policy and fiscal directives, the director position of the Administrative Services Division was transferred to the Office of Management and Budget (OMB) in the Office of Governor. The purpose of this order was to streamline and increase accountability of budget and policy administration within the Executive Branch of State government by centralizing all significant administrative services oversight. This position continues to provide supervision of the Administrative Services Division, and funding for the position is charged to Management Services from OMB via RSA.

The remaining positions in the Management Services component are organized into the following sections:

- ☐ Director's Office This section is responsible for assisting in the development of department administrative policies and procedures; resolution of any state or federal audit findings; budget planning, preparation, monitoring, and reporting; payroll and human resources activities; and management oversight of all activities and services of the Administrative Services Division. Services provided benefit all department programs. The section consists of the following positions:
 - Division Operations Manager (PCN 07-1201)
 - Budget Analyst III (PCN 07-1205)
 - Budget Analyst II (PCN 07-6034)

- ☐ Human Resources Section This section assists the department in recruiting, managing and developing a high quality workforce. Services include monitoring and ensuring department compliance with all state and federal employment laws, policies and procedures, and collective bargaining agreements. Services provided benefit all department programs:
 - Human Resources Consultant IV (PCN 02-8073)
 - Human Resources Consultant I (PCN 07-1509)
 - Human Resources Technician II (PCN 25-0047)
- ☐ Procurement and Office Services Section This section is responsible for records management, mailroom, procurement, property management and other general administrative services. Services provided benefit all department programs. The section consists of the following positions:
 - Supply Technician I (PCN 07-1106)
 - Procurement Specialist IV (PCN 07-1107)
 - Supply Technician I (PCN 07-1108)
 - Administrative Assistant I (PCN 07-1204)
 - Procurement Specialist II (PCN 07-1226)
 - Mail Services Courier (PCN 07-1404)
 - Procurement Specialist III (PCN 07-1405)
- ☐ Fiscal Services Section This section is responsible for the proper payment and recording of all department expenditure and revenue transactions; preparing financial reports for internal and external distribution; assuring department compliance with all state and federal accounting and financial reporting policies and procedures; and fiscal contract monitoring. Services provided benefit all department programs. The section consists of the following positions:
 - Administrative Officer I (PCN 07-1007)
 - Administrative Assistant II (PCN 07-1203)
 - Accounting Technician III (PCN 07-1209)
 - Accounting Technician III (PCN 07-1213)

- Accounting Technician III (PCN 07-1216)
- Accountant III (PCN 07-1218)
- Accountant IV (PCN 07-1222)
- Accounting Technician I (PCN 07-1224)
- Accountant III (PCN 07-1225)
- Administrative Officer II (PCN 07-1515)
- Accountant II (PCN 07-1710)
- Accountant IV (PCN 07-4517)
- Accountant II (PCN 21-2007)
- Accountant V (PCN 21-2046)

Schedule VI C-3: Labor Market Information

Within the Labor Market Information component of the Administrative Services Division is the Publications Office. The Publications Office provides writing, editing and production services for information in support of all department programs. In addition to writing, editing and production services, the Publications Office also arranges for distribution of products and maintains mailing lists representing a wide spectrum of the public. Information supported by the Publications Office includes employment/unemployment issues, career planning, housing, economy, demographics, industry, health and safety concerns of the work force and the effects of changing statutes and regulations. The Publications Office consists of the following positions:

- Publications Specialist III (PCN 07-1731)
- Economist IV (PCN 07-5258)
- Publications Specialist II (PCN 07-5382)

Schedule VI C-4: Alaska Vocational Technical Center (AVTEC)

AVTEC is a public post-secondary training institute that provides vocational technical education programs for Alaskans from across the state. AVTEC has administrative support staff that provide some of the same services that the Management Services component staff provide for the other divisions and sections in the department. These services include procurement, accounting and purchasing for multiple AVTEC programs. As a result, AVTEC does not require the same level of administrative support from the Management Services component. In order to be equitable and treat like costs in a like manner across the department, the AVTEC staff that perform these

accounting and procurement activities, listed below, are included in the department-wide indirect cost pool, along with some support costs for those positions.

- Accounting Technician III (PCN 05-8396)
- Procurement Specialist I (PCN 05-8397)

Schedule VI C-5: Vocational Rehabilitation Administration

The Vocational Rehabilitation Administration component provides administrative oversight and centralized administrative services for all components and programs of the Vocational Rehabilitation Division (DVR). Services provided are particular to DVR and include: processing payments for multiple clients and grantees; preparation of federal and state budgets; reporting on federal grants; procurement services for clients and field offices; development of the federally required strategic plan of action; and research and analysis providing statistical support on the number of clients applying and served.

All costs of the component have been classified as division indirect costs, except for OMB unallowable costs. The component includes the following positions:

- Division Director (PCN 05-2001)
- Accountant III (PCN 05-2003)
- Administrative Operations Manager I (PCN 05-2023)
- Accounting Technician II (PCN 05-2042)
- Administrative Officer I (PCN 05-2044)
- Project Assistant (PCN 05-2046)
- Accounting Technician I (PCN 05-7007)

Schedule VI C-6: Employment and Training Services Administration

The Employment and Training Services Administration component provides administrative oversight and centralized administrative services for all components and programs of the Employment and Training Services Division (DETS). Services provided are particular to DETS and include: processing payments for multiple clients and grantees; preparation of federal and state budgets; reporting on federal grants; procurement services for clients and field offices; development of the federally required strategic plan of action; and research and analysis providing statistical support on the number of clients applying and served.

All costs of the component have been classified as division indirect costs, except for OMB unallowable costs. The component includes the following positions:

- Division Director (PCN 01-332X)
- Administrative Assistant II (PCN 07-5044)
- Administrative Operations Manager II (PCN 07-5172)
- Accounting Technician II (PCN 07-5311)
- Accountant IV (PCN 07-5481)
- Accounting Technician III (PCN 07-5750)
- Accountant III (PCN 07-5847)
- Accountant III (PCN 07-5958)
- Administrative Officer II (PCN 21-2018)

Schedule VI-D: Classification of FY2020 Budgeted Personal Services Costs

Schedule VI-D provides the classification of the department's budgeted personal services costs for the fiscal year ending June 30, 2020. The schedule reconciles to Schedule V-B, Budgeted Department Expenditures for the Fiscal Year Ending June 30, 2020, in Section V of the proposal. Schedule information is utilized in the determination of the FY2020 indirect cost rate base. The schedule is formatted as follows:

Organization Unit - brief title of divisions and components comprising each division;
Support Schedule - provides a reference to the support schedule that provides detail information on budgeted costs that have been classified as department-wide or division indirect costs (same schedules supporting Schedule VI-C);
Total Personal Services - total budgeted personal services costs of the department that reconciles to Schedule V-B in Section V of the proposal;
Excluded Personal - personal services costs included in the department's budget that are not expected to occur;
Direct Personal Services - personal services costs of positions specifically or readily identifiable with a specific program;
Department-Wide Indirect Personal Services Costs - personal services costs of positions providing services benefiting all programs of the department;
Division Indirect Personal Services Costs - personal services costs of positions benefiting all programs of a division;

Total Indirect Personal Services Costs - total personal services costs of positions
providing services classified as indirect costs.

This concludes the description of the schedules provided in this section. The schedules are provided on the following pages.

CLASSIFICATION OF FY2018 TOTAL ACTUAL COSTS

ORGANIZATION UNIT	SCHEDULE	i e		INDIRECT COSTS				
		COSTS	COSTS	DEPT-WIDE	DIVISION	TOTAL		
Office of the Commissioner								
Commissioner's Office	VI A-1	\$ 926,834	\$ 481,759	\$ 445,075		\$ 445,075		
Workforce Investment Board		420,791	\$ 420,791	,		· -		
AK Labor Relations Agency		538,600	\$ 538,600			-		
Total		1,886,225	1,441,150	445,075	-	445,075		
Administrative Services								
Management Services	VI A-2	3,340,716	345,301	2,995,415		\$ 2,995,415		
Leasing		2,828,900	2,828,900			\$ -		
Data Processing		4,871,920	4,871,920			\$ -		
Labor Market Information	VI A-3	3,472,186	3,232,214	239,972		\$ 239,972		
Total		14,513,722	11,278,335	3,235,387		3,235,387		
Vorkers' Compensation								
Workers' Compensation		5,512,625	5,512,625			-		
WC Appeals Commission		301,739	301,739			-		
WC Benefits Guaranty Fund		546,677	546,677			-		
Second Injury Fund		2,644,516	2,644,516			-		
Fishermen's Fund		824,604	824,604			-		
Total		9,830,161	9,830,161					
abor Standards and Safety								
Wage and Hour Admin.		2,276,009	2,276,009			-		
Mechanical Inspection		2,632,193	2,632,193			-		
Occupational Safety and Health		4,586,781	4,586,781			-		
Alaska Safety Advisory Council		143,902	143,902			-		
Total		9,638,885	9,638,885	-	-	-		

CLASSIFICATION OF FY2018 TOTAL ACTUAL COSTS

	SUPPORT	TOTAL	DIRECT		INDIRECT COSTS	
ORGANIZATION UNIT	SCHEDULE	COSTS	COSTS	DEPT-WIDE	DIVISION	TOTAL
Employment and Training Services						
Employment & Training Svcs Admin	VI A-6	1,096,881	-		1,096,881	1,096,881
Workforce Services		14,899,643	14,899,643		, ,	-
Workforce Development		25,791,542	25,791,542			-
Unemployment Insurance		19,906,176	19,906,176			-
Total		61,694,242	60,597,361		1,096,881	1,096,881
Vocational Rehabilitation						
Vocational Rehabiltation Admin	VI A-5	1,020,185	5,761		1,014,424	1,014,424
Client Services		15,167,461	15,167,461			-
Disability Determination		4,490,666	4,490,666			-
Special Projects		1,054,305	1,054,305			-
Total		21,732,617	20,718,193		1,014,424	1,014,424
AK Vocational Technical Center						
AK Vocational Technical Center	VI A-4	12,078,242	11,909,197	169,045		169,045
AVTEC Facilities Maintenance		2,101,644	2,101,644	,-		-
Total		14,179,886	14,010,841	169,045		169,045
Total Operating Appropriations		133,475,738	133,475,738			
Capital Appropriations						
AVT Def Maint, Rnwl, Repair & Equip B14A		2,147	2,147			_
AVT Hvy Equip Shop Ph 1 B14B		1,782	1,782			_
AVT Trivy Equip Shop Fir F B14B AVT Def Maint Rnwl, Repair & Equip B15A		166,280	166,280			<u>-</u>
AVT Hvy Equip Shop Ph 2 B15B		57	57			_
AVT Def Maint, Rnwl, Repair & Equip B17E		12,093	12,093			_
AVT Def Maint, Rnwl, Reoair & Equip B17F		50,223	50,223			_
Total		232,582	232,582			-

CLASSIFICATION OF FY2018 TOTAL ACTUAL COSTS

	SUPPORT	TOTAL	DIRECT	INDIRECT COSTS		
ORGANIZATION UNIT	SCHEDULE	COSTS	COSTS	DEPT-WIDE	DIVISION	TOTAL
Capital RSAs						
AVT SW Deferred Maintenance CIP IA		332,541	332,541			_
Total		332,541	332,541			
		· · ·				
Total Actual		134,040,861	128,080,049	3,849,507	2,111,305	5,960,812
Additional Costs						
FY2018 State Paid Leases	Appendix C	566,148	186,253	379,895		379,895
FY2018 Legislative Audit Costs	Appendix D	33,296		33,296		33,296
FY2018 Administrative Systems (IRIS/ALDER) Unbilled	Appendix E	54,802		54,802		54,802
FY2017 Statewide Costs (FY2018 Unavailable)	Appendix F	139,409		139,409		139,409
Total Additional Costs		793,655	186,253	607,402		607,402
Grand Total		\$ 134,834,516	\$ 128,266,303	\$ 4,456,909	\$ 2,111,305	\$ 6,568,214

COMMISSIONER'S OFFICE ACTUAL DEPARTMENT EXPENDITURES FOR THE FISCAL YEAR ENDED JUNE 30, 2018

DESCRIPTION		TOTAL COSTS		DIRECT		IDIRECT COSTS		
Personal Services	\$	761,382	\$	337,661	\$	423,721		
Travel	24,454		24,454			24,454		-
Services Unallowable Vehicles Penalties and Fines Penalty Interest								
Other		124,636		109,366		15,270		
Total Services		124,636		109,366		15,270		
Supplies		10,443		4,359		6,084		
Capital Outlay								
Equipment Less Than \$5,000 Equipment \$5,000 and Greater		5,919		5,919				
Total Capital Outlay		5,919		5,919		-		
Assistance		-		-		-		
Total Costs	\$	926,834	\$	481,759	\$	445,075		

MANAGEMENT SERVICES ACTUAL DEPARTMENT EXPENDITURES FOR THE FISCAL YEAR ENDED JUNE 30, 2018

DESCRIPTION	TOTAL COSTS	DIRECT COSTS	DEPT-WIDE INDIRECT COSTS		
Personal Services	\$ 2,818,846	\$ 233,741	2,585,105		
Travel	4,340	933	3,407		
Services Unallowable Vehicles Penalties and Fines Penalty Interest					
Other	505,624	109,265	396,359		
Total Services	505,624	109,265	396,359		
Supplies	11,906	1,362	10,544		
Capital Outlay Equipment Less Than \$5,000 Equipment \$5,000 and Greater Total Capital Outlay	-	·	-		
Assistance	-		-		
Total Costs	\$ 3,340,716	\$ 345,301	\$ 2,995,415		

LABOR MARKET INFORMATION ACTUAL DEPARTMENT EXPENDITURES FOR THE FISCAL YEAR ENDED JUNE 30, 2018

DESCRIPTION		TOTAL COSTS		DIRECT COSTS	DEPT-WIDE INDIRECT COSTS			
Personal Services	\$	2,918,237	\$ 2,678,960		\$	239,277		
Travel	25,503		25,503			25,503	\$	-
Services Unallowable Vehicles Penalties and Fines Penalty Interest								
Other	507,863		507,263			600		
Total Services	_	507,863		507,263	_	600		
Capital Outlay Equipment Less Than \$5,000 Equipment \$5,000 and Greater Total Capital Outlay	_	20,583		20,488		95		
Assistance				-		-		
Total Costs	\$	3,472,186	\$	3,232,214	\$	239,972		

ALASKA VOCATIONAL TECHNICAL CENTER ACTUAL DEPARTMENT EXPENDITURES FOR THE FISCAL YEAR ENDED JUNE 30, 2018

DESCRIPTION	TOTAL COSTS	DIRECT COSTS	DEPT-WIDE INDIRECT COSTS
Personal Services	\$ 6,863,703	\$ 6,694,658	\$ 169,045
Travel	64,884	64,884 64,884	
Services Unallowable Vehicle Penalties and Fines Penalty Interest			
Other	3,124,341	3,124,341	
Total Services	3,124,341	3,124,341	-
Supplies	1,056,327	1,056,327	-
Capital Outlay Equipment Less Than \$5,000			
Equipment \$5,000 and Greater	59,258	59,258	
Total Capital Outlay	59,258	59,258	-
Assistance	909,729	909,729	-
Total Costs	\$ 12,078,242	\$ 11,909,197	\$ 169,045

VOCATIONAL REHABILITATION ADMINISTRATION ACTUAL DEPARTMENT EXPENDITURES FOR THE FISCAL YEAR ENDED JUNE 30, 2018

DESCRIPTION	TOTAL COSTS		DIRECT COSTS		IN	DIVISION NDIRECT COSTS				
Personal Services	\$ 880,411		\$ -		\$	880,411				
Travel	5,322		5,322		5,322			<u>-</u>		5,322
Services Unallowable Vehicle Penalties and Fines Penalty Interest										
Other		125,065		-		125,065				
Total Services		125,065				125,065				
Supplies		3,626		-		3,626				
Capital Outlay										
Equipment Less Than \$5,000 Equipment \$5,000 and Greater		5,761		5,761						
Total Capital Outlay		5,761		5,761		-				
Assistance		-		-		-				
Total Costs	\$	1,020,185	\$	5,761	\$	1,014,424				

EMPLOYMENT AND TRAINING SERVICES ADMINISTRATION ACTUAL DEPARTMENT EXPENDITURES FOR THE FISCAL YEAR ENDED JUNE 30, 2018

DESCRIPTION	TOTAL COSTS	DIRECT COSTS	DIVISION INDIRECT COSTS
Personal Services	\$ 938,601	\$ -	\$ 938,601
Travel	9,049		9,049
Services Unallowable Vehicle Penalties and Fines Penalty Interest			
Other Total Services	127,698 127,698	-	127,698 127,698
Supplies	21,533		21,533
Capital Outlay Equipment Less Than \$5,000 Equipment \$5,000 and Greater Total Capital Outlay			-
Assistance			-
Total Costs	\$ 1,096,881	\$ -	\$ 1,096,881

CLASSIFICATION OF FY2018 ACTUAL PERSONAL SERVICES COSTS

ORGANIZATION UNIT	SUPPORT SCHEDULE	TOTAL PERSONAL SERVICES	DIRECT PERSONAL SERVICES	INDIRE DEPT-WIDE	INDIRECT PERSONAL SERVICES DEPT-WIDE DIVISION	
Office of the Commissioner Commissioner's Office Workforce Investment Board AK Labor Relations Agency Total	VI A-1	\$ 761,382 346,834 391,900 1,500,116	\$ 337,661 346,834 391,900 1,076,395	\$ 423,721 423,721	\$ - -	\$ 423,721 - - 423,721
Administrative Services Management Services Leasing Data Processing Labor Market Information Total	VI A-2 VI A-3	2,818,846 - 2,730,635 2,918,237 8,467,718	233,741 2,730,635 2,678,960 5,643,336	2,585,105 239,277 2,824,382		2,585,105 - - 239,277 2,824,382
Workers' Compensation Workers' Compensation WC Appeals Commission WC Benefits Guaranty Fund Second Injury Fund Fishermen's Fund Total		4,223,999 253,925 89,118 188,046 170,690 4,925,778	4,223,999 253,925 89,118 188,046 170,690 4,925,778			- - - - -
Labor Standards and Safety Wage and Hour Admin. Mechanical Inspection Occupational Safety and Health Alaska Safety Advisory Council Total		1,643,522 2,086,063 3,033,646 	1,643,522 2,086,063 3,033,646 	<u> </u>	<u>-</u> _	- - - - -

CLASSIFICATION OF FY2018 ACTUAL PERSONAL SERVICES COSTS

ORGANIZATION UNIT	SUPPORT SCHEDULE	TOTAL PERSONAL SERVICES	DIRECT PERSONAL SERVICES	INDIRE(CT PERSONAL SER DIVISION	VICES TOTAL
Employment and Training Services Employment & Training Svcs Admin Workforce Services Workforce Development Unemployment Insurance Total	VI A-6	938,601 8,500,519 3,523,792 15,120,964 28,083,876	8,500,519 3,523,792 15,120,964 27,145,275		938,601	938,601 - - - - 938,601
Vocational Rehabilitation Vocational Rehabilitation Admin Client Services Disability Determination Special Projects Total	VI A-5	880,411 8,417,321 2,298,545 7,689 11,603,966	8,417,321 2,298,545 7,689 10,723,555	<u>-</u>	880,411 880,411	880,411 - - - - 880,411
AK Vocational Technical Center AK Vocational Technical Center AVTEC Facilities Maintenance Total	VI A-4	6,863,703 874,764 7,738,467	6,694,658 874,764 7,569,422	169,045	- 4 940 042	169,045 - 169,045
Total Operating Appropriations Capital Appropriations AVT Def Maint, Rnwl, Repair & Equip B14A AVT Hvy Equip Shop Ph 1 B14B AVT Def Maint Rnwl, Repair & Equip B15A AVT Hvy Equip Shop Ph 2 B15B AVT Def Maint, Rnwl, Repair & Equip B17E AVT Def Maint, Rnwl, Reoair & Equip B17F Total		69,083,152 - - - - - -	63,846,992 - - - - - - -	3,417,148	1,819,012	5,236,160 - - - - - - -

CLASSIFICATION OF FY2018 ACTUAL PERSONAL SERVICES COSTS

ORGANIZATION UNIT	SUPPORT SCHEDULE	TOTAL PERSONAL SERVICES	DIRECT PERSONAL SERVICES	INDIRE DEPT-WIDE	CT PERSONAL SER DIVISION	EVICES TOTAL
Capital RSAs & Multi-year Appropriations AVT SW Deferred Maintenance CIP IA Total Total Operating and Capital Appropriations		69,083,152	63,846,992	3,417,148	1,819,012	5,236,160
Additional Costs FY2018 State Paid Leases FY2018 Legislative Audit Costs FY2018 Administrative Systems (IRIS/ALDER) Unbilled FY2017 Statewide Costs (FY2018 Unavailable) Total Additional Costs Grand Total	Appendix C Appendix D Appendix E Appendix F	\$ 69,083,152	\$ 63,846,992	\$ 3,417,148	\$ 1,819,012	- - - - - \$ 5,236,160

COMMISSIONER'S OFFICE BUDGETED DEPARTMENT EXPENDITURES FOR THE FISCAL YEAR ENDING JUNE 30, 2020

DESCRIPTION	PCN_	PER BUDGET	ADJUSTED/ EXCLUDED COSTS	TOTAL COSTS	DIRECT COSTS	DEPT-WIDE INDIRECT COSTS
Personal Services						
Commissioner	07-1001	\$ 207,866		\$ 207,866	\$ 81,167 *	\$ 126,699
Deputy Commissioner	07-1002	192,712		192,712	80,297	112,415
Deputy Commissioner	07-1003	189,331		189,331	78,888	110,443
Executive Secretary III	07-1015	44,599		44,599		44,599
Assistant Commissioner	07-1037	163,978		163,978	68,324	95,654
Apprenticeship Coordinator	07-X090	109,504		109,504	109,504	
Total Pre-Vacancy		907,990	-	907,990	418,179	489,811
Less Budgeted Vacancy		(26,990)		(26,990)	(13,843)	(13,147)
Total Personal Services		881,000		881,000	404,377	476,623
Wages		574,912	-	574,912	263,883	311,029
Fringe Benefits		306,088		306,088	140,494	165,594
Total Personal Services		881,000		881,000	404,377	476,623
Travel		44,100	-	44,100	22,618	21,482

COMMISSIONER'S OFFICE BUDGETED DEPARTMENT EXPENDITURES FOR THE FISCAL YEAR ENDING JUNE 30, 2020

DESCRIPTION	PCN	PER BUDGET	ADJUSTED/ EXCLUDED COSTS	TOTAL COSTS	DIRECT COSTS	DEPT-WIDE INDIRECT COSTS
Services						
Contract Services		49,000		49,000	25,131	23,869
Communications		20,200		20,200	10,360	9,840
Printing		-		-	-	
Repairs & Maintenance		2,100		2,100	1,077	1,023
Equipment Rent		-		-	-	
Transportation		-		-	-	
Facility Rent		35,000		35,000	17,951	17,049
Other		3,300		3,300	1,693	1,60
Total Services		109,600		109,600	56,212	53,38
Supplies		15,000	-	15,000	7,693	7,30
Capital Outlay		10,000	-	10,000	10,000	
Assistance			-		-	
Total Costs		\$ 1,059,700	\$ -	\$ 1,059,700	\$ 500,900	\$ 558,80

SCHEDULE VI C-1 Page 2 of 13

MANAGEMENT SERVICES BUDGETED DEPARTMENT EXPENDITURES FOR THE FISCAL YEAR ENDING JUNE 30, 2020

DESCRIPTION	PCN	PER BUDGET	ADJUSTED/ EXCLUDED COSTS	TOTAL COSTS	DIRECT COSTS	DEPT-WIDE INDIRECT COSTS
Personal Services						
Human Resource Consultant IV	02-8073	121,040		121,040		121,040
Administrative Officer I	07-1007	102,587		102,587		102,587
Division Director	07-1101	-		-		-
Supply Technician I	07-1106	66,977		66,977		66,977
Procurement Specialist IV	07-1107	143,715		143,715		143,715
Supply Technician I	07-1108	69,552		69,552		69,552
Division Operations Manager	07-1201	201,571		201,571	6,771	* 194,800
Administrative Assistant II	07-1203	101,811		101,811		101,811
Administrative Assistant I	07-1204	81,033		81,033		81,033
Budget Analyst III	07-1205	130,247		130,247		130,247
Accounting Technician III	07-1209	91,733		91,733		91,733
Accounting Technician III	07-1213	112,329		112,329		112,329
Accounting Technician III	07-1216	124,113		124,113		124,113
Accountant III	07-1218	93,398		93,398		93,398
Accountant IV	07-1222	120,533		120,533		120,533
Accounting Technician I	07-1224	75,832		75,832		75,832
Accountant III	07-1225	106,270		106,270		106,270
Procurement Specialist II	07-1226	115,116		115,116		115,116
Mail Services Courier	07-1404	76,264		76,264		76,264
Procurement Specialist III	07-1405	114,331		114,331		114,331

MANAGEMENT SERVICES BUDGETED DEPARTMENT EXPENDITURES FOR THE FISCAL YEAR ENDING JUNE 30, 2020

DESCRIPTION	PCN	PER BUDGET	ADJUSTED/ EXCLUDED COSTS	TOTAL COSTS	DIRECT COSTS	DEPT-WIDE INDIRECT COSTS
Human Resources Consultant I	07-1509	102,587		102,587		102,587
Administrative Officer II	07-1515	117,612		117,612		117,612
Accountant II	07-1710	111,454		111,454		111,454
Accountant IV	07-4517	126,694		126,694		126,694
Budget Analyst II	07-6034	102,924		102,924		102,924
Accountant II	21-2007	114,454		114,454		114,454
Accountant V	21-2046	178,626		178,626		178,626
Human Resource Technician II	25-0047	90,249		90,249		90,249
Subtotal		2,993,052		2,993,052	6,771	2,986,281
Total Pre-Vacancy		2,993,052	-	2,993,052	6,771	2,986,281
Less Budgeted Vacancy		(102,852)		(102,852)		(102,852)
Total Personal Services		2,890,200		2,890,200	6,771	2,883,429
Wages		1,764,234	-	1,764,234	4,099	1,760,135
Fringe Benefits		1,125,966		1,125,966	2,672	1,123,294
Total Personal Services		2,890,200		2,890,200	6,771	2,883,429
Travel		12,800	-	12,800	-	12,800

MANAGEMENT SERVICES BUDGETED DEPARTMENT EXPENDITURES FOR THE FISCAL YEAR ENDING JUNE 30, 2020

DESCRIPTION	PCN	PER BUDGET	ADJUSTED/ EXCLUDED COSTS	TOTAL COSTS	DIRECT COSTS	DEPT-WIDE INDIRECT COSTS
Services						
Contract Services		886,400		886,400		886,400
Communications		52,000		52,000		52,000
Printing		5,200		5,200		5,20
Repairs & Maintenance		3,000		3,000		3,000
Equipment Rent		-		-		
Transportation		15,000		15,000		15,00
Facility Rent		55,000		55,000		55,00
Other		29,600		29,600		29,60
Total Services		1,046,200		1,046,200		1,046,20
Supplies		28,100	-	28,100	-	28,10
Capital Outlay			-			
Assistance			-		-	
Total Costs		\$ 3,977,300	\$ -	\$ 3,977,300	\$ 6,771	\$ 3,970,52

LABOR MARKET INFORMATION BUDGETED DEPARTMENT EXPENDITURES FOR THE FISCAL YEAR ENDING JUNE 30, 2020

hidden columns for ARRA - ARRA

DESCRIPTION	PCN	PER BUDGET	ADJUST EXCLUDED COSTS	TOTAL COSTS	DIRECT COSTS	DEPT-WIDE INDIRECT COSTS
Personal Services						
Economist IV	07-5258	\$ 178,626		\$ 178,626	\$ 169,695	\$ 8,931
Publication Specialist III	07-1731	132,015		132,015		132,015
Publication Specialist II	07-5382	122,048		122,048		122,048
Other		2,802,459		2,802,459	2,802,459	
Total Pre-Vacancy		3,235,148	-	3,235,148	2,972,154	262,994
Less Budgeted Vacancy		(9,548)		(9,548)	(9,548)	
Total Personal Services		3,225,600		3,225,600	2,962,606	262,994
Wages		2,046,490	32,022	2,078,513	1,879,633	198,880
Fringe Benefits		1,179,110	(32,022)	1,147,087	1,082,973	64,115
Total Personal Services		3,225,600		3,225,600	2,962,606	262,994
Travel		39,200	-	39,200	33,942	5,258

LABOR MARKET INFORMATION BUDGETED DEPARTMENT EXPENDITURES FOR THE FISCAL YEAR ENDING JUNE 30, 2020

hidden columns for ARRA - ARRA

DESCRIPTION	PCN	PER BUDGET	ADJUST EXCLUDED COSTS	TOTAL COSTS	DIRECT	DEPT-WIDE INDIRECT COSTS
Services						
Contract Services		365,800		365,800	316,731	49,069
Communications		56,600		56,600	49,008	7,592
Printing		-		-	-	-
Repairs & Maintenance		3,000		3,000	2,598	402
Equipment Rent		-		-		-
Transportation		2,800		2,800	2,424	376
Facility Rent		130,000		130,000	112,562	17,438
Other	_	657,200		657,200	569,042	88,158
Total Services	_	1,215,400		1,215,400	1,052,364	163,036
Supplies	_	25,000	-	25,000	21,646	3,354
Capital Outlay	<u>-</u>		-			
Assistance	<u> </u>		-		-	
Total Costs	_	\$ 4,505,200	\$ -	\$ 4,505,200	\$ 4,070,557	\$ 434,643

ALASKA VOCATIONAL TECHNICAL CENTER BUDGETED DEPARTMENT EXPENDITURES FOR THE FISCAL YEAR ENDING JUNE 30, 2020

DESCRIPTION	PCN	PER BUDGET	ADJUST EXCLUDED COSTS	TOTAL COSTS	DIRECT COSTS	DEPT-WIDE INDIRECT COSTS
Personal Services						
Accounting Technician III	05-8396	\$ 92,249		\$ 92,249		\$ 92,249
Procurement Specialist I	05-8397	95,345		95,345		95,345
Other		7,176,885		7,176,885	7,176,885	
Total Pre-Vacancy		7,364,479	-	7,364,479	7,176,885	187,594
Less Budgeted Vacancy		(295,179)		(295,179)	(374,917)	79,738
Total Personal Services		7,069,300		7,069,300	6,801,968	267,332
Wages		4,452,522		4,452,522	4,284,146	168,376
Fringe Benefits		2,616,778		2,616,778	2,517,822	98,956
Total Personal Services		7,069,300		7,069,300	6,801,968	267,332
Travel		45,200	-	45,200	44,001	1,199

ALASKA VOCATIONAL TECHNICAL CENTER BUDGETED DEPARTMENT EXPENDITURES FOR THE FISCAL YEAR ENDING JUNE 30, 2020

		PER	ADJUST EXCLUDED	TOTAL	DIRECT	DEPT-WIDE INDIRECT
DESCRIPTION	PCN	BUDGET	COSTS	COSTS	COSTS	COSTS
Services						
Contract Services		2,934,400		2,934,400	2,856,531	77,869
Communications		116,000		116,000	112,922	3,078
Printing		-		-		-
Repairs & Maintenance		25,000		25,000	24,337	663
Equipment Rent		-		-		-
Transportation		65,000		65,000	63,275	1,725
Facility Rent		35,000		35,000	34,965	35
Other		251,000		251,000	248,490	2,510
Total Services		3,426,400		3,426,400	3,340,520	85,880
Supplies		1,135,500		1,135,500	1,124,145	11,355
Capital Outlay		87,900	-	87,900	87,900	
Assistance		1,149,200	-	1,149,200	1,149,200	
Total Costs		\$ 12,913,500	\$ -	\$ 12,913,500	\$ 12,547,734	\$ 365,766

VOCATIONAL REHABILITATION ADMINISTRATION BUDGETED DEPARTMENT EXPENDITURES FOR THE FISCAL YEAR ENDING JUNE 30, 2020

DESCRIPTION	PCN	ADJUST PER EXCLUDED BUDGET COSTS		TOTAL COSTS	DIRECT COSTS	DIVISION INDIRECT COSTS
Personal Services						
Division Director	05-2001	\$ 217,946		\$ 217,946	\$ 23,146	* \$ 194,800
Accountant III	05-2003	138,021		138,021		138,021
Admin Operations Manager I	05-2023	137,462		137,462		137,462
Accounting Technician II	05-2042	103,504		103,504		103,504
Administrative Officer I	05-2044	105,367		105,367		105,367
Project Assistant	05-2046	117,984		117,984		117,984
Accounting Technician I	05-7007	95,225		95,225		95,225
Total Pre-Vacancy		915,509	-	915,509	23,146	892,363
Less Budgeted Vacancy		(14,509)		(14,509)		(14,509)
Total Personal Services		901,000		901,000	23,146	877,854
Wages		575,529		575,529	14,650	560,879
Fringe Benefits		325,471		325,471	8,496	316,975
Total Personal Services		901,000		901,000	23,146	877,854
Travel		16,600	_	16,600	_	16,600

VOCATIONAL REHABILITATION ADMINISTRATION BUDGETED DEPARTMENT EXPENDITURES FOR THE FISCAL YEAR ENDING JUNE 30, 2020

DESCRIPTION	PCN	PER BUDGET	ADJUST EXCLUDED COSTS	TOTAL COSTS	DIRECT COSTS	DIVISION INDIRECT COSTS
Services						
Contract Services		206,000		206,000		206,000
Communications		19,000		19,000		19,000
Printing		-		-		-
Repairs & Maintenance		3,000		3,000		3,000
Equipment Rent		-		-		-
Transportation		-		-		-
Facility Rent		25,600		25,600		25,600
Other		11,200		11,200		11,200
Total Services		264,800		264,800		264,800
Supplies		60,000	-	60,000	-	60,000
Capital Outlay		10,000	-	10,000	10,000	
Assistance			-		-	
Total Costs		\$ 1,252,400	\$ -	\$ 1,252,400	\$ 33,146	\$ 1,219,254

Note * - Amount above the prorated salary cap of \$194,800 for Calendar Years 2019 and 2020 was reflected as direct cost

EMPLOYMENT AND TRAINING SERVICES ADMINISTRATION BUDGETED DEPARTMENT EXPENDITURES FOR THE FISCAL YEAR ENDING JUNE 30, 2020

DESCRIPTION PCN		PER BUDGET	ADJUST EXCLUDED COSTS	TOTAL COSTS	DIRECT COSTS	DIVISION INDIRECT COSTS
Personal Services						
Division Director	01-332X	\$ 189,331		\$ 189,331		\$ 189,331
Administrative Assistant II	07-5044	93,539		93,539		93,539
Admin Operations Manager II	07-5172	166,730		166,730		166,730
Accounting Technician II	07-5311	81,461		81,461		81,461
Accountant IV	07-5481	163,455		163,455	147,110	16,346
Accounting Technician III	07-5750	91,620		91,620		91,620
Accountant III	07-5847	131,740		131,740	131,740	-
Accountant III	07-5958	108,016		108,016		108,016
Administrative Officer II	21-2018	140,647		140,647		140,647
Total Pre-Vacancy		1,166,539	-	1,166,539	278,850	887,690
Less Budgeted Vacancy		(6,039)		(6,039)	(2,202)	(3,837
Total Personal Services		1,160,500		1,160,500	276,647	883,853
Vages		739,510	-	739,510	175,764	563,745
Fringe Benefits		420,990		420,990	100,883	320,107
otal Personal Services		1,160,500	-	1,160,500	276,647	883,853
ravel		16,500		16,500	-	16,500

EMPLOYMENT AND TRAINING SERVICES ADMINISTRATION BUDGETED DEPARTMENT EXPENDITURES FOR THE FISCAL YEAR ENDING JUNE 30, 2020

DESCRIPTION	PCN	PER BUDGET	ADJUST EXCLUDED COSTS	TOTAL COSTS	DIRECT COSTS	DIVISION INDIRECT COSTS
Services						
Contract Services		95,400		95,400		95,400
Communications		18,800		18,800		18,800
Printing		1,000		1,000		1,000
Repairs & Maintenance		5,600		5,600		5,600
Equipment Rent		-		-		-
Transportation		-		-		-
Facility Rent		19,100		19,100		19,100
Other		62,700		62,700		62,700
Total Services		202,600		202,600		202,600
Supplies		21,600	-	21,600	-	21,600
Capital Outlay			-			
Assistance			-		-	
Total Costs		\$ 1,401,200	\$ -	\$ 1,401,200	\$ 276,647	\$ 1,124,553

CLASSIFICATION OF FY2020 BUDGETED PERSONAL SERVICES

	SUPPORT	PERSONAL	ADJUSTED/ EXCLUDED	DIRECT	INDIRECT	T PERSONAL SERVICES
ORGANIZATION UNIT	SCHEDULE	SERVICES	COST	COST	DEPT-WIDE	DIVISION TOTAL
Office of the Commissioner Commissioner's Office Workforce Investment Board AK Labor Relations Agency Total	VI C-1	\$ 881,000 464,800 369,200 1,715,000	\$ - - -	\$ 404,377 464,800 369,200 1,238,377	\$ 476,623 476,623	\$ 476,623 - - - 476,623
Administrative Services Management Services Leasing Data Processing Labor Market Information Total	VI C-2 VI C-3	2,890,200 - 2,495,000 3,225,600 8,610,800	- -	6,771 - 2,495,000 - 2,962,606 - 5,464,377	2,883,429 262,994 3,146,423	2,883,429 - - - - 262,994 - 3,146,423
Workers' Compensation Workers' Compensation WC Appeals Commission WC Benefits Guaranty Fund Second Injury Fund Fishermen's Fund Total		4,427,400 280,400 91,500 194,000 247,500 5,240,800		4,427,400 280,400 91,500 194,000 247,500 5,240,800	-	
Labor Standards and Safety Wage and Hour Admin. Mechanical Inspection Occupational Safety and Health Alaska Safety Advisory Council Total		1,986,300 2,414,000 3,863,400 22,800 8,286,500		1,986,300 2,414,000 3,863,400 22,800 8,286,500		- - - - -

CLASSIFICATION OF FY2020 BUDGETED PERSONAL SERVICES

	QUEDODE	25220111	ADJUSTED/	DUDEGE			
	SUPPORT	PERSONAL	EXCLUDED	DIRECT		T PERSONAL SER	
ORGANIZATION UNIT	SCHEDULE	SERVICES	COST	COST	DEPT-WIDE	DIVISION	TOTAL
Employment and Training Services							
Employment Training Svcs Admin	VI C-6	1,160,500		276,647		883,853	883,853
Workforce Services		8,806,800		8,806,800			-
Workforce Development	ļ	2,195,300		2,195,300			-
Unemployment Insurance	ļ	17,030,200		17,030,200			
Total		29,192,800		28,308,947		883,853	883,853
Vocational Rehabilitation Vocational Rehab. Admin.	VI C-5	901,000	_	23,146		877,854	877,854
Client Services		9,135,600		9,135,600		511,551	-
Disability Determination	ļ	2,979,800		2,979,800			_
Special Projects	ļ	15,600		15,600			_
Total	ļ	13,032,000		12,154,146		877,854	877,854
rotar	ļ	10,002,000		12,104,140		011,004	077,004
AK Vocational Technical Center AK Vocational Technical Center	VI C-4	7,069,300	_	6,801,968	267,332		267,332
AVTEC Facilities Maintenance		401,600		401,600			,
Total	ļ	7,470,900		7,203,568	267,332		267,332
. 3 (6.	ļ			.,			
Total Department Budget		73,548,800	-	67,896,715	3,890,379	1,761,707	5,652,085
Cost Incurred by Other Depts.	ļ	ļ					
FY2020 Budgeted State Paid Leases	Appendix C	_ !					-
FY2018 Legislative Audit Costs	Appendix D	_ !					-
FY2018 Administrative Systems	,,,,,,,,,,,,,,,,,,,,,,,,,,,,,,,,,,,,,,,	ļ					
(IRIS/AKPAY/ALDER) Unbilled FY2017 State-wide Costs (FY2018 is	Appendix E	- !					-
Unavailable)	Appendix F	_ '					_
Total Additional Costs	, ipportain i						
i otal / taaliioilal ooolo							
Grand Total		\$ 73,548,800	\$ -	\$ 67,896,715	\$ 3,890,379	\$ 1,761,707	\$ 5,652,085
		+ . 0,0 .0,000		+ 3.,555,.10	+ 3,333,370	+ .,,	+ 0,002,000
		Į į					
		l l					



ALASKA DEPARTMENT OF
LABOR AND WORKFORCE DEVELOPMENT

FY2020 ICRP

SECTION VII
FY2020 DEPARTMENT-WIDE FIXED INDIRECT COST RATE



FY2020 DEPARTMENT-WIDE FIXED INDIRECT COST RATE

The department utilizes the OMB Circular 2 CFR 200 Subpart E, Appendix VII simplified method for the development of a single fixed indirect cost rate applicable to all divisions and programs of the department. The rate is determined by dividing the department's total budgeted FY2020 OMB Circular 2 CFR 200 Subpart E allowable indirect cost and FY2018 carry-forward by the department's FY2020 total budgeted direct personal services costs. The rate is calculated by indirect cost source and in total.

Personal Services costs include salaries and wages and associated fringe benefits. Direct personal services costs are the total personal services costs of the department less the personal services of positions classified as indirect. Section VI-D, Classification of FY2020 Budgeted Personal Services Costs, provides the support for the classification of personal services as either direct or indirect.

- ☐ Fringe Benefits are identified specifically to each employee and are assigned to components in the same ratio as an employee's salary. Fringe benefits include:
 - Health, dental and life insurance
 - Federal and state unemployment insurance
 - Public Employee Retirement Plan
 - Alaska Supplemental Benefits in lieu of Social Security benefits
 - Legal Trust Plan
 - Workers' Compensation
 - Terminal leave (a reserve account used to pay terminating employees the unused balance of their leave account)
 - Leave cash-in (a reserve account used to pay employees when they cash in leave in lieu of taking time off)

This section includes schedules that support the calculation of the FY2020 department-wide fixed indirect cost rate. A brief description of each schedule is provided in the following text.

Schedule VII-A: Department-Wide FY2020 Fixed Indirect Cost Rate

Schedule VII-A provides the calculation of the department-wide FY2020 fixed indirect cost rate applicable to all divisions and programs of the department. The schedule provides a summary of FY2020 budgeted indirect costs, the FY2018 carry-forward and FY2020 budgeted direct personal services. Rate calculations are provided by indirect cost source and in total.

Indirect costs included in the department-wide fixed indirect cost rate are OMB Circular 2 CFR 200 Subpart E allowable costs that benefit all divisions and programs of the department. Section VI, Classification of Costs, includes schedules that reconcile costs included in the rate and provides detail information on indirect services and costs. Costs have been identified as either department or statewide. Department costs are costs incurred by the department. Statewide costs are costs incurred by other state agencies in support of all department programs.

Schedule VII-B: FY2018 Indirect Cost Rate Carry-Forward

The department utilized a fixed indirect cost rate in FY2018. OMB Circular 2 CFR 200 Subpart E requires that entities utilizing a fixed indirect cost rate determine the difference between the estimated rate, based on budgeted costs and the actual rate for the period based on actual costs. The difference between the rates is to be carried forward as an adjustment to the rate computation of a subsequent period.

Schedule VII-B provides the calculation of the FY2018 indirect cost rate carry-forward. The carry-forward is the difference between potential indirect cost recoveries utilizing the department's fixed FY2018 indirect cost rate based on budgeted costs and the actual or final rate for FY2018 based on actual costs. Carry-forwards are provided by indirect cost source and in total. The carry-forward is included on Schedule VII-A.

This concludes the narrative on this section of the proposal. The schedules are provided on the following pages.

DEPARTMENT-WIDE FY2020 FIXED INDIRECT COST RATE BASED ON FY2020 BUDGETED EXPENDITURES

DESCRIPTION	 DEPA	RTME	NT	 STATE	E-WII	DE	TOTAL			
Direct Personal Services										
Total Department Personal Services (Schedule VI-D)		\$	73,548,800		\$	73,548,800			\$	73,548,800
Less Indirect Personal Services										
Commissioner's Office (Schedule VI -D)	\$ (476,623)			\$ (476,623)			\$	(476,623)		
Management Services (Schedule VI-D)	(2,883,429)			(2,883,429)				(2,883,429)		
Labor Market Information (Schedule VI-D)	(262,994)			(262,994)				(262,994)		
AK Vocational Tech. Center (Schedule VI-D)	(267,332)		(0.000.070)	(267,332)		(0.000.070)		(267,332)		(0.000.070)
Total Indirect Personal Services			(3,890,379)			(3,890,379)				(3,890,379)
Direct Personal Services		\$	69,658,421		\$	69,658,421			\$	69,658,421
Indirect Costs										
FY2020 Indirect Costs (Schedule VI C)										
Commissioner's Office (Schedule VI-C)		\$	558,800		\$	-			\$	558,800
Management Services (Schedule VI -C)			3,970,529							3,970,529
Labor Market Information (Schedule VI-C)			434,643							434,643
AK Vocational Tech. Center (Schedule VI-C)			365,766							365,766
FY2020 Leases (Appendix C)						373,112				373,112
FY2018 Legislative Audit Costs (Appendix D)						33,296				33,296
FY2018 Administrative Systems Unbilled (Appendix E)						54,802				54,802
FY2017 State-wide Cost Allocation Plan; FY2018										
Unavailable (Appendix F)						139,409				139,409
Total FY2020 Indirect Costs			5,329,738		_	600,619				5,930,357
FY2018 Carry-Forward (Schedule VII-B)			(172,297)			314,563				142,266
State-wide Adjusment to zero										
Total Indirect Costs		\$	5,157,441		\$	915,181			\$	6,072,623
Computation of Indirect Cost Rate										
Indirect Costs	\$ 5,157,441		7.40%	\$ 915,181		1.31%	\$	6,072,623		8.72%
Direct Personal Services	\$ 69,658,421			\$ 69,658,421			\$	69,658,421		

DEPARTMENT-WIDE FY2018 INDIRECT COST RATE CARRY-FORWARD BASED ON ACTUAL EXPENDITURES FOR THE FISCAL YEAR ENDED JUNE 30, 2018

DESCRIPTION	DEPA	RTM	ENT	STAT	E-W	IDE	T(OTAL	•
Direct Personal Services:									
Total Department Personal Services (Schedule VI B)		\$	69,083,152		\$	69,083,152		\$	69,083,152
Less Indirect Personal Services									
Commissioner's Office (Schedule VI-B)	(423,721)			(423,721)					(423,721
Management Services (Schedule VI-B)	(2,585,105)			(2,585,105)					(2,585,105
Labor Market Information (Schedule VI-B)	(239,277)			(239,277)					(239,277
AK Vocational Technical Center (Schedule VI-B)	(169,045)			(169,045)					(169,045
Total Indirect Personal Services	(,,		(3,417,148)	(,,		(3,417,148)			(3,417,148
Direct Personal Services		\$	65,666,004		\$	65,666,004		\$	65,666,004
		Ť			Ť			<u> </u>	
FY2018 Carry-Forward Indirect Costs:									
		æ	445.075		æ			Φ	445.075
Commissioner's Office (Schedule VI-A)		\$	445,075		\$	-		\$	445,075
Management Services (Schedule VI-A)			2,995,415						2,995,415
Labor Market Information (Schedule VI-A)			239,972						239,972
AK Vocational Technical Center (Schedule VI-A)			169,045						169,045
Additional Cost from Unbilled Indirect Costs (Appendix			750 707			050 005			
B2-2)			758,787			652,685			1,411,472
FY2018 DOA Paid Leases (Appendix C)						379,895			379,895
FY2018 Legislative Audit (Appendix D)						33,296			33,296
FY2018 Administrative Systems Unbilled (Appendix E)						54,802			54,802
FY2017 State-wide Cost Allocation Plan; FY2018									
Unavailable (Appendix F)						139,409			139,409
Total Indirect Costs			4,608,294			1,260,087			5,868,38
Less FY2018 Projected Recoveries									
Direct Personal Services	65,666,004			65,666,004			65,666,004		
FY2018 Fixed Indirect Cost Rate	6.33%			1.03%			7.36%		
Projected Recoveries	(4,156,658)			(676,360)			(4,833,018)		
FY2016 (Over)/Under Recovery in FY2018 Rate	(623,933)		(4,780,591)	(269,164)		(945,524)	(893,097)		(5,726,115
FY2018 Carry-Forward		\$	(172,297)		\$	314,563		\$	142,266

SECTION VIII

FY2020 VOCATIONAL REHABILITATION DIVISION FIXED INDIRECT COST RATE



FY2020 VOCATIONAL REHABILITATION DIVISION FIXED INDIRECT COST RATE

The department utilizes the OMB Circular 2 CFR 200 Subpart E, Appendix VII simplified method for the development of a fixed indirect cost rate allocable to all programs administered by the Vocational Rehabilitation Division. The rate consists of a division administrative rate and the department-wide rate. The division rate is determined by dividing the division's total budgeted FY2020 OMB Circular 2 CFR 200 Subpart E allowable administrative indirect costs and FY2018 carry-forward by the division's total budgeted FY2020 direct personal services costs. The department-wide rate is the rate developed in Section VII, FY2020 Department-Wide Fixed Indirect Cost Rate, of the proposal.

Personal Services costs include salaries and wages and associated fringe benefits. Direct personal services costs are the total personal services costs of the division less the personal services of positions classified as indirect. Section VI-D, Classification of FY2020 Budgeted Personal Services Costs, provides the support for the classification of division personal services as either direct or indirect.

- ☐ Fringe Benefits are identified specifically to each employee and are assigned to components in the same ratio as an employee's salary. Fringe benefits include:
 - Health, dental and life insurance
 - Federal and state unemployment insurance
 - Public Employee Retirement Plan
 - Alaska Supplemental Benefits in lieu of Social Security benefits
 - Legal Trust Plan
 - Workers' Compensation
 - Terminal leave (a reserve account used to pay terminating employees the unused balance of their leave account)
 - Leave cash-in (a reserve account used to pay employees when they cash in leave in lieu of taking time off)

This section includes schedules that support the calculation of the FY2020 Vocational Rehabilitation Division fixed indirect cost rate. A brief description of each schedule is provided in the following text.

Schedule VIII-A: FY2020 Vocational Rehabilitation Division Fixed Indirect Cost Rate

Schedule VIII-A provides the calculation of the Vocational Rehabilitation Division's FY2020 fixed indirect cost rate applicable to all programs of the division. The schedule provides a summary of FY2020 budgeted indirect costs, the FY2018 carry-forward and FY2020 budgeted direct personal services. Rate calculations are provided that include only division costs. The schedule also includes the department-wide rate.

Division administrative costs that have been classified as indirect costs are OMB Circular 2 CFR 200 Subpart E allowable costs that benefit all programs administered by the division. Section VI, Classification of Costs, includes schedules that reconcile costs included in the rate and provide detail information on indirect services and costs.

Schedule VIII-B: FY2018 Vocational Rehabilitation Division Indirect Cost Rate Carry-Forward

The Vocational Rehabilitation Division utilized a fixed indirect cost rate in FY2018. OMB Circular 2 CFR 200 Subpart E requires that entities utilizing a fixed rate determine the difference between the estimated rate, based on budgeted costs and the actual rate for the period based on actual costs. The difference between the rates is to be carried forward as an adjustment to the rate computation of a subsequent period.

Schedule VIII-B provides the calculation of the division's FY2018 indirect cost rate carry-forward. The carry-forward is the difference between potential indirect cost recoveries utilizing the division's fixed FY2018 indirect cost rate based on budgeted costs and the actual or final rate for FY2018 based on actual costs. The carry-forward is included on Schedule VIII-A

This concludes the narrative on this section of the proposal. The schedules are provided on the following pages.

VOCATIONAL REHABILITATION DIVISION FY2020 FIXED INDIRECT COST RATE BASED ON FY2020 BUDGETED EXPENDITURES

	DIVISION		DEPARTMENT	STATE-WIDE	TOTAL
Division Administrative Rate					
Direct Division Personal Services					
Total Division Personal Services (Schedule VI-D)	\$ 13,032,000				
Less Division Personal Services (Schedule VI-D)	(877,854)				
Division Personal Services	\$ 12,154,146				
Indirect Costs					
FY2020 Indirect Costs (Schedule VI C-5)					
Personal Services	\$ 877,854				
Travel	16,600				
Services	264,800				
Supplies	60,000				
Capital Outlay	, -				
Total FY2020 Indirect Costs	1,219,254				
FY2018 Carry-Forward (Schedule VIII-B)	(184,031)				
Total Indirect Costs	\$ 1,035,223				
Computation of Division Admin. Indirect Cost Rate					
Indirect Costs	\$ 1,035,223	8.52%			8.52%
Direct Personal Services	\$ 12,154,146	0.32 /0			0.32 /
Department Portion of Department-Wide Indirect Cost Rate					
Schedule VII-A)					
Indirect Costs			\$ 5,157,441 \$ 69.658.421		7.40%
Direct Personal Services			\$ 69,658,421		
Total Division/Department Indirect Cost Rate					15.92%
Statewide Portion of Department-Wide Indirect Cost Rate (Schedule VII-A)					
Indirect Costs				\$ 915,181	1.31%
Direct Personal Services				\$ 69,658,421	

VOCATIONAL REHABILITATION DIVISION FY2018 INDIRECT COST RATE CARRY-FORWARD BASED ON ACTUAL EXPENDITURES FOR THE FISCAL YEAR ENDED JUNE 30, 2018

	DIV	ISION		DEPARTMENT	STATE-WIDE	 TOTAL
Direct Personal Services: Total Division Personal Services (Schedule VI-B)		\$	11,603,966			\$ 11,603,966
Less Indirect Personal Services Vocational Rehabilitation Administration (Schedule VI-B) Total Indirect Personal Services	\$ (880,411)	\$	(880,411)			\$ (880,411)
Direct Personal Services		\$	10,723,555			\$ 10,723,555
FY2018 Carry-Forward Indirect Costs: (Schedule VI A-5) Personal Services Travel Services Supplies Capital Outlay Total Indirect Costs		\$	880,411 5,322 125,065 3,626 - 1,014,424			\$ 880,411 5,322 125,065 3,626 - 1,014,424
Less FY2018 Projected Recoveries Direct Personal Services FY2018 Fixed Indirect Cost Rate Projected Recoveries	\$ 10,723,555 10.69% (1,146,348)					10.69%
Department and Statewide FY2018 Fixed Indirect Cost Rate (Schedule VII-B)				6.33%	1.03%	 7.36%
Total FY2018 Fixed Indirect Cost Rate						18.05%
FY2016 (Over)/Under Recovery in FY2018 Rate	(52,107)	\$	(1,198,455)			\$ (1,198,455)
FY2018 Carry-Forward			(184,031)			(184,031)

ALASKA DEPARTMENT OF
LABOR AND WORKFORCE DEVELOPMENT

FY2020 ICRP

SECTION IX

FY2020 EMPLOYMENT AND TRAINING SERVICES DIVISION FIXED INDIRECT COST RATE



FY2020 EMPLOYMENT AND TRAINING SERVICES DIVISION FIXED INDIRECT COST RATE

The department utilizes the OMB Circular 2 CFR 200 Subpart E, Appendix VII simplified method for the development of a fixed indirect cost rate allocable to all programs administered by the Employment and Training Services Division. The rate consists of a division administrative rate and the department-wide rate. The division rate is determined by dividing the division's total budgeted FY2020 OMB Circular 2 CFR 200 Subpart E allowable administrative indirect costs and FY2018 carry-forward by the division's total budgeted FY2020 direct personal services costs. The department-wide rate is the rate developed in Section VII, FY2020 Department-Wide Fixed Indirect Cost Rate, of the proposal.

Personal Services costs include salaries and wages and associated fringe benefits. Direct personal services costs are the total personal services costs of the division less the personal services of positions classified as indirect. Section VI-D, Classification of FY2020 Budgeted Personal Services Costs, provides the support for the classification of division personal services as either direct or indirect.

- ☐ Fringe Benefits are identified specifically to each employee and are assigned to components in the same ratio as an employee's salary. Fringe benefits include:
 - Health, dental and life insurance
 - Federal and state unemployment insurance
 - Public Employee Retirement Plan
 - Alaska Supplemental Benefits in lieu of Social Security benefits
 - Legal Trust Plan
 - Workers' Compensation
 - Terminal leave (a reserve account used to pay terminating employees the unused balance of their leave account)
 - Leave cash-in (a reserve account used to pay employees when they cash in leave in lieu of taking time off)

This section includes schedules that support the calculation of the FY2020 Employment and Training Services Division fixed indirect cost rate. A brief description of each schedule is provided in the following text.

Schedule IX-A: FY2020 Employment and Training Services Division Fixed Indirect Cost Rate

Schedule IX-A provides the calculation of the Employment and Training Services Division's FY2020 fixed indirect cost rate applicable to all programs of the division. The schedule provides a summary of FY2020 budgeted indirect costs, the FY2018 carry-forward and FY2020 budgeted direct personal services. Rate calculations are provided that include only division costs. The schedule also includes the department-wide rate.

Division administrative costs that have been classified as indirect costs are OMB Circular 2 CFR 200 Subpart E allowable costs that benefit all programs administered by the division. Section VI, Classification of Costs, includes schedules that reconcile costs included in the rate and provide detail information on indirect services and costs.

Schedule IX-B: FY2018 Employment and Training Services Division Indirect Cost Rate Carry-Forward

The Employment and Training Services Division utilized a fixed indirect cost rate in FY2018. OMB Circular 2 CFR 200 Subpart E requires that entities utilizing a fixed rate determine the difference between the estimated rate, based on budgeted costs and the actual rate for the period based on actual costs. The difference between the rates is to be carried forward as an adjustment to the rate computation of a subsequent period.

Schedule IX-B provides the calculation of the division's FY2018 indirect cost rate carry-forward. The carry-forward is the difference between potential indirect cost recoveries utilizing the division's fixed FY2018 indirect cost rate based on budgeted costs and the actual or final rate for FY2018 based on actual costs. The carry-forward is included on Schedule IX-A

This concludes the narrative on this section of the proposal. The schedules are provided on the following pages.

ALASKA DEPARTMENT OF LABOR AND WORKFORCE DEVELOPMENT FY2020 INDIRECT COST RATE PROPOSAL

EMPLOYMENT AND TRAINING SERVICES DIVISION FY2020 FIXED INDIRECT COST RATE BASED ON FY2020 BUDGETED EXPENDITURES

			DIVISION		DEPARTMENT	STATE-WIDE	TOTAL
Division Administra	tive Rate			,			
Direct Personal S		_					
	Personal Services(Schedule VI-D)	\$	29,192,800				
Less Division F	Personal Services (Schedule VI-D		(883,853)				
Division Pe	rsonal Services	\$	28,308,947				
Indirect Costs							
FY2020 Indired	ct Costs (Schedule VI C-6)						
Personal S	ervices	\$	883,853				
Travel			16,500				
Services			202,600				
Supplies			21,600				
Capital Out	•		-				
	Total FY2020 Indirect Costs		1,124,553				
FY2018 Carry-	FY2018 Carry-Forward (Schedule VIII-B)		(62,222)				
Total Indire	ct Costs	\$	1,062,331				
Computation of I	Division Admin. Indirect Cost Rate						
	Indirect Costs	\$	1,062,331	3.75%			3.75%
	Direct Personal Services	\$	28,308,947				
Department Portion	of Department-Wide Indirect Cost Rate						
(Schedule VII-A)	-						
	Indirect Costs				\$ 5,157,441		7.40%
	Direct Personal Services				\$ 69,658,421		
Total Division/De	epartment Indirect Cost Rate						11.15%
Statewide Portion of (Schedule VII-A)	f Department-Wide Indirect Cost Rate						
•	Indirect Costs					\$ 915,181	1.31%
	Direct Personal Services					\$ 69,658,421	
Total Combined	Indirect Cost Rate						12.46%

ALASKA DEPARTMENT OF LABOR AND WORKFORCE DEVELOPMENT FY2020 INDIRECT COST RATE PROPOSAL

EMPLOYMENT AND TRAINING SERVICES DIVISION FY2018 INDIRECT COST RATE CARRY-FORWARD BASED ON ACTUAL EXPENDITURES FOR THE FISCAL YEAR ENDED JUNE 30, 2018

	DIVISION			DEPARTMENT	STATE-WIDE	TOTAL		
Direct Personal Services: Total Division Personal Services (Schedule VI-B)			\$	28,083,876			\$	28,083,876
Less Indirect Personal Services								
Employment And Training Services Administration (Schedule VI-B)	\$	(938,601)						
Total Indirect Personal Services	Ψ	(930,001)	\$	(938,601)			\$	(938,601)
Direct Personal Services			\$	27,145,275			\$	27,145,275
FY2018 Carry-Forward								
Indirect Costs: (Schedule VI A-5)								
Personal Services			\$	938,601			\$	938,601
Travel Services				9,049 127,698				9,049
Supplies				21,533				127,698 21,533
Capital Outlay				-				-
Additional Cost from Unbilled Indirect Costs (Appendix B2-2)				48,862				48,862
Total Indirect Costs				1,145,743				1,145,743
Less FY2018 Projected Recoveries								
Direct Personal Services	\$	27,145,275						4.450/
FY2018 Fixed Indirect Cost Rate Projected Recoveries		4.45% (1,207,965.00)						4.45%
Projected Necoveries		(1,207,905.00)						
Department and Statewide FY2018 Fixed Indirect Cost Rate					6.33%	1.03%		7.260/
(Schedule VII-B)					0.33%	1.03%		7.36%
Total FY2018 Fixed Indirect Cost Rate								11.81%
FY2016 (Over)/Under Recovery in FY2018 Rate		-	\$	(1,207,965)			\$	(1,207,965)
FY2018 Carry-Forward				(62,222)				(62,222)

SECTION X

ALLOCATED COSTS



ALLOCATED COSTS

The department allocates costs benefiting more than one program that cannot be readily identified with a specific program. Costs are allocated as they occur based on appropriate allocation bases. Costs allocated to central administrative and support units and division administrative units are included in the development of indirect cost rates. Any allocable cost that cannot be charged to a federal program (because of funding allowability or exhaustion of funds) will be allocated to a state funded appropriation to ensure federal funding is only allocated an equitable share of costs. Following are brief descriptions of the types of allocated costs and bases utilized to allocate them.

Employee Leave

Costs of leave for organization units with employees that charge to multiple funding sources are pooled and allocated monthly to benefiting programs. A cost pool is established for each organization unit. The basis for allocating each unit's leave costs is the year-to-date (YTD) direct personal services costs of benefiting programs.

Management and Administration

In some cases, personal services (salaries, leave and benefits) of division management and administrative staff benefiting multiple programs are pooled by unit and allocated monthly to benefiting programs. A cost pool is established for each unit and only allocated to benefiting programs of the unit. The basis for allocating each unit's management and administration costs is the YTD personal services costs of benefiting programs.

Support Services and Supplies

Services and supplies that are purchased in support of multiple programs are pooled by unit and allocated monthly to benefiting programs. Examples of support services and supplies that may be allocated include paper, office supplies, books, subscriptions, membership dues, copying, communications and training. The basis for allocating each unit's support services and supplies costs is the YTD personal services costs of benefiting programs.

Alaska Workforce Investment Board

Costs for the Alaska Workforce Investment Board (AWIB) include personal services, board travel, services, and supplies required for oversight functions and staff support of the board. The basis for allocating costs in this pool is the prior year proportionate share of actual total program costs of each of the programs covered by the AWIB oversight function.

Data Processing

The department's Data Processing (DP) section has multiple cost allocation categories based on the purpose of the cost and the programs benefiting from them. Appendix A, page 7 provides an

organization chart reflecting staff assignments to each of these cost allocation categories. These categories have been color coded as noted: ☐ Blue - includes costs for general DP support benefiting all programs of the department. This includes ensuring all department data system and security standards are met. Also includes costs for DP section administrative and management oversight. These costs are allocated to department programs based on full-time equivalent (FTE) position count. ☐ Purple - includes costs for direct support of the Alaska Job Center Network. This support is split into two categories. ■ Job Center staff support - costs for this support is direct charged to Wagner-Peyser as the sole benefiting program ■ One-Stop public access support - costs are allocated to benefiting programs based on clients served as a part of the Workforce Innovation and Opportunity Act (WIOA) One-Stop Infrastructure Funding Agreement (IFA). ☐ Brown - includes costs for direct computer support to the Disability Determination (DD) component. These costs are charged to DD as the sole benefiting program. ☐ Green - includes costs for direct database support to the Unemployment Insurance (UI) program. These costs are charged to UI as the sole benefiting program. ☐ White - includes costs for programming work on projects for maintenance or enhancement of specific systems and therefore is directly charged to the benefiting programs. ☐ Grey - includes costs for systems security planning, research, training, and other similar support provided to the programmers in the "white" category. These costs are allocated to the projects and systems worked on by the "white" team programmers based on their collective YTD personal services.

Labor Standards and Safety, Occupational Safety and Health (OSH)

OSH is comprised of two programs enforcement and consultation provided to both public and private employers. These programs are funded by federal grants, 23G and 21D with a state match requirement. The 23G grant provides 50 percent federal funds with a 50 percent state match, and the 21D grant provides 90 percent federal funds with a 10 percent state match.

Personal services costs of staff benefiting these programs are comprised of three sets of employees: direct program staff, division management staff, and clerical support staff. OSH direct program staff enforcement activities are charged to 23G with required the state match. OSH direct program staff consultation activities are charged to 23G for public sites and 21D for private sites with required state match. Consultation staff time is allocated to these grants based

on the relative percentage of public to private consultation visits on the annual Alaska OSH Evaluation Report.

Management staff costs are pooled and distributed based on YTD personal services of the direct program staff, but coded to the administration category under the grant. Clerical staff pooled costs are allocated based on YTD personal services of the direct program and management staff.

Statewide Cost Allocation Plan (SWCAP) – Core Services

Appendix F provides a copy of the SWCAP. Costs in the SWCAP are common to all state agencies and are detailed and approved annually by the US Department of Health and Human Services (USDHHS) and are listed in Section I and II on the SWCAP Cost Allocation Agreement.

SWCAP Section I – Allocated Costs

Some costs, as detailed in Section I, are in the SWCAP but are not billed to agencies. The department share of those costs is included in the indirect cost pool as a statewide cost.

SWCAP Section II – Billed Costs

Costs as detailed in Section II, are billed costs on the SWCAP agreement. Each cost is allocated to all departments, based on the approval of the SWCAP and they are then further allocated or direct charged within the department in the same way unless otherwise noted for that item. In many cases, after these costs are allocated to the component, they are further allocated through that component's Management and Administration allocation, which is based on relative share of YTD personal services costs.

Department of Administration (DOA) - Leasing Services Center and Public Building Fund

For most leases, the cost of leased office and storage space is paid to the lessors by the Department of Administration (DOA). DOA, in turn, bills the agency occupying the space. In addition, a lease administration fee is charged by DOA based on a combination of relative share of lease costs and lease contract action counts. Some of the department's lease costs are for public facilities owned by another state agency. In those cases, the owning agency (most often DOA, the Department of Transportation & Public Facilities, or the Court System) bills the department for the cost of maintenance, etc. as described and approved through the SWCAP. The department, in turn, allocates these costs to the occupying division or component based on their share of occupied space within each lease. Lease costs for space benefiting multiple programs is usually distributed through the division's Management and Administration allocation.

DOA - Risk Management

The Division of Risk Management bills agencies for their share of property, liability, and public official bond insurance that they hold for all state agencies as well as their costs of providing that

service. The overhead and public official bond charges are allocated within the department based on relative share of position count. The charges for property insurance are allocated to the components occupying the property.

DOA - Office of Information Technology

The Office of Information Technology has two types of information services costs

distributed to agencies based on actual usage.

Infrastructure costs - includes End User Productivity Services (telephone and computer support), Collaboration Services, and Secure Network Services. These costs are distributed to agencies based on relative share of FTE positions.
Usage based costs - includes Mainframe Measure of Incremental Service (MICS) costs, telecommunication devices and special user licenses. These costs are

DOA - Central Mail Services

DOA processes mail for all departments of state government. Their services cover incoming mail being sorted and distributed to agencies, as well as printing, mailing and processing of warrants (UI, payroll and general warrants) and other outgoing mail. They collect their costs in the following categories: (1) Basic Service, which includes costs for receiving and sorting incoming U.S. and interagency mail in Juneau, and delivering outgoing mail to the post office; (2) Mailstop Service, which includes costs for delivering mail to and picking up mail from each agency mailstop in Juneau; (3) Postage, which includes postage applied to envelopes, postcards and packages; (4) Inserter Costs, which includes costs for inserting centrally-printed mail such as UI payments and informational mail-outs; (5) Other Direct Costs, which includes billing of special warrant stock or mail-out costs directly to the agency that requests the special stock or mailing; (6) All Other Costs, which includes central mail services' personal services and other costs that are not included in the other categories.

The postage, inserter, and other direct costs categories (3, 4, and 5), are billed to the department and distributed to the department's programs based on actual usage. The basic and mail stop service cost categories (1 and 2) are distributed to the department's programs based on relative share of FTE positions. The all other costs category (6) is distributed to the department's programs based on each program's relative share of the total for the other cost categories (1-5).

DOA - Administrative Systems (IRIS/AKPAY/ALDER)

DOA charges all departments for their share of the cost of running the central administrative systems for accounting, payroll, and data warehouse and reporting. Each department is charged their share based on relative share of transaction posting lines for IRIS FIN; position counts for IRIS HRM and AKPAY, and user counts for ALDER. Effective in FY2019, procurement, financial and payroll are all housed in the IRIS system replacing the AKSAS and AKPAY systems. ALDER is still the data warehouse and the reporting system.

DOA - E-Travel

DOA charges all departments for their share of the travel management contract for all agencies. E-travel rates are billed to agencies with each trip booked through the system.

DOA - Division of Personnel and Labor Relations

DOA provides oversight of some personnel services including timesheet processing, employee pay issues, labor relations, ADA coordination, and other related services. Each agency is billed for their share based on relative share of FTE positions.

Department of Law - Legal Services

The Department of Law bills agencies for the legal services provided based on actual hours spent and the department direct charges these to the benefiting program that used those services.

Division of Legislative Audit - Audit Services

The Legislative Auditor and staff conduct the post-audit function in the budget cycle in accordance with federal OMB Circular 2 CFR 200 Subpart F Audit Requirements, the Constitution of the State of Alaska, and Title 24 of the Alaska Statutes. All audits performed by the division are external audits; that is, they are performed by an auditor who is independent of the executive head of the government unit or agency being audited. The three major types of audits performed are financial compliance (aka Statewide Audit), performance and special audits. The department is charged for some of the cost of these audits, but some costs are not billed to agencies except in a "memo" to identify those amounts that were not billed. The charges are based on hours spent. Performance and special audits are program specific so the department direct charges the amounts for those audits to the benefiting program. The department allocates the amount charged for the statewide audit based on FTE position count. The "memo" billing for the statewide audit that represents charges that were incurred but not billed, are included in the indirect cost pool as a statewide cost.

This concludes the section of the proposal on allocated costs.



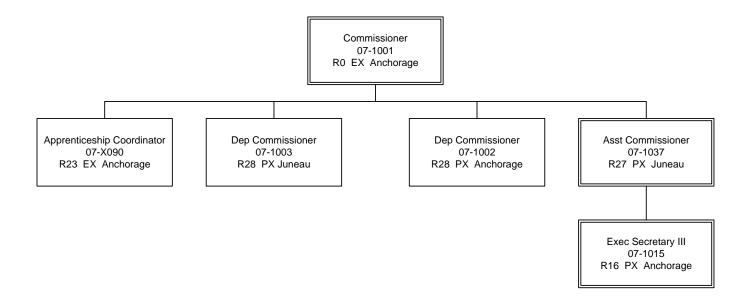
ALASKA DEPARTMENT OF
LABOR AND WORKFORCE DEVELOPMENT

FY2020 ICRP

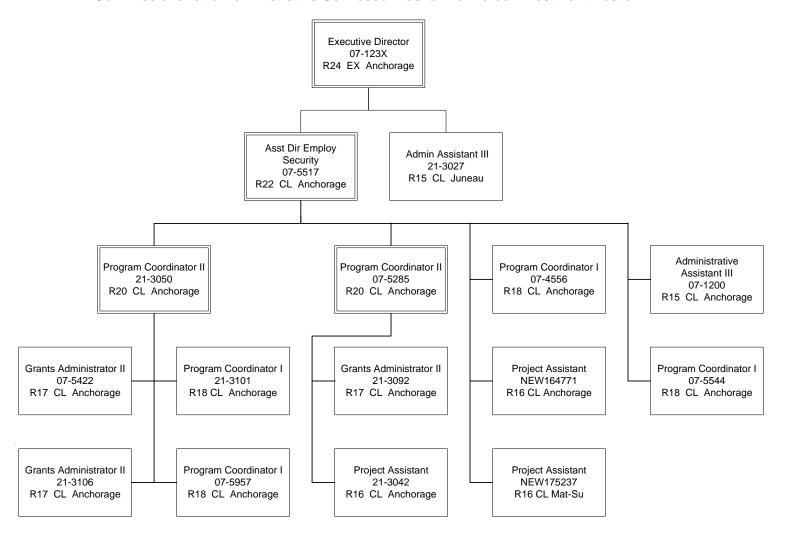
APPENDIX A
FY2020 ORGANIZATION CHARTS



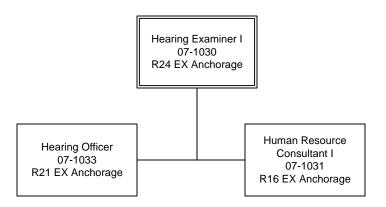
Department of Labor and Workforce Development Office of the Commissioner / Commissioner's Office

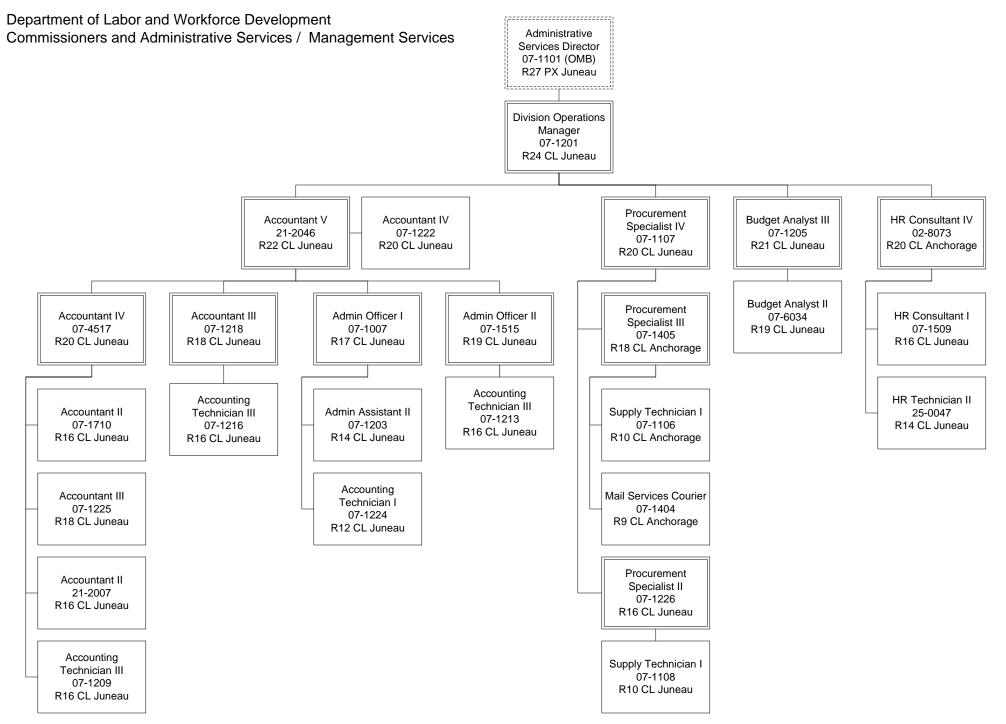


Department of Labor and Workforce Development Commissioner and Administrative Services / Alaska Workforce Investment Board



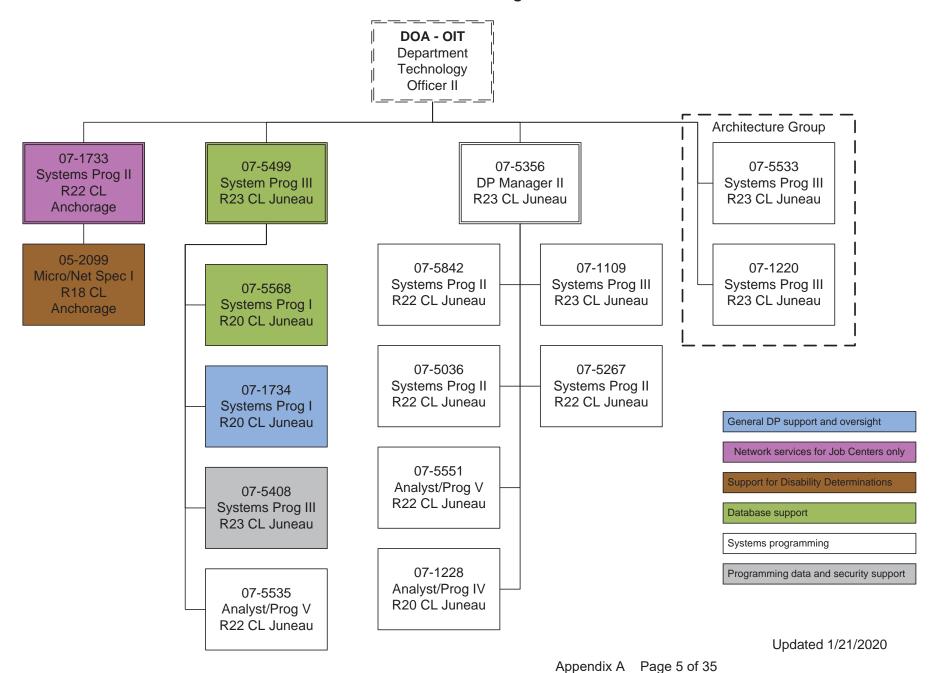
Department of Labor and Workforce Development Commissioner and Administrative Services / Alaska Labor Relations Agency



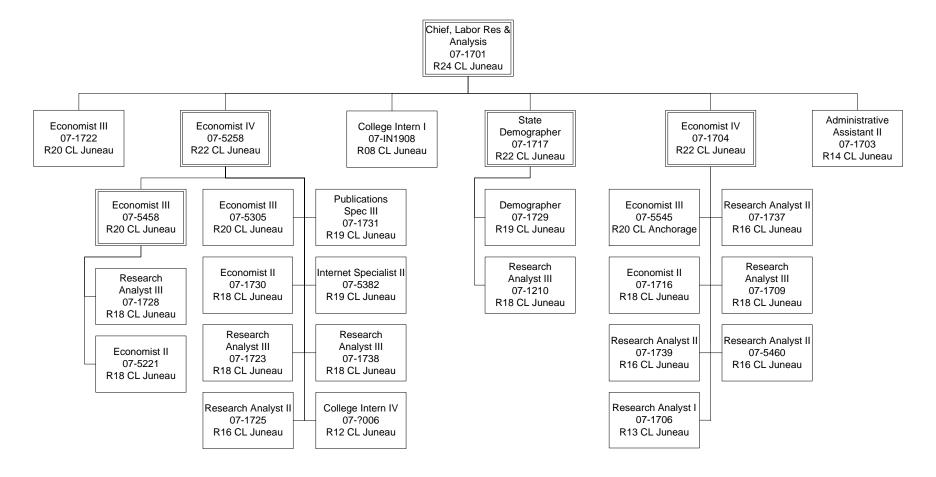


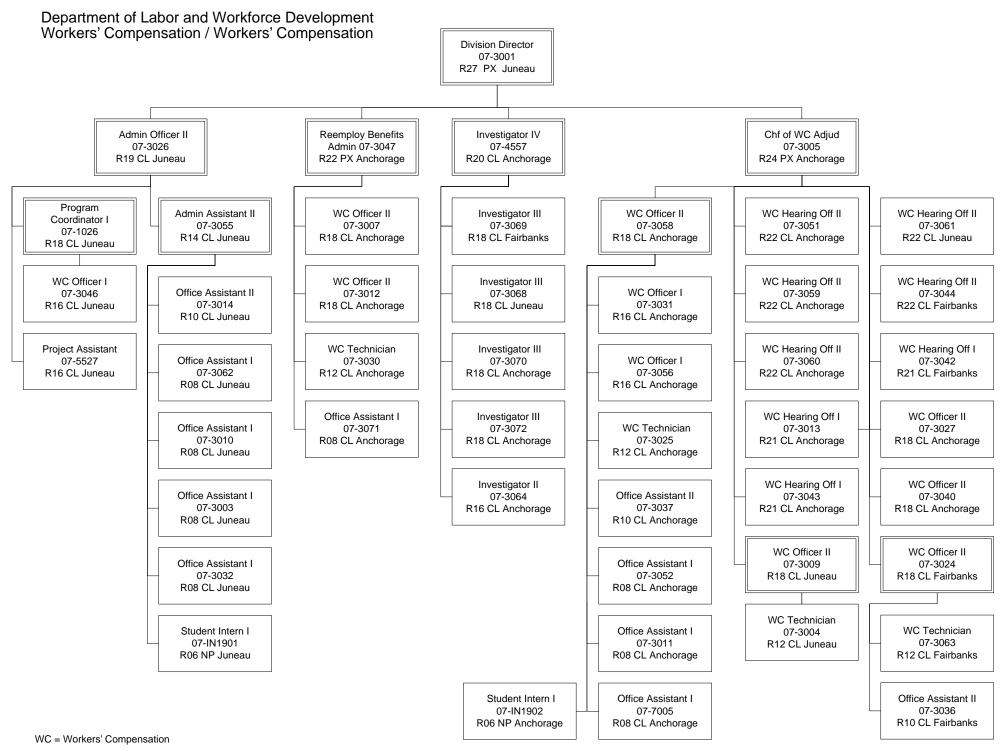
Department of Labor and Workforce Development

Administrative Services Division Data Processing



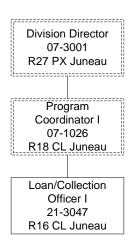
Department of Labor and Workforce Development Commissioner and Administrative Services / Labor Market Information

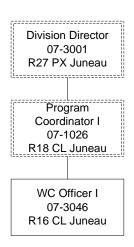


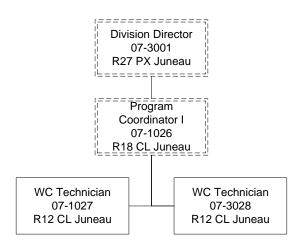


Department of Labor and Workforce Development Workers' Compensation / Workers' Compensation Appeals Commission

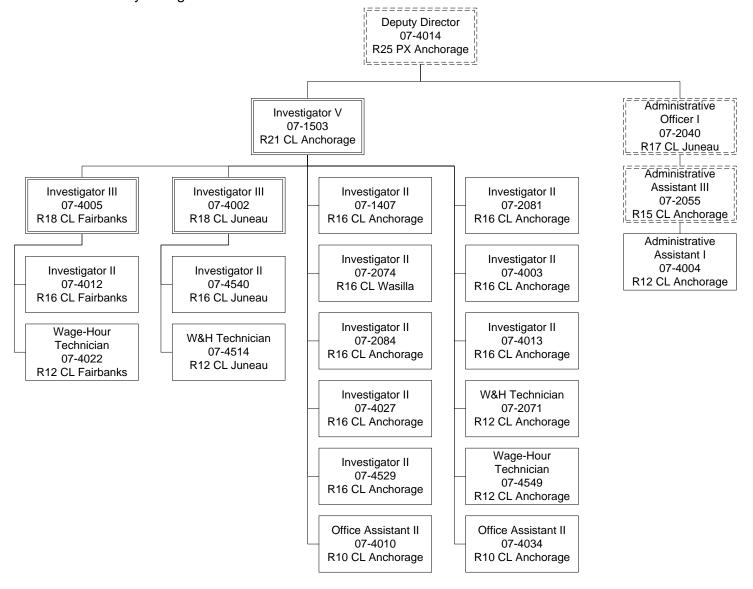


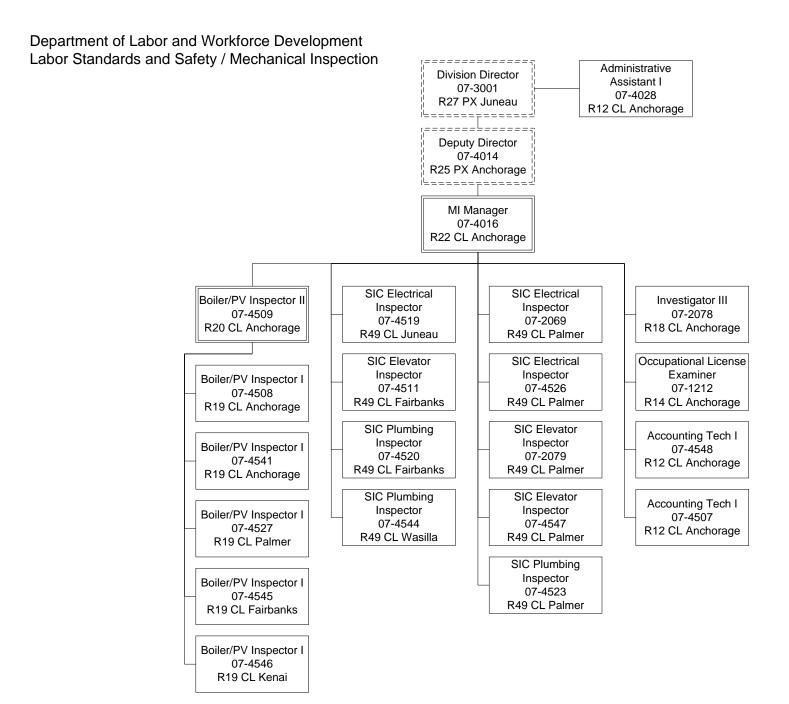


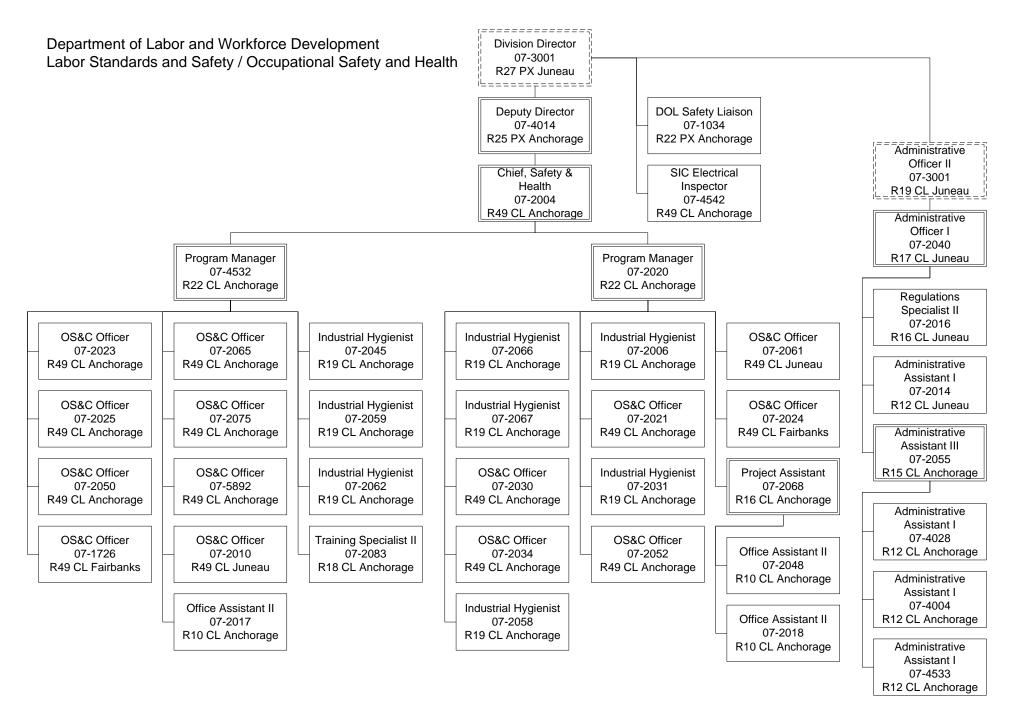





Department of Labor and Workforce Development Labor Standards and Safety / Wage and Hour

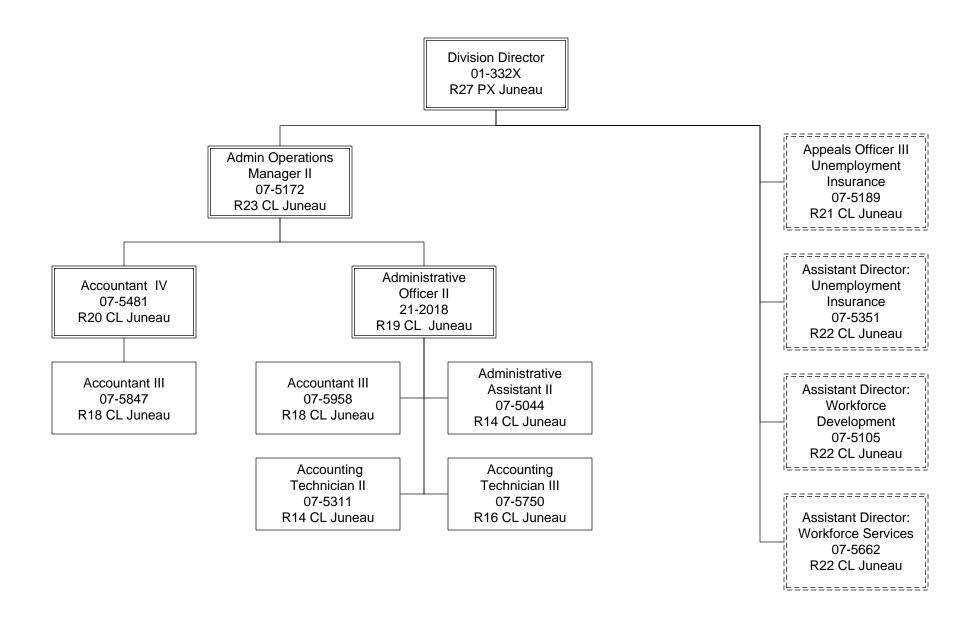


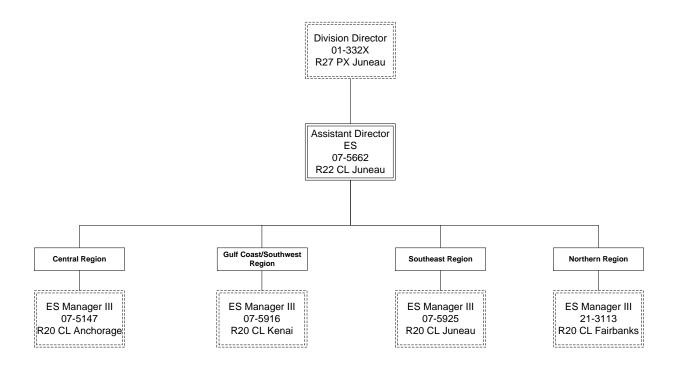


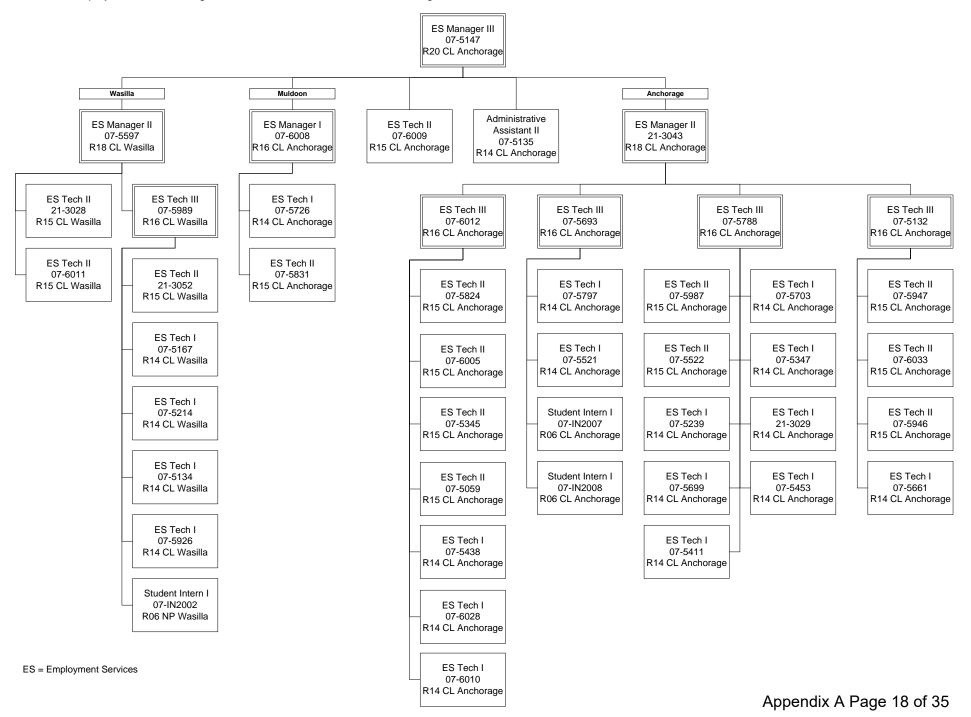


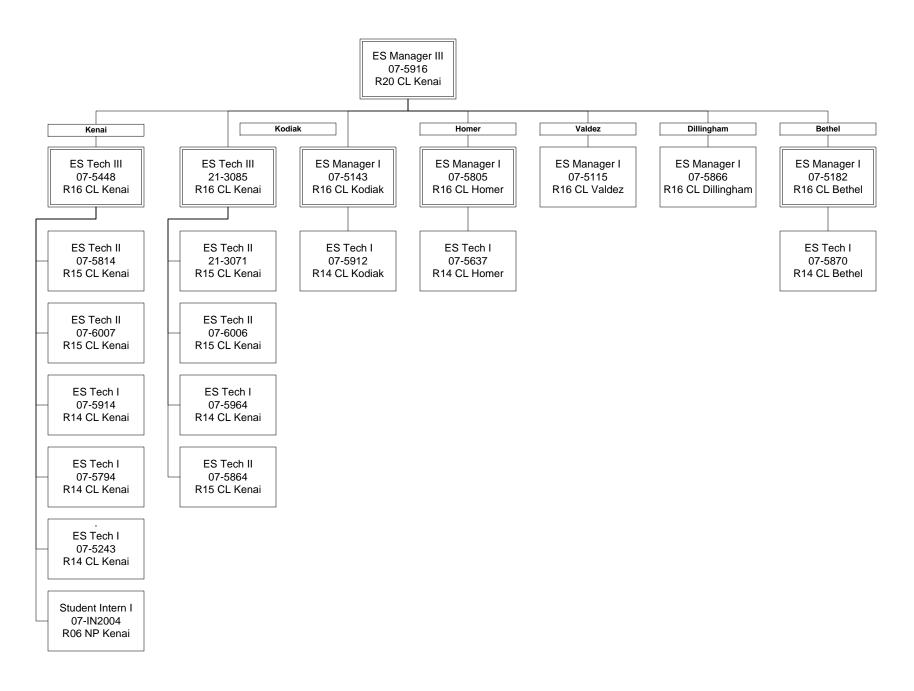
OS&C = Occupational Safety and Compliance



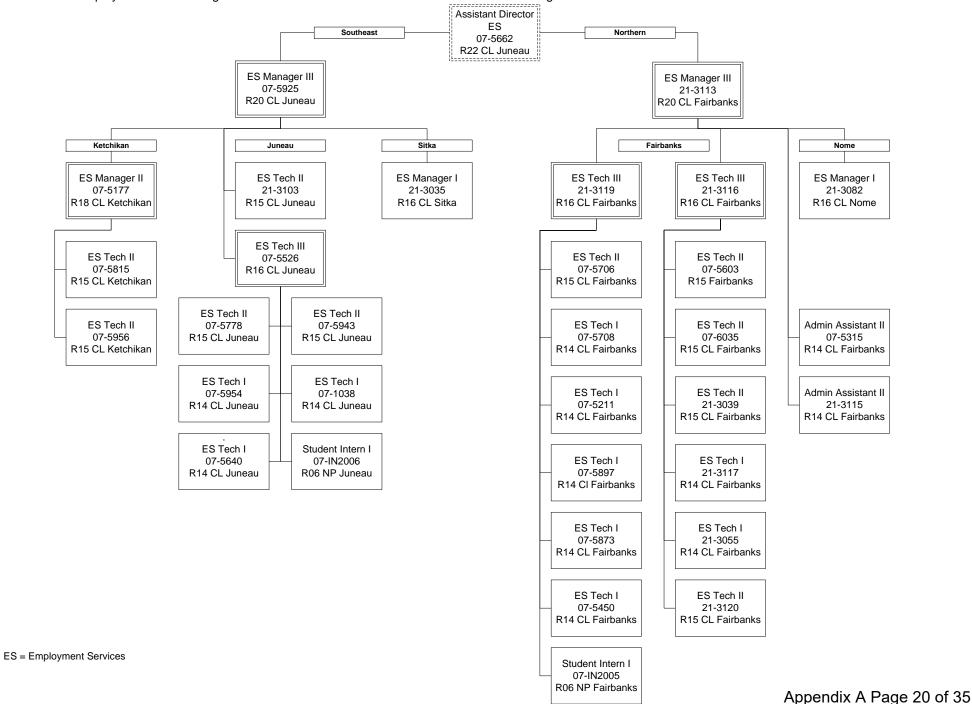




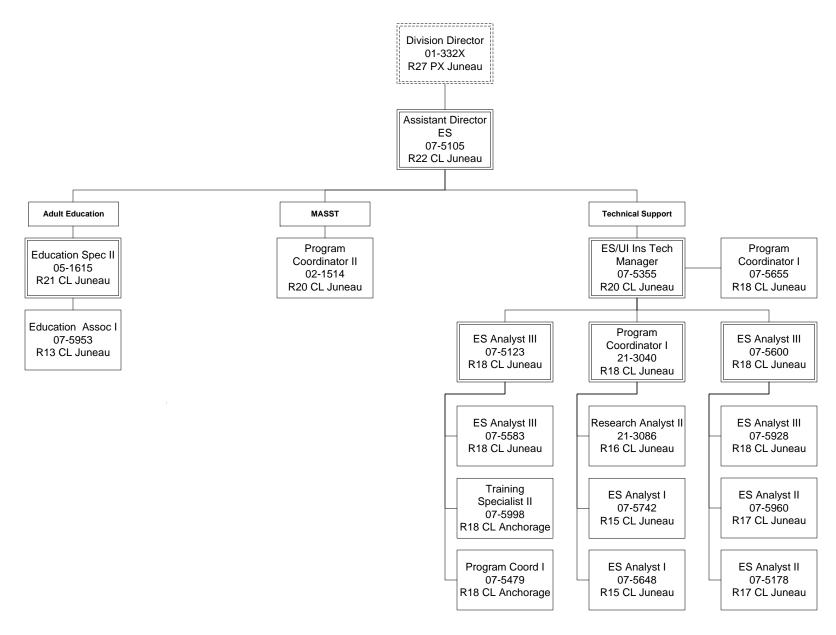


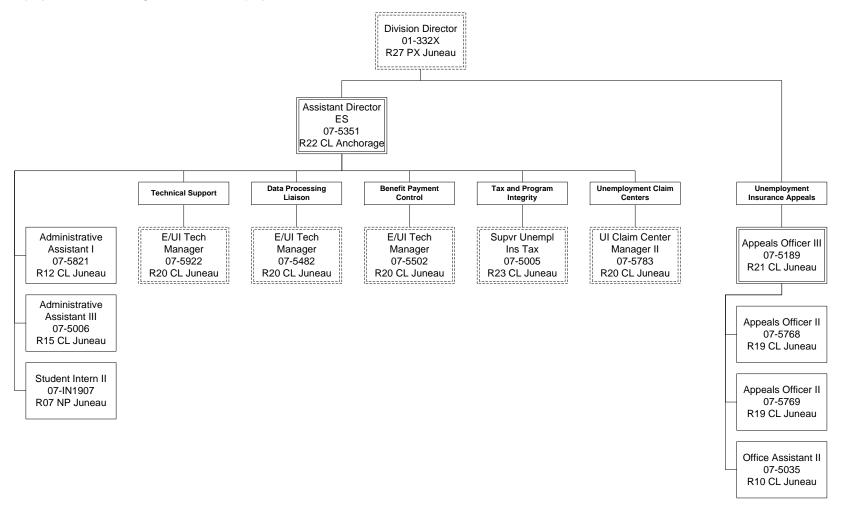


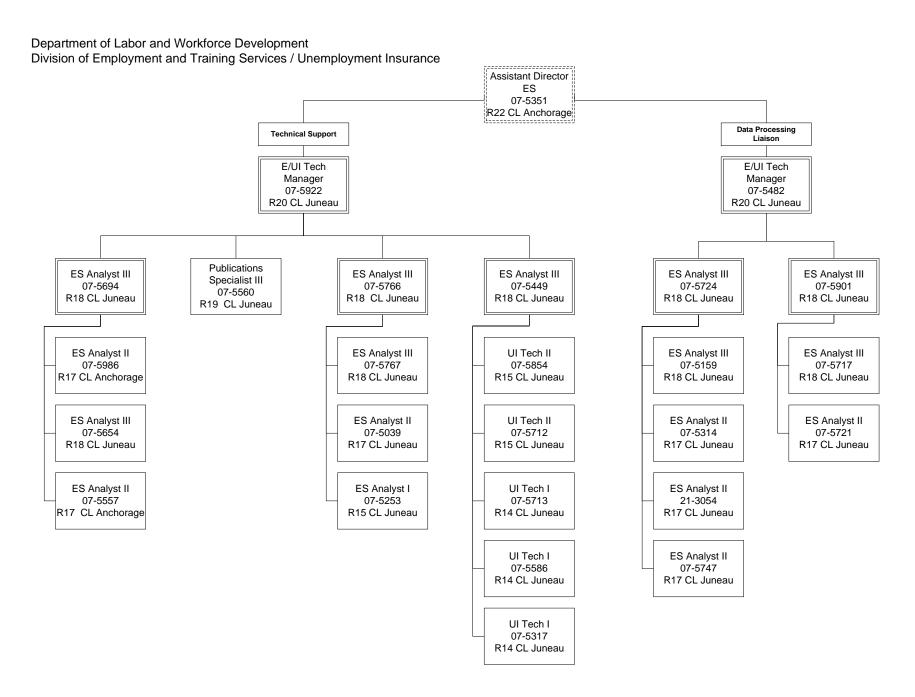
Division of Employment and Training Services / Workforce Services Southeast and Northern Regions

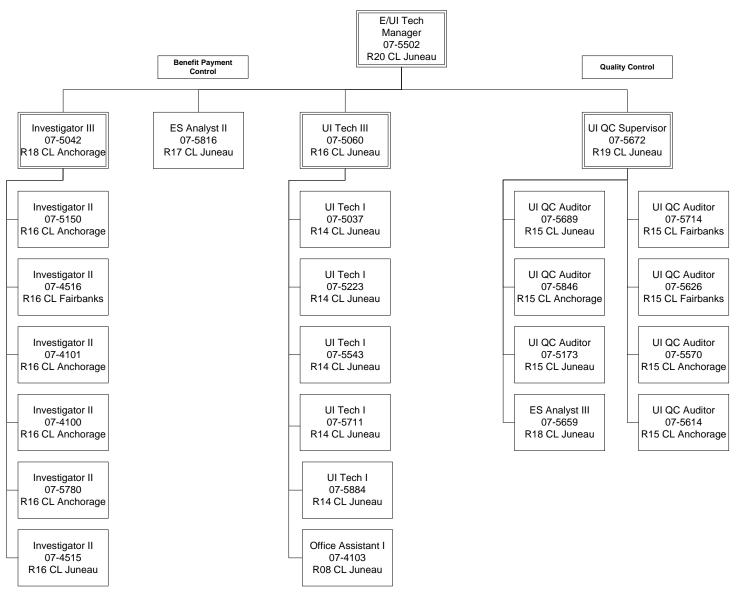


Department of Labor and Workforce Development Division of Employment and Training Services / Workforce Development

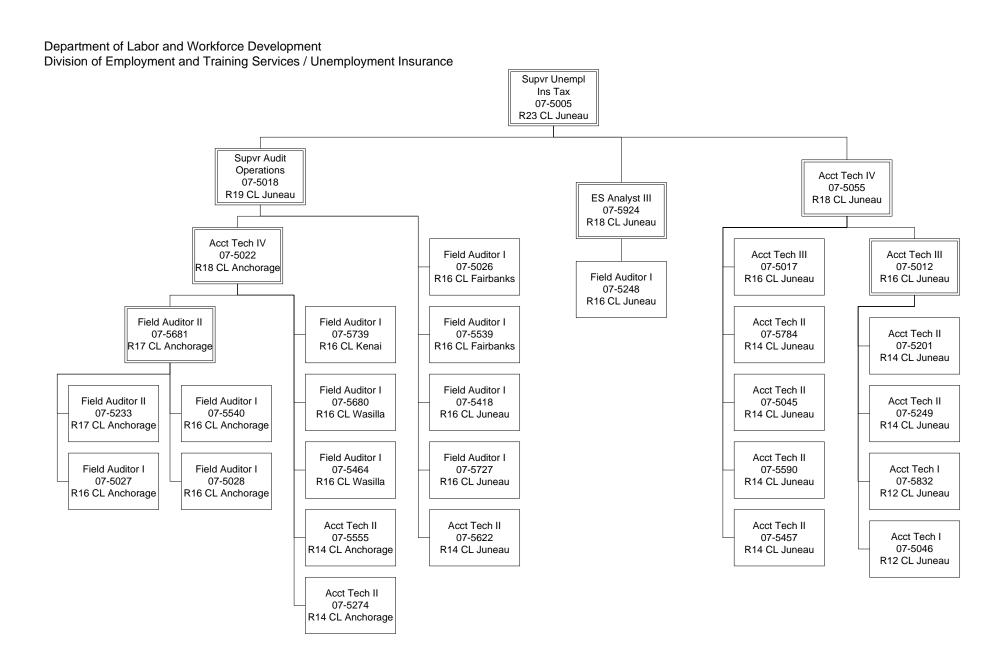


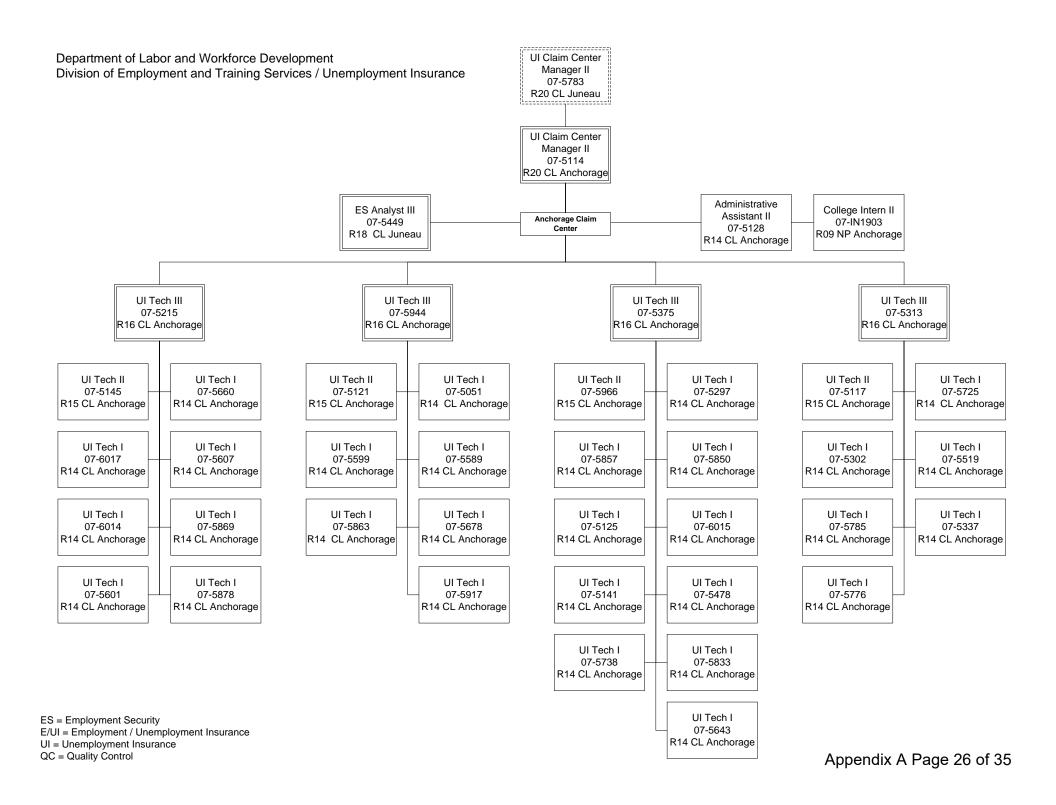


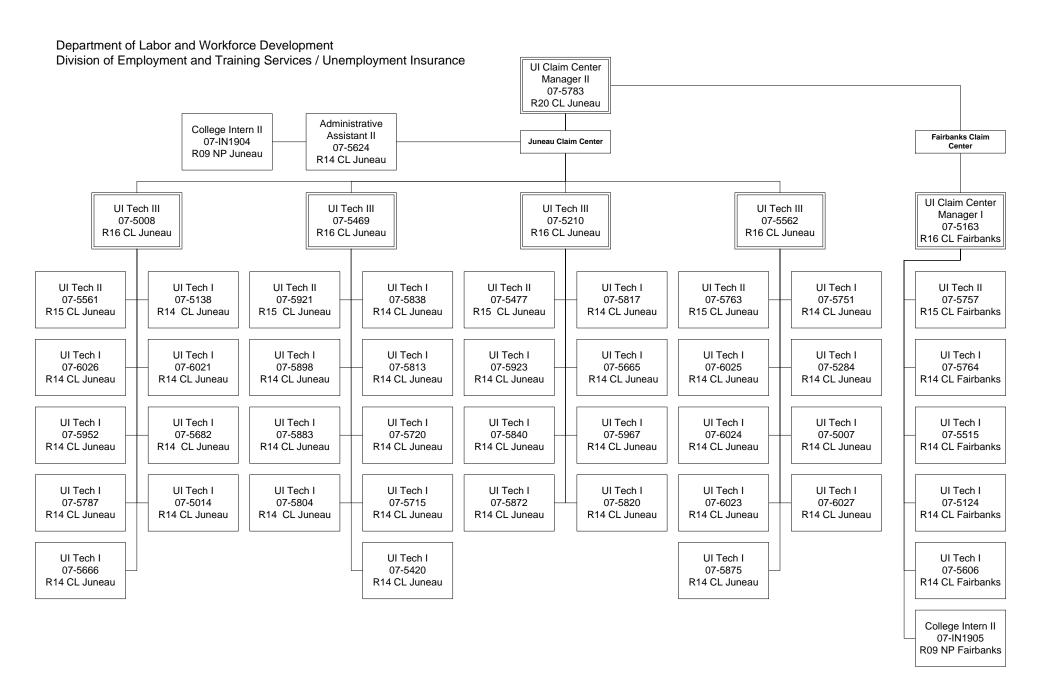


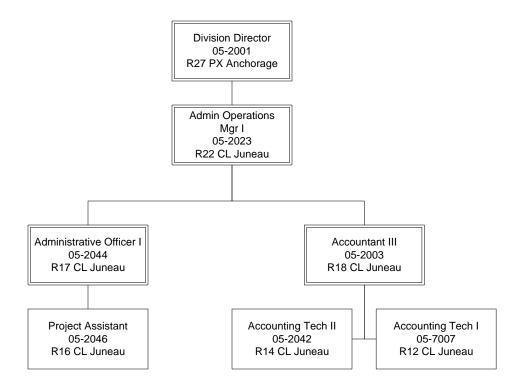


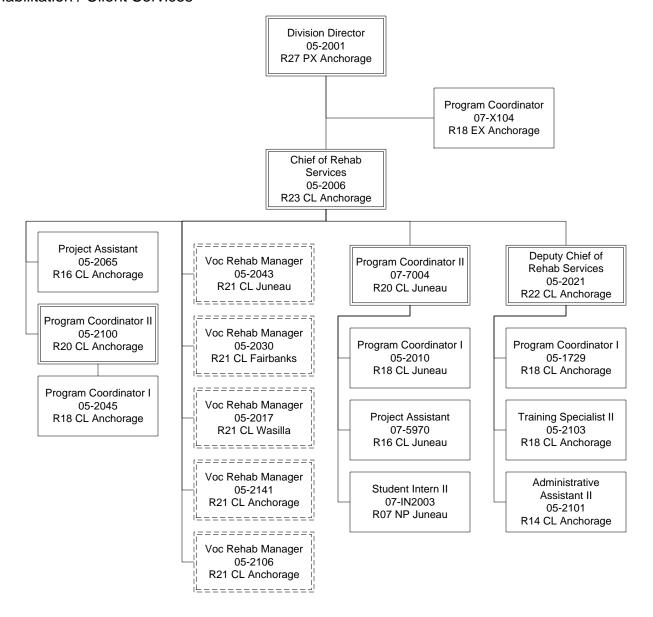
ES = Employment Security
E/UI = Employment / Unemployment Insurance
UI = Unemployment Insurance
QC = Quality Control

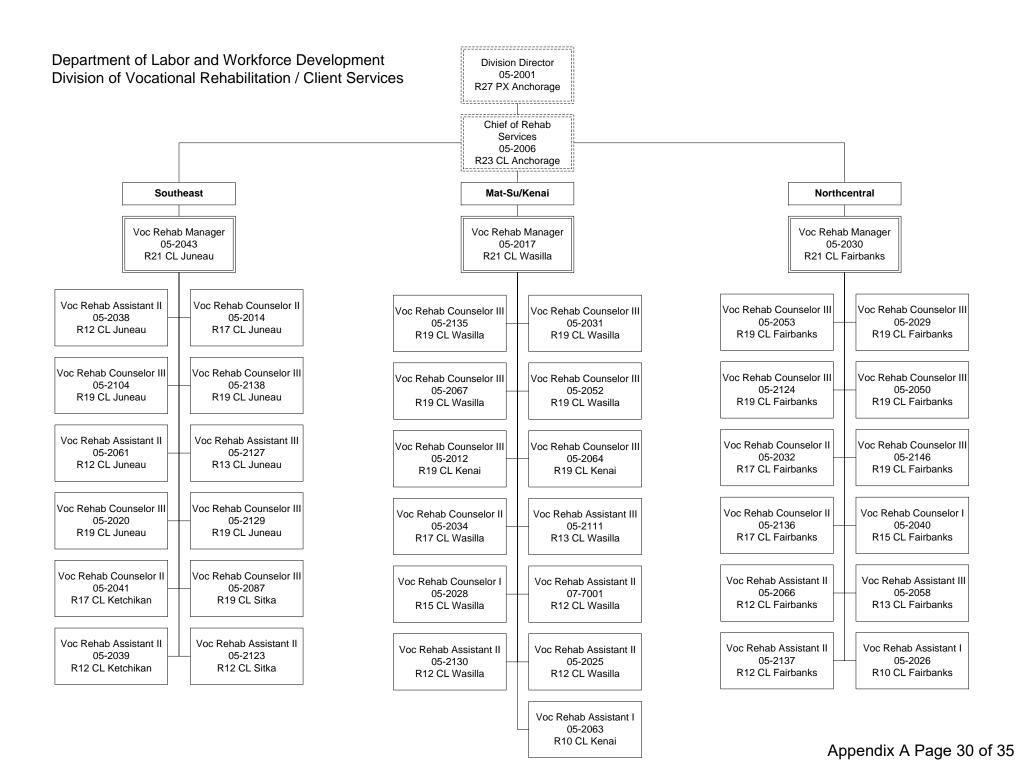


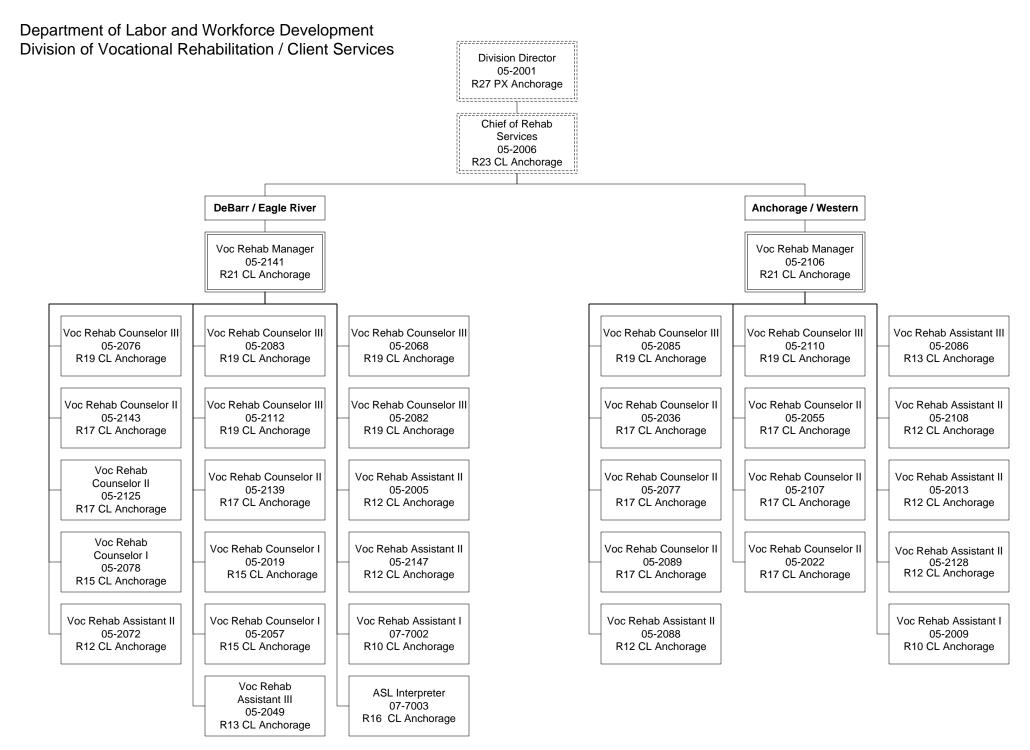


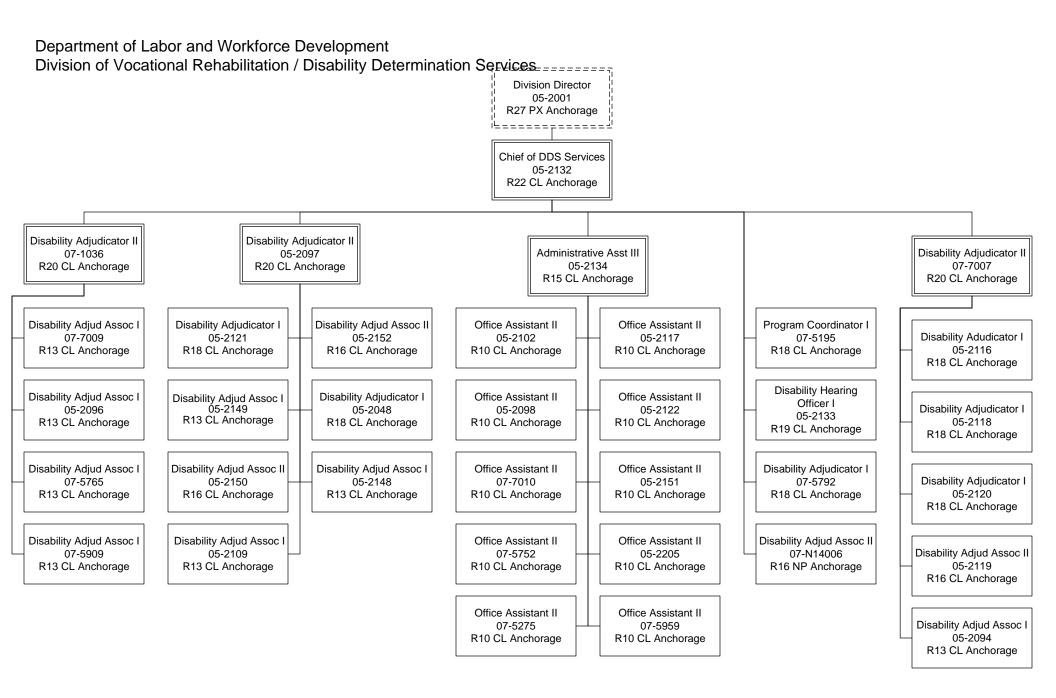


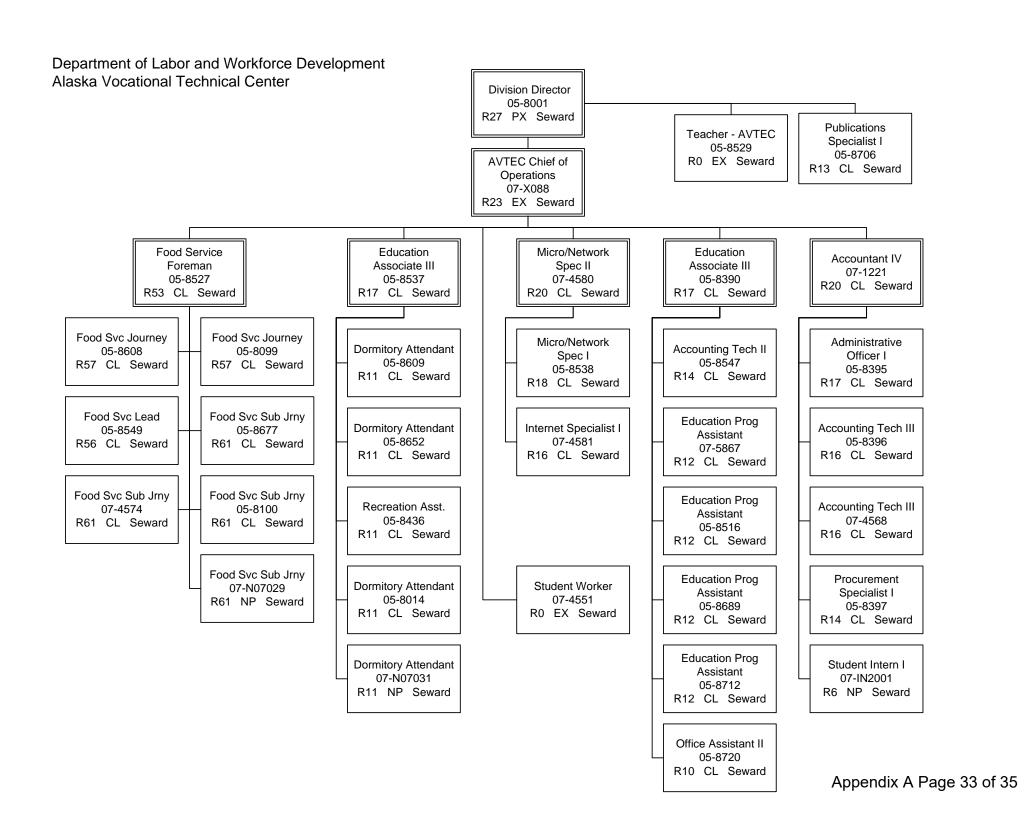


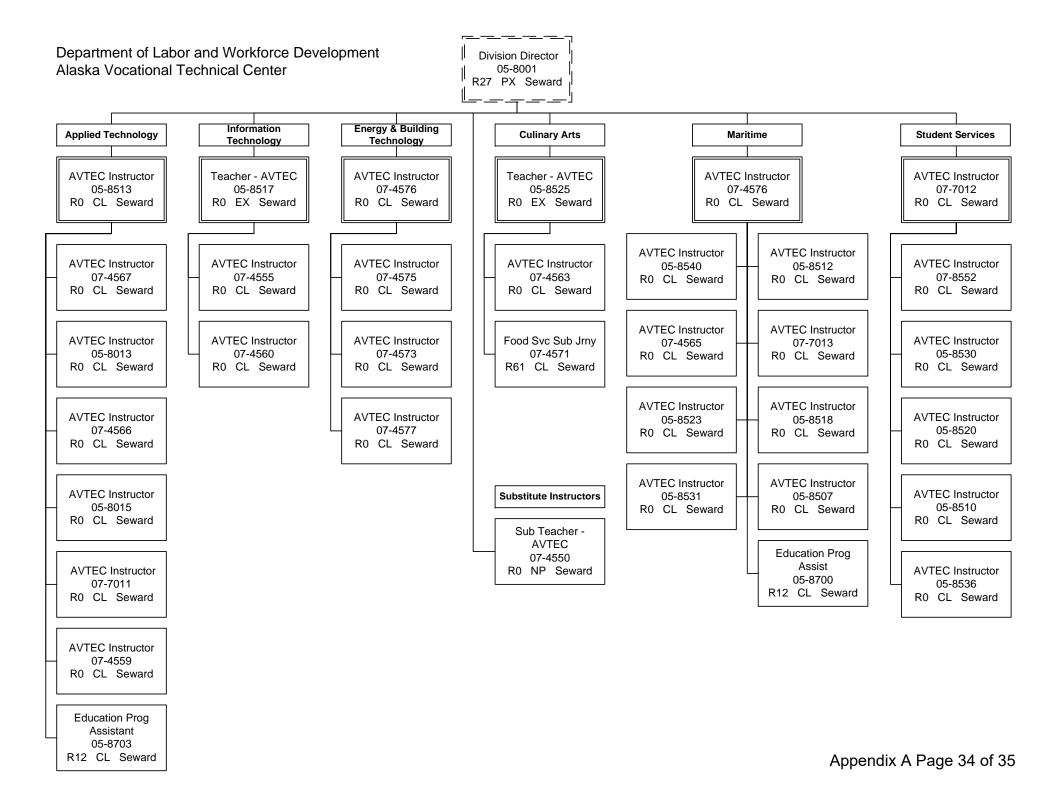


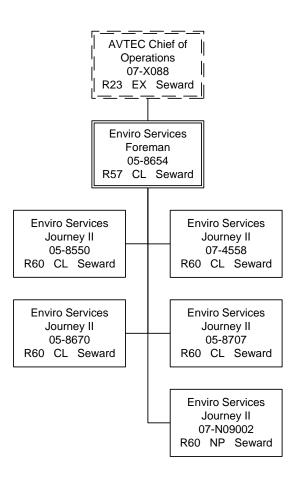














ALASKA DEPARTMENT OF
LABOR AND WORKFORCE DEVELOPMENT

FY2020 ICRP

APPENDIX B1
CHART OF ACCOUNTS



APPENDIX B1 - INDEX

CHART OF ACCOUNTS

IRIS FY2018 Operating and Capital Appropriation Structures	- Appendix B1 - 1
IRIS FY2020 Operating and Capital Appropriation Structures	- Appendix B1 - 2
IRIS Department Major Program, Program & Funding Profile Structure	e - Appendix B1 - 3
IRIS Statewide Object of Expenditure Accounts Structures	- Appendix B1 - 4



Report Name	ST0002 - Appropriation Structure
Report User	216490
Selected Report Date	7/3/2019
Selected Fiscal Years	2018
Selected Department Codes	07
Selected AR Class Codes by FY	All
Selected AR Codes by FY	All
Selected AR Department Codes	All
Selected AR Group Codes by FY	All
Selected AR Type Codes by FY	All

AR Class				AR Category	AR Type		Appropriation	Appropriation	AR Budget	Appropriation
Code	Year	AR Code	Appropriation Name	Code	Code	Code	Classification	Active Flag	Flag	Last Update
CONV	2018	ZCONVAPPN	Conversion	CONV	ZCNV	ZCNV	Regular	Yes	Yes	05/22/2016
CPTL	2018	070027783	AVTEC IT Reappropriation GF	DEVL	B08B	B08B	Continuing	Yes	Yes	05/22/2016
CPTL	2018	070080130	Business Services Management Information GF	DEVL	B08A	B08A	Continuing	No	Yes	08/27/2018
CPTL	2018	070100160	Worker^s Compensation Network Upgrade and Rewrite WSCAA	HHS	B10A	B10A	Continuing	No	Yes	08/27/2018
CPTL	2018	070110131	AVTEC Medium and Heavy Duty Truck Training Equipment GFM	EDUC	B11A	B11A	Continuing	No	Yes	05/14/2017
CPTL	2018	070110150	AVTEC Medium and Heavy Duty Truck Training Equipment FED	EDUC	B11A	B11A	Continuing	No	Yes	05/14/2017
CPTL	2018	070110350	AVTEC Culinary Acdmy Equip, Cafeteria, Remodel, Dem FED	DEVL	B11C	B11C	Continuing	No	Yes	05/14/2017
CPTL	2018	070110430	AVTEC Alternative Energy Training Facility Expansion GF	EDUC	B11D	B11D	Continuing	No	Yes	05/14/2017
CPTL	2018	070130130	Deferred Maintenance, Renewal, Repair & Equipment - AVTEC GF	DEVL	B13A	B13A	Continuing	No	Yes	05/14/2017
CPTL	2018	070130330	Third Avenue Dormitory Replacement GF	DEVL	B13C	B13C	Continuing	No	Yes	08/27/2018
CPTL	2018	070130530	Job Center Computer Replacements GF	DEVL	B13E	B13E	Continuing	No	Yes	05/14/2017
CPTL	2018	070140130	AVTEC Deferred Maintenance, Renewal, Repair and Equip GF	EDUC	B14A	B14A	Continuing	Yes	Yes	05/22/2016
CPTL	2018	070140230	AVTEC Heavy Equip Shop/Diesel&Pipe Welding Rel-Ph 1/3 GF	EDUC	B14B	B14B	Continuing	Yes	Yes	05/22/2016
CPTL	2018	070170130	AVTEC Deferred Maint,Renewal,Repair & Equip SUP17 Sec5 GF	EDUC	B17E	B17E	Continuing	Yes	Yes	08/17/2017
CPTL	2018	070170230	AVTEC Deferred Maint, Rnwl, Reoair and Equip SUP17 Sec17 GF	EDUC	B17F	B17F	Supplemental	Yes	Yes	08/25/2017
CPTL	2018	070170330	DO NOT USE	EDUC	B17F	B17F	Continuing	No	Yes	08/31/2017
CPTL	2018	070428510	CNV Unemployment Insurance Allocation	DEVL	ZCNV	ZCNV	Regular	No	Yes	05/14/2017
CPTL	2018	070428621	CNV Alaska Vocational Technical Education Center Regular	EDUC	ZCNV	ZCNV	Regular	No	Yes	05/14/2017
CPTL	2018	070928501	CNV Employment & Training Services Regular	DEVL	ZCNV	ZCNV	Regular	No	Yes	05/14/2017

	AR			AR					AR	
AR Class Code	Fiscal Year	AR Code	Appropriation Name	Category Code	AR Type Code	AR Group Code	Appropriation Classification	Appropriation Active Flag	Budget Flag	Appropriation Last Update
CPTL	2018	071228711	CNV Alaska Vocational Technical Cntr Regular	EDUC	ZCNV	ZCNV	Regular	No	Yes	05/14/2017
CPTL	2018	071528100	CNV Commissioner'S Office	GGOV	ZCNV	ZCNV	Regular	No	Yes	05/14/2017
CPTL	2018	071528140	CNV Management Services	GGOV	ZCNV	ZCNV	Regular	No	Yes	05/14/2017
CPTL	2018	071528160	CNV Leasing	GGOV	ZCNV	ZCNV	Regular	No	Yes	05/14/2017
CPTL	2018	071528170	CNV Data Processing	GGOV	ZCNV	ZCNV	Regular	No	Yes	05/14/2017
CPTL	2018	071528181	CNV Labor Market Information Regular Funding	DEVL	ZCNV	ZCNV	Regular	No	Yes	04/20/2018
CPTL	2018	071528211	CNV Client Services Regular	DEVL	ZCNV	ZCNV	Regular	No	Yes	05/14/2017
CPTL	2018	071528216	CNV State Small Business Enterprise	DEVL	ZCNV	ZCNV	Regular	No	Yes	05/14/2017
CPTL	2018	071528217	CNV Randolph Shepard Federal	DEVL	ZCNV	ZCNV	Regular	No	Yes	05/14/2017
CPTL	2018	071528230	CNV Independent Living Rehabilitation	HHS	ZCNV	ZCNV	Regular	No	Yes	05/14/2017
CPTL	2018	071528240	CNV Disability Determination	HHS	ZCNV	ZCNV	Regular	Yes	Yes	05/22/2016
CPTL	2018	071528250	CNV Special Projects	HHS	ZCNV	ZCNV	Regular	No	Yes	05/14/2017
PTL	2018	071528421	CNV Occupational Safety & Health Regular	PPRO	ZCNV	ZCNV	Regular	No	Yes	05/14/2017
CPTL	2018	071528501	CNV Employment & Training Services Regular	DEVL	ZCNV	ZCNV	Regular	No	Yes	05/14/2017
CPTL	2018	071528511	CNV Unemployment Insurance Regular	DEVL	ZCNV	ZCNV	Regular	No	Yes	05/14/2017
CPTL	2018	071528560	CNV Adult Basic Education	DEVL	ZCNV	ZCNV	Regular	No	Yes	05/14/2017
CPTL	2018	071528611	CNV Business Partnership Regular	DEVL	ZCNV	ZCNV	Regular	No	Yes	05/14/2017
CPTL	2018	071528711	CNV Alaska Vocational Technical Cntr Regular	EDUC	ZCNV	ZCNV	Regular	No	Yes	05/14/2017
CPTL	2018	071528720	CNV Avtec Facilities Maintenance	GGOV	ZCNV	ZCNV	Regular	Yes	Yes	05/22/2016
PTL	2018	075109065	Employment Training Security Training & Building TBF	DEVL	B7ME	В7МЕ	Multi-Year	No	Yes	05/14/2017
PTL	2018	079150130	Deferred Maintenance, Renewal, Repair & Equipment - AVTEC GF	EDUC	B15A	B15A	Continuing	Yes	Yes	05/22/2016
PTL	2018	079150230	Heavy Equipment Shop/Diesel Shop/Pipe Welding Reloc Ph2 GF	EDUC	B15B	B15B	Continuing	Yes	Yes	05/22/2016
PTL	2018	079150330	Employment & Training Services Public Access Network GF	DEVL	B15C	B15C	Continuing	Yes	Yes	05/22/2016
CPTL	2018	07RS01821	AVTEC Statewide Deferred Maintenance CIP IA	EDUC	B18A	BUBC	Supplemental	Yes	Yes	10/12/2017
PTL	2018	07RS27751	Facilities Maintenance Unbudgeted Capitl	EDUC	B751	BUBC	Supplemental	No	Yes	05/14/2017
CPTL	2018	07RS27753	DBP WIPS Project	DEVL	B753	BUBC	Supplemental	No	Yes	05/14/2017
CPTL	2018	07RS27756	Workers^ Compensation .Net Upgrade And	HHS	B756	BUBC	Supplemental	Yes	Yes	04/11/2018
CPTL	2018	07RS27796	Alaska Housing Market IndicatoRS-Capital	DEVL	B796	BUBC	Supplemental	No	Yes	05/14/2017
CPTL	2018	07RS27799	Management Services Indirect for Unbudgeted CIP RSA's	GGOV	B799	BUBC	Supplemental	No	Yes	05/14/2017
CPTL	2018	07RS60076	SFY 2016 Alaska Housing Market Indicators CIP IA	DEVL	B16D	BUBC	Supplemental	No	Yes	05/14/2017

	AR			AR					AR	
AR Class Code	Fiscal Year	AR Code	Appropriation Name	Category Code	AR Type Code	AR Group Code	Appropriation Classification	Appropriation Active Flag	Budget Flag	Appropriation Last Update
CPTL	2018	07RS63106	DP WC NET Upgrade Unbudgeted CIP IA	DEVL	B16C	BUBC	Supplemental	No	Yes	05/14/2017
CPTL	2018	07RS67200	AVTEC First Lake Facility Oversight Unbudgeted RS CIP IA	EDUC	B16B	BUBC	Supplemental	No	Yes	05/14/2017
CPTL	2018	07RS67900	AVTEC Salaries for Applied Tech Shop Unbudgeted RS CIP IA	EDUC	B16A	BUBC	Supplemental	No	Yes	05/14/2017
CPTL	2018	07RS71401	Management Services Capital Indirect CIP IA	GGOV	B17D	BUBC	Supplemental	No	Yes	07/18/2017
CPTL	2018	07RS71800	SFY 2017 Alaska Housing Market Indicators CIP IA	DEVL	B17A	BUBC	Supplemental	No	Yes	04/20/2018
CPTL	2018	07RS75510	Virtual Contact Center CIP IA	DEVL	B17C	BUBC	Supplemental	No	Yes	07/12/2017
CPTL	2018	07RS75901	FY17 Mgmt Information System Support - ICM and EGrAMS CIP IA	DEVL	B17B	BUBC	Supplemental	No	Yes	04/20/2018
FUND	2018	07BPC1004	FOA UI Benefit Payment Control Credit Card	GGOV	ZFND	ZFND	Regular	Yes	No	
FUND	2018	07FND1004	FOA Dept of Labor	GGOV	ZFND	ZFND	Regular	Yes	No	
FUND	2018	07FND1031	FOA Second Injury Fund SIF	GGOV	ZFND	ZFND	Regular	Yes	No	04/27/2018
UND	2018	07FND1032	FOA Fishermens Fund FF	GGOV	ZFND	ZFND	Regular	Yes	No	04/27/2018
UND	2018	07FND1049	FOA Training and Building T&B	GGOV	ZFND	ZFND	Regular	Yes	No	04/27/2018
UND	2018	07FND1051	DO NOT USE	GGOV	ZFND	ZFND	Regular	No	No	08/31/2018
UND	2018	07FND1054	FOA State and Training Employment Program STEP	GGOV	ZFND	ZFND	Regular	Yes	No	04/27/2018
UND	2018	07FND1117	FOA Randolph Sheppard Small Business Fund BEP Sheppard	GGOV	ZFND	ZFND	Regular	Yes	No	
UND	2018	07FND1151	FOA Technical Voctional Eduction Program TVEP	GGOV	ZFND	ZFND	Regular	Yes	No	08/06/2018
UND	2018	07FND1157	FOA Worker Safety and Compensation Account WSCAA	GGOV	ZFND	ZFND	Regular	Yes	No	
UND	2018	07FND1172	FOA Building Safety Account BSA	GGOV	ZFND	ZFND	Regular	Yes	No	
UND	2018	07FND1203	FOA Workers Compensation Benefits Guaranty WCBGF	GGOV	ZFND	ZFND	Regular	Yes	No	
UND	2018	07FND1237	FOA Small Business Enterprise Fund BEP Chance	GGOV	ZFND	ZFND	Regular	Yes	No	
UND	2018	07FND3284	FOA Unemployment Compensation Fund UCF	GGOV	ZFND	ZFND	Regular	Yes	No	
UND	2018	07FND3285	FOA AVTEC - MEHS Fund	GGOV	ZFND	ZFND	Regular	Yes	No	
UND	2018	07FND3287	FOA Wage & Hour Trust	GGOV	ZFND	ZFND	Regular	Yes	No	
UND	2018	07FRD1004	FOA UI Fraud Revenue Collection GF Share	GGOV	ZFND	ZFND	Regular	Yes	No	
UND	2018	99999999	Fund Only	FUND	ZFND	ZFND	Regular	Yes	No	05/22/2016
UND	2018	BANKPOOLS	Bank Pools	FUND	ZFND	ZFND	Regular	Yes	No	11/30/2016
UND	2018	PAYRLONLY	Payroll Only	FUND	ZFND	ZFND	Regular	Yes	No	01/04/2017
PER	2018	071100030	Commissioner's Office GF	GGOV	В7СО	В7СА	Regular	Yes	Yes	05/22/2016

	AR			AR					AR	
AR Class Code	Fiscal Year	AR Code	Appropriation Name	Category Code	AR Type Code	AR Group Code	Appropriation Classification	Appropriation Active Flag	Budget Flag	Appropriation Last Update
OPER		071100031	Commissioner's Office GFM	GGOV	В7СО	В7СА	Regular	Yes	Yes	05/22/2016
OPER	2018	071100080	Commissioner's Office IA	GGOV	В7СО	В7СА	Regular	Yes	Yes	05/22/2016
OPER	2018	071120080	Workforce Investment Board IA	GGOV	B7W2	В7СА	Regular	Yes	Yes	05/14/2017
OPER	2018	071200030	AK Labor Relations Agency GF	GGOV	B7AL	В7СА	Regular	Yes	Yes	05/22/2016
OPER	2018	071400030	Management Services GF	GGOV	B7MS	В7СА	Regular	Yes	Yes	05/22/2016
OPER	2018	071400031	Management Services GFM	GGOV	B7MS	В7СА	Regular	Yes	Yes	05/22/2016
OPER	2018	071400050	Management Services FED	GGOV	B7MS	В7СА	Regular	Yes	Yes	05/22/2016
OPER	2018	071400080	Management Services IA	GGOV	B7MS	В7СА	Regular	Yes	Yes	05/22/2016
OPER	2018	071500030	Human Resources GF	GGOV	B7HR	В7СА	Regular	Yes	Yes	05/22/2016
OPER	2018	071600030	Leasing GF	GGOV	B7LE	В7СА	Regular	Yes	Yes	05/22/2016
OPER	2018	071700030	Data Processing GF	GGOV	B7DP	В7СА	Regular	Yes	Yes	05/22/2016
OPER	2018	071700050	Data Processing FED	GGOV	B7DP	В7СА	Regular	Yes	Yes	05/22/2016
OPER	2018	071700080	Data Processing IA	GGOV	B7DP	В7СА	Regular	Yes	Yes	05/22/2016
OPER	2018	071701080	UI SIDES Implementation Unbudgeted IA	DEVL	B7DP	В7СА	Supplemental	Yes	Yes	05/22/2016
OPER	2018	071702080	UI Reemployment Eligibility Assessment Unbudgeted IA	DEVL	B7DP	В7СА	Supplemental	Yes	Yes	05/22/2016
OPER	2018	071703080	UI BARTS Project Unbudgeted IA	DEVL	B7DP	В7СА	Supplemental	Yes	Yes	05/22/2016
OPER	2018	071800030	Labor Market Information GF	DEVL	B7LM	В7СА	Regular	Yes	Yes	05/22/2016
OPER	2018	071800041	Labor Market Information SDPR	DEVL	B7LM	В7СА	Regular	Yes	Yes	05/22/2016
OPER	2018	071800050	Labor Market Information FED	DEVL	B7LM	В7СА	Regular	Yes	Yes	05/22/2016
OPER	2018	071800060	Labor Market Information WSCAA	DEVL	B7LM	В7СА	Regular	Yes	Yes	05/22/2016
OPER	2018	071800080	Labor Market Information IA	DEVL	B7LM	В7СА	Regular	Yes	Yes	05/22/2016
OPER	2018	071800100	Labor Market Information MHTAAR	HHS	B7LM	В7СА	Regular	Yes	Yes	
OPER	2018	073100030	Workers' Compensation GF	HHS	B7WC	B7WC	Regular	Yes	Yes	05/14/2018
OPER	2018	073100060	Workers' Compensation WSCAA	HHS	B7WC	B7WC	Regular	Yes	Yes	05/22/2016
OPER	2018	073200060	Workers' Compensation Appeals Commission WSCAA	HHS	B7WA	B7WC	Regular	Yes	Yes	05/22/2016
OPER	2018	073300061	Workers' Compensation Benefits Guaranty Fund WCBGF	HHS	B7WB	B7WC	Regular	Yes	Yes	05/22/2016
OPER	2018	073400062	Second Injury Fund SIFRA	HHS	B7SF	B7WC	Regular	Yes	Yes	05/22/2016
OPER	2018	073500063	Fishermen's Fund FF	HHS	B7FF	B7WC	Regular	Yes	Yes	05/22/2016
OPER	2018	074200030	Wage and Hour GF	PPRO	B7WH	B7LS	Regular	Yes	Yes	05/22/2016
OPER	2018	074200080	Wage and Hour IA	PPRO	B7WH	B7LS	Regular	Yes	Yes	05/22/2016

	AR			AR					AR	
AR Class Code	Fiscal Year	AR Code	Appropriation Name	Category Code	AR Type Code	AR Group Code	Appropriation Classification	Appropriation Active Flag	Budget Flag	Appropriation Last Update
OPER	2018	074300040	Mechanical Inspection PR	PPRO	В7МІ	B7LS	Regular	Yes	Yes	05/22/2016
OPER	2018	074300064	Mechanical Inspection BSA	PPRO	В7МІ	B7LS	Regular	Yes	Yes	05/22/2016
OPER	2018	074300080	Mechanical Inspection IA	PPRO	В7МІ	B7LS	Regular	Yes	Yes	05/22/2016
OPER	2018	074400030	Occupational Safety and Health GF	PPRO	B7OS	B7LS	Regular	Yes	Yes	05/22/2016
OPER	2018	074400031	Occupational Safety and Health GFM	PPRO	B7OS	B7LS	Regular	Yes	Yes	05/22/2016
OPER	2018	074400040	Occupational Safety and Health PR	PPRO	B7OS	B7LS	Regular	Yes	Yes	05/22/2016
OPER	2018	074400050	Occupational Safety and Health FED	PPRO	B7OS	B7LS	Regular	Yes	Yes	05/22/2016
OPER	2018	074400060	Occupational Safety and Health WSCAA	PPRO	B7OS	B7LS	Regular	Yes	Yes	05/22/2016
OPER	2018	074400080	Occupational Safety and Health IA	PPRO	B7OS	B7LS	Regular	Yes	Yes	05/22/2016
OPER	2018	074500041	Alaska Safety Advisory Council SDPR	PPRO	B7AS	B7LS	Regular	Yes	Yes	05/22/2016
OPER	2018	075100030	Employment and Training Services GF	DEVL	B7ET	B7ES	Regular	Yes	No	05/26/2016
OPER	2018	075100031	Employment and Training Services GFM	DEVL	B7ET	B7ES	Regular	Yes	No	05/26/2016
OPER	2018	075100041	Employment and Training Services SDPR	DEVL	B7ET	B7ES	Regular	Yes	No	05/26/2016
OPER	2018	075100050	Employment and Training Services FED	DEVL	B7ET	B7ES	Regular	Yes	No	05/26/2016
OPER	2018	075100065	Employment and Training Services TBF	DEVL	B7ET	B7ES	Regular	Yes	No	05/26/2016
OPER	2018	075100080	Employment and Training Services IA	DEVL	B7ET	B7ES	Regular	Yes	No	05/26/2016
OPER	2018	075101080	WIOA Adult for Merged Staff Unbudgeted IA	DEVL	B7ET	B7ES	Supplemental	Yes	Yes	05/22/2016
OPER	2018	075102080	WIOA DW & RR for Merged Staff Unbudgeted IA	DEVL	B7ET	B7ES	Supplemental	Yes	Yes	05/22/2016
OPER	2018	075103080	WIOA Anchorage Youth for Merged Staff Unbudgeted IA	DEVL	B7ET	B7ES	Supplemental	Yes	Yes	05/22/2016
OPER	2018	075110050	Employment and Training Services Administration FED	DEVL	В7ЕА	B7ET	Regular	Yes	Yes	05/31/2016
OPER	2018	075110080	Employment and Training Services Administration IA	DEVL	В7ЕА	B7ET	Regular	Yes	Yes	05/31/2016
OPER	2018	075200040	Unemployment Insurance PR	DEVL	B7UI	B7ES	Regular	Yes	No	05/26/2016
OPER	2018	075200050	Unemployment Insurance FED	DEVL	B7UI	B7ES	Regular	Yes	No	05/26/2016
OPER	2018	075200066	Unemployment Insurance STEP	DEVL	B7UI	B7ES	Regular	Yes	No	05/26/2016
OPER	2018	075200067	Unemployment Insurance TVEP	DEVL	B7UI	B7ES	Regular	Yes	No	05/26/2016
OPER	2018	075200080	Unemployment Insurance IA	DEVL	B7UI	B7ES	Regular	Yes	No	05/26/2016
OPER	2018	075300041	Workforce Services SDPR	DEVL	B7WS	B7ET	Regular	Yes	Yes	05/31/2016
OPER	2018	075300050	Workforce Services Fed	DEVL	B7WS	B7ET	Regular	Yes	Yes	05/31/2016
OPER	2018	075300065	Workforce Services TBF	DEVL	B7WS	B7ET	Regular	Yes	Yes	05/31/2016
OPER	2018	075300080	Workforce Services IA	DEVL	B7WS	B7ET	Regular	Yes	Yes	05/31/2016

	AR			AR					AR	
AR Class Code	Fiscal Year	AR Code	Appropriation Name	Category Code	AR Type Code	AR Group Code	Appropriation Classification	Appropriation Active Flag	Budget Flag	Appropriation Last Update
OPER	2018	075300100	Workforce Services MTHAAR	HHS	B7WS	B7ET	Regular	Yes	Yes	06/02/2017
OPER	2018	075400031	Adult Basic Education GFM	DEVL	B7AB	B7ES	Regular	Yes	Yes	05/22/2016
OPER	2018	075400050	Adult Basic Education FED	DEVL	B7AB	B7ES	Regular	Yes	Yes	05/22/2016
OPER	2018	075500030	Workforce Development GF	DEVL	B7WD	B7ET	Regular	Yes	Yes	05/31/2016
OPER	2018	075500031	Workforce Development GFM	DEVL	B7WD	B7ET	Regular	Yes	Yes	05/31/2016
OPER	2018	075500050	Workforce Development Fed	DEVL	B7WD	B7ET	Regular	Yes	Yes	05/31/2016
OPER	2018	075500066	Workforce Development STEP	DEVL	B7WD	B7ET	Regular	Yes	Yes	05/31/2016
OPER	2018	075500067	Workforce Development TVEP	DEVL	B7WD	B7ET	Regular	Yes	Yes	05/31/2016
OPER	2018	075500080	Workforce Development IA	DEVL	B7WD	B7ET	Regular	Yes	Yes	05/31/2016
OPER	2018	075700040	Unemployment Insurance PR	DEVL	B7U2	B7ET	Regular	Yes	Yes	05/14/2017
OPER	2018	075700050	Unemployment Insurance FED	DEVL	B7U2	B7ET	Regular	Yes	Yes	06/06/2017
OPER	2018	075700066	Unemployment Insurance STEP	DEVL	B7U2	B7ET	Regular	Yes	Yes	06/06/2017
OPER	2018	075700067	Unemployment Insurance TVEP	DEVL	B7U2	B7ET	Regular	Yes	Yes	05/14/2017
OPER	2018	075700080	Unemployment Insurance IA	DEVL	B7U2	B7ET	Regular	Yes	Yes	05/14/2017
OPER	2018	076100080	Workforce Investment Board IA	GGOV	B7WI	B7BP	Regular	Yes	Yes	05/14/2017
OPER	2018	076200030	Business Services GF	DEVL	В7ВР	B7BP	Regular	Yes	No	05/27/2016
OPER	2018	076200050	Business Services FED	DEVL	В7ВР	B7BP	Regular	Yes	Yes	11/17/2016
OPER	2018	076200066	Business Services STEP	DEVL	В7ВР	B7BP	Regular	Yes	No	05/27/2016
OPER	2018	076200067	Business Services TVEP	DEVL	В7ВР	B7BP	Regular	Yes	No	05/27/2016
OPER	2018	076200080	Business Services IA	DEVL	В7ВР	B7BP	Regular	Yes	No	05/27/2016
OPER	2018	076300030	Alaska Technical Center (Kotzebue) GF	EDUC	B7AT	B7BP	Regular	Yes	No	05/27/2016
OPER	2018	076300067	Alaska Technical Center (Kotzebue) TVEP	EDUC	B7AT	B7BP	Regular	Yes	No	05/27/2016
OPER	2018	076400030	Southwest Alaska Vocational & Education Center Ops Grant GF	EDUC	B7SA	B7BP	Regular	Yes	No	05/27/2016
OPER	2018	076400067	Southwest Alaska Vocational & Educ. Cntr Ops Grant TVEP	EDUC	B7SA	B7BP	Regular	Yes	No	05/27/2016
OPER	2018	076500067	YUUT Elitnaurviat People's Learning Cntr Ops Grnt TVEP	EDUC	B7YU	B7BP	Regular	Yes	No	05/27/2016
OPER	2018	076600030	Northwest Alaska Career and Technical Center GF	EDUC	B7NA	B7BP	Regular	Yes	No	05/27/2016
OPER	2018	076600067	Northwest Alaska Career and Technical Center TVEP	EDUC	B7NA	B7BP	Regular	Yes	No	05/27/2016
OPER	2018	076700067	Partners for Progress in Delta TVEP	EDUC	B7PP	B7BP	Regular	Yes	No	05/27/2016
OPER	2018	076800067	Amundsen Educational Center TVEP	EDUC	B7AE	B7BP	Regular	Yes	No	05/27/2016
OPER	2018	076900030	Construction Academy Training GF	EDUC	В7СА	B7BP	Regular	Yes	Yes	10/31/2016

	AR			AR					AR	
AR Class Code	Fiscal Year	AR Code	Appropriation Name	Category Code	AR Type Code	AR Group Code	Appropriation Classification	Appropriation Active Flag	Budget Flag	Appropriation Last Update
OPER	2018	076900067	Ilisagvik College TVEP	EDUC	B7IC	B7BP	Regular	Yes	No	05/27/2016
OPER	2018	077100030	Vocational Rehabilitation Adm GF	DEVL	B7VR	B7VR	Regular	Yes	Yes	05/22/2016
OPER	2018	077100032	Vocational Rehabilitation Adm GFMH	DEVL	B7VR	B7VR	Regular	Yes	Yes	05/22/2016
OPER	2018	077100050	Vocational Rehabilitation Administration FED	DEVL	B7VR	B7VR	Regular	Yes	Yes	05/22/2016
OPER	2018	077100080	Vocational Rehabilitation Administration IA	DEVL	B7VR	B7VR	Regular	Yes	Yes	05/14/2017
OPER	2018	077101080	SY2017 VR Admin Indirect IA	GGOV	B7VR	B7VR	Supplemental	Yes	Yes	07/28/2017
OPER	2018	077200031	Client Services GFM	DEVL	B7CS	B7VR	Regular	Yes	Yes	05/22/2016
OPER	2018	077200050	Client Services FED	DEVL	B7CS	B7VR	Regular	Yes	Yes	05/22/2016
OPER	2018	077200068	Client Services VRSBERF	DEVL	B7CS	B7VR	Regular	Yes	Yes	05/22/2016
OPER	2018	077200069	Client Services RSRLF	DEVL	B7CS	B7VR	Regular	Yes	Yes	05/14/2017
OPER	2018	077200080	Client Services IA	DEVL	B7CS	B7VR	Regular	Yes	Yes	05/22/2016
OPER	2018	077200100	Client Services MHTAAR	HHS	B7CS	B7VR	Regular	Yes	Yes	05/22/2016
OPER	2018	077300030	Independent Living Rehabilitation GF	HHS	B7IL	B7VR	Regular	Yes	Yes	05/22/2016
OPER	2018	077300031	Independent Living Rehabilitation GFM	HHS	B7IL	B7VR	Regular	Yes	Yes	05/22/2016
OPER	2018	077300050	Independent Living Rehabilitation FED	HHS	B7IL	B7VR	Regular	Yes	Yes	05/22/2016
OPER	2018	077400050	Disability Determination FED	HHS	B7DD	B7VR	Regular	Yes	Yes	05/22/2016
OPER	2018	077400080	Disability Determination IA	HHS	B7DD	B7VR	Regular	Yes	Yes	05/22/2016
OPER	2018	077500030	Special Projects GF	HHS	B7SP	B7VR	Regular	Yes	Yes	05/22/2016
OPER	2018	077500031	Special Projects GFM	HHS	B7SP	B7VR	Regular	Yes	Yes	05/22/2016
OPER	2018	077500050	Special Projects FED	HHS	B7SP	B7VR	Regular	Yes	Yes	05/22/2016
OPER	2018	077500080	Special Projects IA	HHS	B7SP	B7VR	Regular	Yes	Yes	05/22/2016
OPER	2018	077500100	Special Projects MHTAAR	HHS	B7SP	B7VR	Regular	Yes	Yes	05/22/2016
OPER	2018	077501080	Access Career Opportunity Youth in Transition Unbudgeted IA	HHS	B7SP	B7VR	Supplemental	Yes	Yes	05/22/2016
OPER	2018	078100030	Alaska Vocational Technical Center GF	EDUC	B7AV	B7AV	Regular	Yes	Yes	05/22/2016
OPER	2018	078100040	Alaska Vocational Technical Center PR	EDUC	B7AV	B7AV	Regular	Yes	Yes	05/22/2016
OPER	2018	078100041	Alaska Vocational Technical Center SDPR	EDUC	B7AV	B7AV	Regular	Yes	Yes	05/22/2016
OPER	2018	078100050	Alaska Vocational Technical Center FED	EDUC	B7AV	B7AV	Regular	Yes	Yes	05/22/2016
OPER	2018	078100067	Alaska Vocational Technical Center TVEP	EDUC	B7AV	B7AV	Regular	Yes	Yes	05/22/2016
OPER	2018	078100080	Alaska Vocational Technical Center IA	EDUC	B7AV	B7AV	Regular	Yes	Yes	05/22/2016
OPER	2018	078101080	Alaska Health Care Academy Project Unbudgeted IA	EDUC	B7AV	B7AV	Supplemental	Yes	Yes	05/22/2016

	AR			AR					AR	
AR Class Code	Fiscal Year	AR Code	Appropriation Name	Category Code	AR Type Code	AR Group Code	Appropriation Classification	Appropriation Active Flag	Budget Flag	Appropriation Last Update
OPER	2018	078102080	Carl Perkins Postsecondary Planning Unbudgeted IA	EDUC	B7AV	B7AV	Supplemental	Yes	Yes	05/22/2016
OPER	2018	078200080	AVTEC Facilities Maintenance IA	EDUC	B7AF	B7AV	Regular	Yes	Yes	05/14/2017
OPER	2018	078200090	AVTEC Facilities Maintenance CIP IA	EDUC	B7AF	B7AV	Regular	Yes	Yes	05/14/2017
OPER	2018	078201080	AVTEC Facilities Maintnc Supplemental Support Unbudgeted IA	EDUC	B7AF	B7AV	Supplemental	Yes	Yes	05/22/2016
PER	2018	07B7ALCRD	Alaska Labor Relations Agency CRD	GGOV	B7AL	В7СА	Regular	Yes	Yes	06/22/2017
OPER	2018	07B7ASCRD	Alaska Safety Advisory Council CRD	PPRO	B7AS	B7LS	Regular	Yes	Yes	06/22/2017
PER	2018	07B7AVCRD	Alaska Vocational Technical Center CRD	EDUC	B7AV	B7AV	Regular	Yes	Yes	06/21/2017
PER	2018	07B7BPALL	Business Services Allocation	DEVL	В7ВР	B7BP	Regular	No	No	05/14/2017
OPER	2018	07B7COCRD	Commissioner's Office CRD	GGOV	В7СО	В7СА	Regular	Yes	Yes	06/21/2017
PER	2018	07B7CSCRD	Client Services CRD	DEVL	B7CS	B7VR	Regular	Yes	Yes	06/21/2017
PER	2018	07B7DDALL	Disability Determination Allocation	HHS	B7DD	B7VR	Regular	Yes	Yes	05/22/2016
PER	2018	07B7DDCRD	Disability Determination CRD	HHS	B7DD	B7VR	Regular	Yes	Yes	06/21/2017
PER	2018	07B7DPALL	Data Processing Allocation	GGOV	B7DP	В7СА	Regular	Yes	Yes	05/22/2016
PER	2018	07B7DPCRD	Data Processing CRD	GGOV	B7DP	В7СА	Regular	Yes	Yes	06/21/2017
PER	2018	07B7ETALL	Employment and Training Services Allocation	DEVL	B7ET	B7ES	Regular	No	Yes	05/14/2017
OPER	2018	07B7FFCRD	Fishermen's Fund CRD	HHS	B7FF	B7WC	Regular	Yes	Yes	06/21/2017
PER	2018	07B7LMALL	Labor Market Information Allocation	DEVL	B7LM	В7СА	Regular	Yes	Yes	05/22/2016
PER	2018	07B7LMCRD	Labor Market Information CRD	DEVL	B7LM	В7СА	Regular	Yes	Yes	06/21/2017
OPER	2018	07B7MICRD	Mechanical Inspection CRD	PPRO	В7МІ	B7LS	Regular	Yes	Yes	06/21/2017
PER	2018	07B7MSCRD	Management Services CRD	GGOV	B7MS	В7СА	Regular	Yes	Yes	06/21/2017
PER	2018	07B7OSCRD	Occupational Safety and Health CRD	PPRO	B7OS	B7LS	Regular	Yes	Yes	06/21/2017
PER	2018	07B7U2CRD	Unemployment Insurance FY17 CRD	DEVL	B7U2	B7ET	Regular	Yes	Yes	06/21/2017
PER	2018	07B7UALL	DO NOT USE	DEVL	B7U2	B7ET	Regular	No	No	04/27/2018
PER	2018	07B7UIALL	Unemployment Insurance Allocation	DEVL	B7U2	B7ET	Regular	Yes	Yes	04/27/2018
PER	2018	07B7VRCRD	Vocational Rehabilitation Administration CRD	DEVL	B7VR	B7VR	Regular	Yes	Yes	06/21/2017
PER	2018	07B7W2CRD	Workforce Investment Board FY17 CRD	GGOV	B7W2	В7СА	Regular	Yes	Yes	06/21/2017
PER	2018	07B7WCCRD	Workers' Compensation CRD	HHS	B7WC	B7WC	Regular	Yes	Yes	06/21/2017
PER	2018	07B7WDALL	Workforce Development Allocation	DEVL	B7WD	B7ET	Regular	Yes	Yes	08/05/2016
PER	2018	07B7WDCRD	Workforce Development CRD	DEVL	B7WD	B7ET	Regular	Yes	Yes	06/21/2017
OPER	2018	07B7WHCRD	Wage and Hour Administration CRD	PPRO	B7WH	B7LS	Regular	Yes	Yes	06/21/2017

AR Class	AR Fiscal			AR Category	AR Type	AR Group	Appropriation	Appropriation	AR Budget	Appropriation
Code	Year	AR Code	Appropriation Name	Code	Code	Code	Classification	Active Flag	Flag	Last Update
OPER	2018	07B7WIALL	Workforce Investment Board Allocation	DEVL	B7W2	В7СА	Regular	Yes	Yes	06/06/2017
OPER	2018	07B7WSALL	Workforce Services Allocation	DEVL	B7WS	B7ET	Regular	Yes	Yes	08/05/2016
OPER	2018	07B7WSCRD	Workforce Services CRD	DEVL	B7WS	B7ET	Regular	Yes	Yes	06/22/2017



Report Name	ST0002 - Appropriation Structure
Report User	216490
Selected Report Date	7/3/2019
Selected Fiscal Years	2020
Selected Department Codes	07
Selected AR Class Codes by FY	All
Selected AR Codes by FY	All
Selected AR Department Codes	All
Selected AR Group Codes by FY	All
Selected AR Type Codes by FY	All

AR Class Code		AR Code	Appropriation Name	AR Category Code	AR Type Code	AR Group Code	Appropriation Classification	Appropriation Active Flag	AR Budget Flag	Appropriation Last Update
CPTL	2020	070027783	AVTEC IT Reappropriation GF	DEVL	B08B	B08B	Continuing	Yes	Yes	05/12/2018
CPTL	2020	070140130	AVTEC Deferred Maintenance, Renewal, Repair and Equip GF	EDUC	B14A	B14A	Continuing	Yes	Yes	05/12/2018
CPTL	2020	070140230	AVTEC Heavy Equip Shop/Diesel&Pipe Welding Rel-Ph 1/3 GF	EDUC	B14B	B14B	Continuing	Yes	Yes	05/12/2018
CPTL	2020	070170130	AVTEC Deferred Maint,Renewal,Repair & Equip SUP17 Sec5 GF	EDUC	B17E	B17E	Continuing	Yes	Yes	05/12/2018
CPTL	2020	070170230	AVTEC Deferred Maint, Rnwl, Reoair and Equip SUP17 Sec17 GF	EDUC	B17F	B17F	Supplemental	Yes	Yes	05/12/2018
CPTL	2020	071528240	CNV Disability Determination	HHS	ZCNV	ZCNV	Regular	Yes	Yes	05/12/2018
CPTL	2020	071528720	CNV Avtec Facilities Maintenance	GGOV	ZCNV	ZCNV	Regular	Yes	Yes	05/12/2018
CPTL	2020	075719150	Disaster Unemployment Assistance FED	DEVL	B19B	B19B	Multi-Year	Yes	Yes	04/22/2019
CPTL	2020	079150130	Deferred Maintenance, Renewal, Repair & Equipment - AVTEC GF	EDUC	B15A	B15A	Continuing	Yes	Yes	05/12/2018
CPTL	2020	079150230	Heavy Equipment Shop/Diesel Shop/Pipe Welding Reloc Ph2 GF	EDUC	B15B	B15B	Continuing	Yes	Yes	05/12/2018
CPTL	2020	079150330	Employment & Training Services Public Access Network GF	DEVL	B15C	B15C	Continuing	Yes	Yes	05/12/2018
CPTL	2020	07RS01821	AVTEC Statewide Deferred Maintenance CIP IA	EDUC	B18A	BUBC	Supplemental	Yes	Yes	05/12/2018
CPTL	2020	07RS01822	AVTEC Statewide Deferred Maintenance ORIG19 CIP IA	EDUC	B19A	BUBC	Supplemental	Yes	Yes	09/21/2018
CPTL	2020	07RS27756	Workers^ Compensation .Net Upgrade And	HHS	B756	BUBC	Supplemental	Yes	Yes	05/12/2018
FUND	2020	07BPC1004	FOA UI Benefit Payment Control Credit Card	GGOV	ZFND	ZFND	Regular	Yes	No	05/12/2018
FUND	2020	07FND1004	FOA Dept of Labor	GGOV	ZFND	ZFND	Regular	Yes	No	05/12/2018
FUND	2020	07FND1031	FOA Second Injury Fund SIF	GGOV	ZFND	ZFND	Regular	Yes	No	05/12/2018
FUND	2020	07FND1032	FOA Fishermens Fund FF	GGOV	ZFND	ZFND	Regular	Yes	No	05/12/2018

AR Class Code	AR Fiscal Year	AR Code	Appropriation Name	AR Category Code	AR Type Code	AR Group Code	Appropriation Classification	Appropriation Active Flag	AR Budget Flag	Appropriation Last Update
FUND	2020	07FND1049	FOA Training and Building T&B	GGOV	ZFND	ZFND	Regular	Yes	No	05/12/2018
FUND	2020	07FND1054	FOA State and Training Employment Program STEP	GGOV	ZFND	ZFND	Regular	Yes	No	05/12/2018
FUND	2020	07FND1117	FOA Randolph Sheppard Small Business Fund BEP Sheppard	GGOV	ZFND	ZFND	Regular	Yes	No	05/12/2018
FUND	2020	07FND1151	FOA Technical Voctional Eduction Program TVEP	GGOV	ZFND	ZFND	Regular	Yes	No	08/06/2018
FUND	2020	07FND1157	FOA Worker Safety and Compensation Account WSCAA	GGOV	ZFND	ZFND	Regular	Yes	No	05/12/2018
FUND	2020	07FND1172	FOA Building Safety Account BSA	GGOV	ZFND	ZFND	Regular	Yes	No	05/12/2018
FUND	2020	07FND1203	FOA Workers Compensation Benefits Guaranty WCBGF	GGOV	ZFND	ZFND	Regular	Yes	No	05/12/2018
FUND	2020	07FND1237	FOA Small Business Enterprise Fund BEP Chance	GGOV	ZFND	ZFND	Regular	Yes	No	05/12/2018
FUND	2020	07FND3284	FOA Unemployment Compensation Fund UCF	GGOV	ZFND	ZFND	Regular	Yes	No	05/12/2018
FUND	2020	07FND3285	FOA AVTEC - MEHS Fund	GGOV	ZFND	ZFND	Regular	Yes	No	05/12/2018
FUND	2020	07FND3287	FOA Wage & Hour Trust	GGOV	ZFND	ZFND	Regular	Yes	No	05/12/2018
FUND	2020	07FRD1004	FOA UI Fraud Revenue Collection GF Share	GGOV	ZFND	ZFND	Regular	Yes	No	05/12/2018
FUND	2020	999999999	Fund Only	FUND	ZFND	ZFND	Regular	Yes	No	05/12/2018
FUND	2020	BANKPOOLS	Bank Pools	FUND	ZFND	ZFND	Regular	Yes	No	05/12/2018
FUND	2020	CPTLASSET	FOA for Capital Assets	FUND	ZFND	ZFND	Regular	Yes	No	03/29/2019
FUND	2020	MEMOASSET	FOA for Memo Assets	FUND	ZFND	ZFND	Regular	Yes	No	03/29/2019
FUND	2020	PAYRLONLY	Payroll Only	FUND	ZFND	ZFND	Regular	Yes	No	05/12/2018
OPER	2020	071100030	Commissioner's Office GF	GGOV	В7СО	В7СА	Regular	Yes	Yes	05/12/2018
OPER	2020	071100031	Commissioner's Office GFM	GGOV	В7СО	В7СА	Regular	Yes	Yes	05/12/2018
OPER	2020	071100080	Commissioner's Office IA	GGOV	В7СО	В7СА	Regular	Yes	Yes	05/12/2018
OPER	2020	071120080	Workforce Investment Board IA	GGOV	B7W2	В7СА	Regular	Yes	Yes	05/12/2018
OPER	2020	071200030	AK Labor Relations Agency GF	GGOV	B7AL	В7СА	Regular	Yes	Yes	05/12/2018
OPER	2020	071400030	Management Services GF	GGOV	B7MS	В7СА	Regular	Yes	Yes	05/12/2018
OPER	2020	071400031	Management Services GFM	GGOV	B7MS	В7СА	Regular	Yes	Yes	05/12/2018
OPER	2020	071400050	Management Services FED	GGOV	B7MS	В7СА	Regular	Yes	Yes	05/12/2018
OPER	2020	071400080	Management Services IA	GGOV	B7MS	В7СА	Regular	Yes	Yes	05/12/2018
OPER	2020	071500030	Human Resources GF	GGOV	B7HR	В7СА	Regular	Yes	Yes	05/12/2018
OPER	2020	071600030	Leasing GF	GGOV	B7LE	В7СА	Regular	Yes	Yes	05/12/2018
OPER	2020	071700030	Data Processing GF	GGOV	B7DP	В7СА	Regular	Yes	Yes	05/12/2018

AR Class	AR Fiscal			AR Category	AR Type	AR Group	Appropriation	Appropriation	AR Budget	Appropriation
Code	Year	AR Code	Appropriation Name	Code	Code	Code	Classification	Active Flag	Flag	Last Update
OPER	2020	071700050	Data Processing FED	GGOV	B7DP	В7СА	Regular	Yes	Yes	05/12/2018
OPER	2020	071700080	Data Processing IA	GGOV	B7DP	В7СА	Regular	Yes	Yes	05/12/2018
OPER	2020	071701080	UI SIDES Implementation Unbudgeted IA	DEVL	B7DP	В7СА	Supplemental	Yes	Yes	05/12/2018
OPER	2020	071702080	UI Reemployment Eligibility Assessment Unbudgeted IA	DEVL	B7DP	В7СА	Supplemental	Yes	Yes	05/12/2018
OPER	2020	071703080	UI BARTS Project Unbudgeted IA	DEVL	B7DP	В7СА	Supplemental	Yes	Yes	05/12/2018
OPER	2020	071800030	Labor Market Information GF	DEVL	B7LM	В7СА	Regular	Yes	Yes	05/12/2018
OPER	2020	071800041	Labor Market Information SDPR	DEVL	B7LM	В7СА	Regular	Yes	Yes	05/12/2018
OPER	2020	071800050	Labor Market Information FED	DEVL	B7LM	В7СА	Regular	Yes	Yes	05/12/2018
OPER	2020	071800060	Labor Market Information WSCAA	DEVL	B7LM	В7СА	Regular	Yes	Yes	05/12/2018
OPER	2020	071800080	Labor Market Information IA	DEVL	B7LM	В7СА	Regular	Yes	Yes	05/12/2018
OPER	2020	071800100	Labor Market Information MHTAAR	HHS	B7LM	В7СА	Regular	Yes	Yes	05/12/2018
OPER	2020	073100030	Workers' Compensation GF	HHS	B7WC	B7WC	Regular	Yes	Yes	07/30/2018
OPER	2020	073100060	Workers' Compensation WSCAA	HHS	B7WC	B7WC	Regular	Yes	Yes	05/12/2018
OPER	2020	073200060	Workers' Compensation Appeals Commission WSCAA	HHS	B7WA	B7WC	Regular	Yes	Yes	05/12/2018
OPER	2020	073300061	Workers' Compensation Benefits Guaranty Fund WCBGF	HHS	B7WB	B7WC	Regular	Yes	Yes	05/12/2018
OPER	2020	073400062	Second Injury Fund SIFRA	HHS	B7SF	B7WC	Regular	Yes	Yes	05/12/2018
OPER	2020	073500063	Fishermen's Fund FF	HHS	B7FF	B7WC	Regular	Yes	Yes	05/12/2018
OPER	2020	074200030	Wage and Hour GF	PPRO	B7WH	B7LS	Regular	Yes	Yes	05/12/2018
OPER	2020	074200080	Wage and Hour IA	PPRO	B7WH	B7LS	Regular	Yes	Yes	05/12/2018
OPER	2020	074300040	Mechanical Inspection PR	PPRO	В7МІ	B7LS	Regular	Yes	Yes	05/12/2018
OPER	2020	074300064	Mechanical Inspection BSA	PPRO	В7МІ	B7LS	Regular	Yes	Yes	05/12/2018
OPER	2020	074300080	Mechanical Inspection IA	PPRO	В7МІ	B7LS	Regular	Yes	Yes	05/12/2018
OPER	2020	074400030	Occupational Safety and Health GF	PPRO	B7OS	B7LS	Regular	Yes	Yes	05/12/2018
OPER	2020	074400031	Occupational Safety and Health GFM	PPRO	B7OS	B7LS	Regular	Yes	Yes	05/12/2018
OPER	2020	074400040	Occupational Safety and Health PR	PPRO	B7OS	B7LS	Regular	Yes	Yes	05/12/2018
OPER	2020	074400050	Occupational Safety and Health FED	PPRO	B7OS	B7LS	Regular	Yes	Yes	05/12/2018
OPER	2020	074400060	Occupational Safety and Health WSCAA	PPRO	B7OS	B7LS	Regular	Yes	Yes	05/12/2018
OPER	2020	074400080	Occupational Safety and Health IA	PPRO	B7OS	B7LS	Regular	Yes	Yes	05/12/2018
OPER		074500041	Alaska Safety Advisory Council SDPR	PPRO	B7AS	B7LS	Regular	Yes	Yes	05/12/2018
OPER		075100030	Employment and Training Services GF	DEVL	B7ET	B7ES	Regular	Yes	No	05/12/2018

AR Class	AR Fiscal			AR Category	AR Type	AR Group	Appropriation	Appropriation	AR Budget	Appropriation
Code	Year	AR Code	Appropriation Name	Code	Code	Code	Classification	Active Flag	Flag	Last Update
OPER	2020	075100031	Employment and Training Services GFM	DEVL	B7ET	B7ES	Regular	Yes	No	05/12/2018
OPER	2020	075100041	Employment and Training Services SDPR	DEVL	B7ET	B7ES	Regular	Yes	No	05/12/2018
OPER	2020	075100050	Employment and Training Services FED	DEVL	B7ET	B7ES	Regular	Yes	No	05/12/2018
OPER	2020	075100065	Employment and Training Services TBF	DEVL	B7ET	B7ES	Regular	Yes	No	05/12/2018
OPER	2020	075100080	Employment and Training Services IA	DEVL	B7ET	B7ES	Regular	Yes	No	05/12/2018
OPER	2020	075101080	WIOA Adult for Merged Staff Unbudgeted IA	DEVL	B7ET	B7ES	Supplemental	Yes	Yes	05/12/2018
OPER	2020	075102080	WIOA DW & RR for Merged Staff Unbudgeted IA	DEVL	B7ET	B7ES	Supplemental	Yes	Yes	05/12/2018
OPER	2020	075103080	WIOA Anchorage Youth for Merged Staff Unbudgeted IA	DEVL	B7ET	B7ES	Supplemental	Yes	Yes	05/12/2018
OPER	2020	075110050	Employment and Training Services Administration FED	DEVL	В7ЕА	B7ET	Regular	Yes	Yes	05/12/2018
OPER	2020	075110080	Employment and Training Services Administration IA	DEVL	В7ЕА	B7ET	Regular	Yes	Yes	05/12/2018
OPER	2020	075200040	Unemployment Insurance PR	DEVL	B7UI	B7ES	Regular	Yes	No	05/12/2018
OPER	2020	075200050	Unemployment Insurance FED	DEVL	B7UI	B7ES	Regular	Yes	No	05/12/2018
OPER	2020	075200066	Unemployment Insurance STEP	DEVL	B7UI	B7ES	Regular	Yes	No	05/12/2018
OPER	2020	075200067	Unemployment Insurance TVEP	DEVL	B7UI	B7ES	Regular	Yes	No	05/12/2018
OPER	2020	075200080	Unemployment Insurance IA	DEVL	B7UI	B7ES	Regular	Yes	No	05/12/2018
OPER	2020	075300041	Workforce Services SDPR	DEVL	B7WS	B7ET	Regular	Yes	Yes	05/12/2018
OPER	2020	075300050	Workforce Services FED	DEVL	B7WS	B7ET	Regular	Yes	Yes	06/08/2018
OPER	2020	075300065	Workforce Services TBF	DEVL	B7WS	B7ET	Regular	Yes	Yes	05/12/2018
OPER	2020	075300080	Workforce Services IA	DEVL	B7WS	B7ET	Regular	Yes	Yes	05/12/2018
OPER	2020	075300100	Workforce Services MTHAAR	HHS	B7WS	B7ET	Regular	Yes	Yes	05/12/2018
OPER	2020	075400031	Adult Basic Education GFM	DEVL	В7АВ	B7ES	Regular	Yes	Yes	05/12/2018
OPER	2020	075400050	Adult Basic Education FED	DEVL	B7AB	B7ES	Regular	Yes	Yes	05/12/2018
OPER	2020	075500030	Workforce Development GF	DEVL	B7WD	B7ET	Regular	Yes	Yes	05/12/2018
OPER	2020	075500031	Workforce Development GFM	DEVL	B7WD	B7ET	Regular	Yes	Yes	05/12/2018
OPER	2020	075500050	Workforce Development FED	DEVL	B7WD	B7ET	Regular	Yes	Yes	06/08/2018
OPER	2020	075500066	Workforce Development STEP	DEVL	B7WD	B7ET	Regular	Yes	Yes	05/12/2018
OPER	2020	075500067	Workforce Development TVEP	DEVL	B7WD	B7ET	Regular	Yes	Yes	05/12/2018
OPER	2020	075500080	Workforce Development IA	DEVL	B7WD	B7ET	Regular	Yes	Yes	05/12/2018
OPER		075700040	Unemployment Insurance PR	DEVL	B7U2	B7ET	Regular	Yes	Yes	05/12/2018
OPER		075700041	Unemployment Insurance SDPR	DEVL	B7U2	B7ET	Regular	Yes	Yes	10/08/2018

AR Class	AR Fiscal			AR Category	AR Type	AR Group	Appropriation	Appropriation	AR Budget	Appropriation
Code	Year	AR Code	Appropriation Name	Code	Code	Code	Classification	Active Flag	Flag	Last Update
OPER	2020	075700050	Unemployment Insurance FED	DEVL	B7U2	B7ET	Regular	Yes	Yes	05/12/2018
OPER	2020	075700066	Unemployment Insurance STEP	DEVL	B7U2	B7ET	Regular	Yes	Yes	05/12/2018
OPER	2020	075700067	Unemployment Insurance TVEP	DEVL	B7U2	B7ET	Regular	Yes	Yes	05/12/2018
OPER	2020	075700080	Unemployment Insurance IA	DEVL	B7U2	B7ET	Regular	Yes	Yes	05/12/2018
OPER	2020	076100080	Workforce Investment Board IA	GGOV	B7WI	B7BP	Regular	Yes	Yes	05/12/2018
OPER	2020	076200030	Business Services GF	DEVL	В7ВР	B7BP	Regular	Yes	No	05/12/2018
OPER	2020	076200050	Business Services FED	DEVL	В7ВР	B7BP	Regular	Yes	Yes	05/12/2018
OPER	2020	076200066	Business Services STEP	DEVL	В7ВР	B7BP	Regular	Yes	No	05/12/2018
OPER	2020	076200067	Business Services TVEP	DEVL	В7ВР	B7BP	Regular	Yes	No	05/12/2018
OPER	2020	076200080	Business Services IA	DEVL	В7ВР	B7BP	Regular	Yes	No	05/12/2018
OPER	2020	076300030	Alaska Technical Center (Kotzebue) GF	EDUC	B7AT	B7BP	Regular	Yes	No	05/12/2018
OPER	2020	076300067	Alaska Technical Center (Kotzebue) TVEP	EDUC	B7AT	B7BP	Regular	Yes	No	05/12/2018
OPER	2020	076400030	Southwest Alaska Vocational & Education Center Ops Grant GF	EDUC	B7SA	B7BP	Regular	Yes	No	05/12/2018
OPER	2020	076400067	Southwest Alaska Vocational & Educ. Cntr Ops Grant TVEP	EDUC	B7SA	B7BP	Regular	Yes	No	05/12/2018
OPER	2020	076500067	YUUT Elitnaurviat People's Learning Cntr Ops Grnt TVEP	EDUC	B7YU	B7BP	Regular	Yes	No	05/12/2018
OPER	2020	076600030	Northwest Alaska Career and Technical Center GF	EDUC	B7NA	B7BP	Regular	Yes	No	05/12/2018
OPER	2020	076600067	Northwest Alaska Career and Technical Center TVEP	EDUC	B7NA	B7BP	Regular	Yes	No	05/12/2018
OPER	2020	076700067	Partners for Progress in Delta TVEP	EDUC	В7РР	B7BP	Regular	Yes	No	05/12/2018
OPER	2020	076800067	Amundsen Educational Center TVEP	EDUC	B7AE	B7BP	Regular	Yes	No	05/12/2018
OPER	2020	076900030	Construction Academy Training GF	EDUC	В7СА	B7BP	Regular	Yes	Yes	05/12/2018
OPER	2020	076900067	Ilisagvik College TVEP	EDUC	B7IC	B7BP	Regular	Yes	No	05/12/2018
OPER	2020	077100030	Vocational Rehabilitation Adm GF	DEVL	B7VR	B7VR	Regular	Yes	Yes	05/12/2018
OPER	2020	077100032	Vocational Rehabilitation Adm GFMH	DEVL	B7VR	B7VR	Regular	Yes	Yes	05/12/2018
OPER	2020	077100050	Vocational Rehabilitation Administration FED	DEVL	B7VR	B7VR	Regular	Yes	Yes	05/12/2018
OPER	2020	077100080	Vocational Rehabilitation Administration IA	DEVL	B7VR	B7VR	Regular	Yes	Yes	05/12/2018
OPER	2020	077101080	SY2017 VR Admin Indirect IA	GGOV	B7VR	B7VR	Supplemental	Yes	Yes	05/12/2018
OPER	2020	077200031	Client Services GFM	DEVL	B7CS	B7VR	Regular	Yes	Yes	05/12/2018
OPER	2020	077200050	Client Services FED	DEVL	B7CS	B7VR	Regular	Yes	Yes	05/12/2018
OPER	2020	077200068	Client Services VRSBERF	DEVL	B7CS	B7VR	Regular	Yes	Yes	05/12/2018
OPER	2020	077200069	Client Services RSRLF	DEVL	B7CS	B7VR	Regular	Yes	Yes	05/12/2018

AR Class		AD Code	A	AR Category	AR Type		Appropriation	Appropriation	AR Budget	Appropriation
Code OPER	Year 2020	AR Code 077200080	Appropriation Name Client Services IA	Code DEVL	Code B7CS	Code B7VR	Classification Regular	Active Flag Yes	Flag Yes	05/12/2018
OPER		077200100	Client Services MHTAAR	HHS	B7CS	B7VR	Regular	Yes	Yes	05/12/2018
OPER		077300030	Independent Living Rehabilitation GF	HHS	B7IL	B7VR	Regular	Yes	Yes	05/12/2018
OPER		077300031	Independent Living Rehabilitation GFM	HHS	B7IL	B7VR	Regular	Yes	Yes	05/12/2018
OPER		077300050	Independent Living Rehabilitation FED	HHS	B7IL	B7VR	Regular	Yes	Yes	05/12/2018
OPER		077400050	Disability Determination FED	HHS	B7DD	B7VR	Regular	Yes	Yes	05/12/2018
OPER		077400080	Disability Determination IA	HHS	B7DD	B7VR	Regular	Yes	Yes	05/12/2018
OPER		077500030	Special Projects GF	HHS	B7SP	B7VR	Regular	Yes	Yes	05/12/2018
OPER	2020	077500031	Special Projects GFM	HHS	B7SP	B7VR	Regular	Yes	Yes	05/12/2018
OPER	2020	077500050	Special Projects FED	HHS	B7SP	B7VR	Regular	Yes	Yes	05/12/2018
OPER	2020	077500080	Special Projects IA	HHS	B7SP	B7VR	Regular	Yes	Yes	05/12/2018
OPER	2020	077500100	Special Projects MHTAAR	HHS	B7SP	B7VR	Regular	Yes	Yes	05/12/2018
OPER	2020	077501080	Access Career Opportunity Youth in Transition Unbudgeted IA	HHS	B7SP	B7VR	Supplemental	Yes	Yes	05/12/2018
OPER	2020	078100030	Alaska Vocational Technical Center GF	EDUC	B7AV	B7AV	Regular	Yes	Yes	05/12/2018
OPER	2020	078100040	Alaska Vocational Technical Center PR	EDUC	B7AV	B7AV	Regular	Yes	Yes	05/12/2018
OPER	2020	078100041	Alaska Vocational Technical Center SDPR	EDUC	B7AV	B7AV	Regular	Yes	Yes	05/12/2018
OPER	2020	078100050	Alaska Vocational Technical Center FED	EDUC	B7AV	B7AV	Regular	Yes	Yes	05/12/2018
OPER	2020	078100067	Alaska Vocational Technical Center TVEP	EDUC	B7AV	B7AV	Regular	Yes	Yes	05/12/2018
OPER	2020	078100080	Alaska Vocational Technical Center IA	EDUC	B7AV	B7AV	Regular	Yes	Yes	05/12/2018
OPER	2020	078101080	Alaska Health Care Academy Project Unbudgeted IA	EDUC	B7AV	B7AV	Supplemental	Yes	Yes	05/12/2018
OPER	2020	078102080	Carl Perkins Postsecondary Planning Unbudgeted IA	EDUC	B7AV	B7AV	Supplemental	Yes	Yes	05/12/2018
OPER	2020	078200080	AVTEC Facilities Maintenance IA	EDUC	B7AF	B7AV	Regular	Yes	Yes	10/20/2018
OPER	2020	078200090	AVTEC Facilities Maintenance CIP IA	EDUC	B7AF	B7AV	Regular	Yes	Yes	11/30/2018
OPER	2020	078201080	AVTEC Facilities Maintnc Supplemental Support Unbudgeted IA	EDUC	B7AF	B7AV	Supplemental	Yes	Yes	05/12/2018
OPER	2020	07B7ALCRD	Alaska Labor Relations Agency CRD	GGOV	B7AL	В7СА	Regular	Yes	Yes	05/12/2018
OPER	2020	07B7ASCRD	Alaska Safety Advisory Council CRD	PPRO	B7AS	B7LS	Regular	Yes	Yes	05/12/2018
OPER	2020	07B7AVCRD	Alaska Vocational Technical Center CRD	EDUC	B7AV	B7AV	Regular	Yes	Yes	05/12/2018
OPER	2020	07B7COCRD	Commissioner's Office CRD	GGOV	В7СО	В7СА	Regular	Yes	Yes	05/12/2018
OPER	2020	07B7CSCRD	Client Services CRD	DEVL	B7CS	B7VR	Regular	Yes	Yes	05/12/2018
OPER	2020	07B7DDALL	Disability Determination Allocation	HHS	B7DD	B7VR	Regular	Yes	Yes	05/12/2018

AR Class	AR Fiscal			AR Category	AR Type	AR Group	Appropriation	Appropriation	AR Budget	Appropriation
Code	Year	AR Code	Appropriation Name	Code	Code	Code	Classification	Active Flag	Flag	Last Update
OPER	2020	07B7DDCRD	Disability Determination CRD	HHS	B7DD	B7VR	Regular	Yes	Yes	05/12/2018
OPER	2020	07B7DPALL	Data Processing Allocation	GGOV	B7DP	В7СА	Regular	Yes	Yes	05/12/2018
OPER	2020	07B7DPCRD	Data Processing CRD	GGOV	B7DP	В7СА	Regular	Yes	Yes	05/12/2018
OPER	2020	07B7FFCRD	Fishermen's Fund CRD	HHS	B7FF	B7WC	Regular	Yes	Yes	05/12/2018
OPER	2020	07B7LMALL	Labor Market Information Allocation	DEVL	B7LM	В7СА	Regular	Yes	Yes	05/12/2018
OPER	2020	07B7LMCRD	Labor Market Information CRD	DEVL	B7LM	В7СА	Regular	Yes	Yes	05/12/2018
OPER	2020	07B7MICRD	Mechanical Inspection CRD	PPRO	В7МІ	B7LS	Regular	Yes	Yes	05/12/2018
OPER	2020	07B7MSCRD	Management Services CRD	GGOV	B7MS	В7СА	Regular	Yes	Yes	05/12/2018
OPER	2020	07B7OSCRD	Occupational Safety and Health CRD	PPRO	B7OS	B7LS	Regular	Yes	Yes	05/12/2018
OPER	2020	07B7U2ALL	Unemployment Insurance Allocation	DEVL	B7U2	B7ET	Regular	Yes	Yes	06/29/2018
OPER	2020	07B7U2CRD	Unemployment Insurance FY17 CRD	DEVL	B7U2	B7ET	Regular	Yes	Yes	05/12/2018
OPER	2020	07B7VRCRD	Vocational Rehabilitation Administration CRD	DEVL	B7VR	B7VR	Regular	Yes	Yes	05/12/2018
OPER	2020	07B7W2ALL	Workforce Investment Board Allocation	DEVL	B7W2	В7СА	Regular	Yes	Yes	06/29/2018
OPER	2020	07B7W2CRD	Workforce Investment Board FY17 CRD	GGOV	B7W2	В7СА	Regular	Yes	Yes	05/12/2018
OPER	2020	07B7WCCRD	Workers' Compensation CRD	HHS	B7WC	B7WC	Regular	Yes	Yes	05/12/2018
OPER	2020	07B7WDALL	Workforce Development Allocation	DEVL	B7WD	B7ET	Regular	Yes	Yes	05/12/2018
OPER	2020	07B7WDCRD	Workforce Development CRD	DEVL	B7WD	B7ET	Regular	Yes	Yes	05/12/2018
OPER	2020	07B7WHCRD	Wage and Hour Administration CRD	PPRO	B7WH	B7LS	Regular	Yes	Yes	05/12/2018
OPER	2020	07B7WSALL	Workforce Services Allocation	DEVL	B7WS	B7ET	Regular	Yes	Yes	05/12/2018
OPER	2020	07B7WSCRD	Workforce Services CRD	DEVL	B7WS	B7ET	Regular	Yes	Yes	05/12/2018
OPER	2020	07RS07207	DVR Client Services Unbudgeted Operating IA	DEVL	B7CS	B7VR	Supplemental	Yes	Yes	12/11/2018
OPER	2020	07RS08107	Alaska Vocational Technical Center Unbudgeted Operating IA	EDUC	B7AV	B7AV	Supplemental	Yes	Yes	11/20/2018
OPER	2020	07RS08207	AVTEC Facility Maintenance Unbudgeted Operating IA	EDUC	B7AF	B7AV	Supplemental	Yes	Yes	10/23/2018
OPER	2020	07RS11207	Workforce Investment Board Unbudgeted Operating IA	GGOV	B7W2	В7СА	Supplemental	Yes	Yes	12/07/2018



	ST0013 - Funding Profile by Major Program and
Report Name	Program with Buyer Line
Report User	216490
Selected Report Date	7/3/2019
Selected Major Program Codes	All
Selected Department Codes	07

Major			Budge	t	Funding	Funding	Reim				
Program		Active	ing		Profile	Priority	Percent			Exp AR Unit	Rev AR Unit
	Major Program Name	Flag	Flag	Program Name				Suspense Status	Eligible		
21D000	21D Consultation Agreements CFDA 17.504	Yes	Yes	Administration 21D	21D001	10	90.00	Allowed for Reimbursement	Yes	074400050	
21D000	21D Consultation Agreements CFDA 17.504	Yes	Yes	Administration 21D	21D001	10	10.00	Suspended for Reimbursement	Yes	074400031	
21D000	21D Consultation Agreements CFDA 17.504	Yes	Yes	Administration 21D	21D001	89	0.00	Suspended for Reimbursement	Yes	074400031	
21D000	21D Consultation Agreements CFDA 17.504	Yes	Yes	Administration 21D	21D001	99	100.00	Allowed for Reimbursement	Yes	074400060	
21D000	21D Consultation Agreements CFDA 17.504	Yes	Yes	Travel 21D	21D002	10	100.00	Allowed for Reimbursement	Yes	074400050	
21D000	21D Consultation Agreements CFDA 17.504	Yes	Yes	21D Indirect federal	INDRCT	10	100.00	Allowed for Reimbursement	Yes	071400050	
21D000	21D Consultation Agreements CFDA 17.504	Yes	Yes	21D Indirect federal	INDRCT	10	0.00	Allowed for Reimbursement	Yes		
21D000	21D Consultation Agreements CFDA 17.504	Yes	Yes	Program 21D	21D001	10	90.00	Allowed for Reimbursement	Yes	074400050	
21D000	21D Consultation Agreements CFDA 17.504	Yes	Yes	Program 21D	21D001	10	10.00	Suspended for Reimbursement	Yes	074400031	
21D000	21D Consultation Agreements CFDA 17.504	Yes	Yes	Program 21D	21D001	89	0.00	Suspended for Reimbursement	Yes	074400031	
21D000	21D Consultation Agreements CFDA 17.504	Yes	Yes	Program 21D	21D001	99	100.00	Allowed for Reimbursement	Yes	074400060	
21D001	21D Consultation Agreements CFDA 17.504	Yes	Yes	Program One Time 21D	21X16F	10	100.00	Allowed for Reimbursement	Yes	074400050	
21D001	21D Consultation Agreements CFDA 17.504	Yes	Yes	Program One Time 21D	21X16G	10	100.00	Suspended for Reimbursement	Yes	074400031	
21D001	21D Consultation Agreements CFDA 17.504	Yes	Yes	Program One Time 21D	21X6FG	10	90.00	Allowed for Reimbursement	Yes	074400050	
21D001	21D Consultation Agreements CFDA 17.504	Yes	Yes	Program One Time 21D	21X6FG	10	10.00	Suspended for Reimbursement	Yes	074400031	
21D001	21D Consultation Agreements CFDA 17.504	Yes	Yes	Administration 21D	21A17F	10	100.00	Allowed for Reimbursement	Yes	074400050	
21D001	21D Consultation Agreements CFDA 17.504	Yes	Yes	Administration 21D	21A17G	10	100.00	Suspended for Reimbursement	Yes	074400031	
21D001	21D Consultation Agreements CFDA 17.504	Yes	Yes	Administration 21D	21A17W	10	100.00	Allowed for Reimbursement	Yes	074400060	
21D001	21D Consultation Agreements CFDA 17.504	Yes	Yes	Administration 21D	21A7FG	10	88.89	Allowed for Reimbursement	Yes	074400050	
21D001	21D Consultation Agreements CFDA 17.504	Yes	Yes	Administration 21D	21A7FG	10	11.11	Suspended for Reimbursement	Yes	074400031	
21D001	21D Consultation Agreements CFDA 17.504	Yes	Yes	Administration 21D	21A7FW	10	88.89	Allowed for Reimbursement	Yes	074400050	
21D001	21D Consultation Agreements CFDA 17.504	Yes	Yes	Administration 21D	21A7FW	10	11.11	Allowed for Reimbursement	Yes	074400060	
21D001	21D Consultation Agreements CFDA 17.504	Yes	Yes	Administration 21D	21DFED	10	100.00	Allowed for Reimbursement	Yes	074400050	
21D001	21D Consultation Agreements CFDA 17.504	Yes	Yes	Administration 21D	21DGFM	10	100.00	Suspended for Reimbursement	Yes		074400031
21D001	21D Consultation Agreements CFDA 17.504	Yes	Yes	Administration 21D	21DWSC	10	100.00	Allowed for Reimbursement	Yes	074400060	
21D001	21D Consultation Agreements CFDA 17.504	Yes	Yes	Administration 21D WSCAA	21DWSC	10	100.00	Allowed for Reimbursement	Yes	074400060	
21D001	21D Consultation Agreements CFDA 17.504	Yes	Yes	Program 21D GFM	21DGFM	10	100.00	Suspended for Reimbursement	Yes		074400031
21D001	21D Consultation Agreements CFDA 17.504	Yes	Yes	Program 21D	21DFED	10	100.00	Allowed for Reimbursement	Yes	074400050	
21D001	21D Consultation Agreements CFDA 17.504	Yes	Yes	Program 21D	21DGFM	10	100.00	Suspended for Reimbursement	Yes		074400031
21D001	21D Consultation Agreements CFDA 17.504	Yes	Yes	Program 21D	21DWSC	10	100.00	Allowed for Reimbursement	Yes	074400060	
21D001	21D Consultation Agreements CFDA 17.504	Yes	Yes	Program 21D	21P17F	10	100.00	Allowed for Reimbursement	Yes	074400050	

Major			Budge	1	Funding	Funding	Reim				
Program		Active	ing		Profile	Priority	Percent			Exp AR Unit	Rev AR Unit
	Major Program Name	Flag	Flag	Program Name				Suspense Status	Eligible		
21D001	21D Consultation Agreements CFDA 17.504	Yes	Yes	Program 21D	21P17G	10	100.00	Suspended for Reimbursement	Yes	074400031	
21D001	21D Consultation Agreements CFDA 17.504	Yes	Yes	Program 21D	21P17W	10	100.00	Allowed for Reimbursement	Yes	074400060	
21D001	21D Consultation Agreements CFDA 17.504	Yes	Yes	Program 21D	21P7FG	10	90.00	Allowed for Reimbursement	Yes	074400050	
21D001	21D Consultation Agreements CFDA 17.504	Yes	Yes	Program 21D	21P7FG	10	10.00	Suspended for Reimbursement	Yes	074400031	
21D001	21D Consultation Agreements CFDA 17.504	Yes	Yes	Program 21D	21P7FW	10	90.00	Allowed for Reimbursement	Yes	074400050	
21D001	21D Consultation Agreements CFDA 17.504	Yes	Yes	Program 21D	21P7FW	10	10.00	Allowed for Reimbursement	Yes	074400060	
21D001	21D Consultation Agreements CFDA 17.504	Yes	Yes	Program 21D WSCAA	21DWSC	10	100.00	Allowed for Reimbursement	Yes	074400060	
21D001	21D Consultation Agreements CFDA 17.504	Yes	Yes	Travel 21D	21DFED	10	100.00	Allowed for Reimbursement	Yes	074400050	
21D001	21D Consultation Agreements CFDA 17.504	Yes	Yes	Travel 21D	21T17F	10	100.00	Allowed for Reimbursement	Yes	074400050	
21D001	21D Consultation Agreements CFDA 17.504	Yes	Yes	MS Indirect for 21D Federal	INDRCT	10	100.00	Allowed for Reimbursement	Yes	071400050	
21D001	21D Consultation Agreements CFDA 17.504	Yes	Yes	MS Indirect for 21D GF Match	INDRCG	10	100.00	Allowed for Reimbursement	Yes	074400031	
				MS Indirect for 21D WSCAA							
21D001	21D Consultation Agreements CFDA 17.504	Yes	Yes	Match	INDRCW	10	100.00	Allowed for Reimbursement	Yes	074400060	
	23G Occupational Safety and Health_State										
23G000	Program CFDA 17.503	Yes	Yes	Administration 23G	23G001	10	50.00	Allowed for Reimbursement	Yes	074400050	
	23G Occupational Safety and Health_State										
23G000	Program CFDA 17.503	Yes	Yes	Administration 23G	23G001	10	50.00	Allowed for Reimbursement	Yes	074400031	
	23G Occupational Safety and Health_State										
23G000	Program CFDA 17.503	Yes	Yes	Administration 23G	23G001	89	100.00	Suspended for Reimbursement	Yes	074400031	
	23G Occupational Safety and Health_State										
23G000	Program CFDA 17.503	Yes	Yes	Administration 23G	23G001	99	100.00	Allowed for Reimbursement	Yes	074400060	
	23G Occupational Safety and Health_State										
23G000	Program CFDA 17.503	Yes	Yes	23G Indirect federal	INDRCT	10	100.00	Allowed for Reimbursement	Yes	071400050	
	23G Occupational Safety and Health_State	.,	.,	D 000				411 14 5 1	.,		
23G000	Program CFDA 17.503	Yes	Yes	Program 23G	23G001	10	50.00	Allowed for Reimbursement	Yes	074400050	
	23G Occupational Safety and Health_State	.,	.,	D 000				411 14 5 1	.,		
23G000	Program CFDA 17.503	Yes	Yes	Program 23G	23G001	10	50.00	Allowed for Reimbursement	Yes	074400031	
000000	23G Occupational Safety and Health_State			D 000	000001	00	400.00	Over and differ Deiselver and		074400004	
23G000	Program CFDA 17.503	Yes	Yes	Program 23G	23G001	89	100.00	Suspended for Reimbursement	Yes	074400031	
000000	23G Occupational Safety and Health_State	V	\/	Dra man 22C	000004	00	400.00	Allegged for Deiroburgement	V	074400000	
23G000	Program CFDA 17.503	Yes	Yes	Program 23G	23G001	99	100.00	Allowed for Reimbursement	Yes	074400060	
000004	Occupational Safety and Health_State Program CFDA 17.503	V	\/	Drawara One Time 220	001/405	40	400.00	Allegged for Deiroburgement	V	074400050	
23G001		Yes	Yes	Program One Time 23G	23X16F	10	100.00	Allowed for Reimbursement	Yes	074400050	
000004	Occupational Safety and Health_State Program	V	\/	Drawara One Time 220	001/400	40	400.00	Curan and add for Daire bure are and	V	074400004	
23G001	CFDA 17.503	Yes	Yes	Program One Time 23G	23X16G	10	100.00	Suspended for Reimbursement	Yes	074400031	
23G001	Occupational Safety and Health_State Program CFDA 17.503	Vac	Vac	Program One Time 23G	23X6FG	10	50.00	Allowed for Reimbursement	Yes	074400050	
236001		Yes	Yes	Program One Time 23G	23X6FG	10	50.00	Allowed for Reimbursement	res	074400050	
220004	Occupational Safety and Health_State Program CFDA 17.503	Vac	Vac	Brogram One Time 22C	227650	40	FO 00	Supposed for Boimburgoment	Vaa	074400004	
23G001		Yes	Yes	Program One Time 23G	23X6FG	10	50.00	Suspended for Reimbursement	Yes	074400031	
23G001	Occupational Safety and Health_State Program CFDA 17.503	Voo	Vac	Administration 23G	23A17F	10	100.00	Allowed for Reimbursement	Vaa	074400050	
236001		Yes	Yes	Auministration 23G	23A17F	10	100.00	Allowed for Reimbursement	Yes	074400050	
220004	Occupational Safety and Health_State Program CFDA 17.503	Voc	Voc	Administration 22G	22 4 1 7 0	10	100.00	Suspended for Poimburgement	Voc	074400034	
23G001		Yes	Yes	Administration 23G	23A17G	10	100.00	Suspended for Reimbursement	Yes	074400031	
23G001	Occupational Safety and Health_State Program CFDA 17.503	Yes	Vac	Administration 23G	23A17W	10	100.00	Allowed for Reimbursement	Vac	074400060	
236001		res	Yes	Auministration 23G	23A17VV	10	100.00	Allowed for Kelltiburserilett	Yes	074400060	
220004	Occupational Safety and Health_State Program	Voc	Voc	Administration 22G	224750	10	E0.00	Allowed for Poimbursoment	Voc	074400050	
23G001	CFDA 17.503	Yes	Yes	Administration 23G	23A7FG	10	50.00	Allowed for Reimbursement	Yes	074400050	

Major			Budget		Funding	Funding	Reim				
Program		Active	ing		Profile	Priority	Percent			Exp AR Unit	Rev AR Unit
	Major Program Name	Flag	Flag	Program Name				Suspense Status	Eligible		
23G001	Occupational Safety and Health_State Program CFDA 17.503	Yes	Yes	Administration 23G	23A7FG	10	50.00	Suspended for Reimbursement	Yes	074400031	
23G001	Occupational Safety and Health_State Program CFDA 17.503	Yes	Yes	Administration 23G	23A7FW	10	50.00	Allowed for Reimbursement	Yes	074400050	
23G001	Occupational Safety and Health_State Program CFDA 17.503	Yes	Yes	Administration 23G	23A7FW	10	50.00	Suspended for Reimbursement	Yes	074400060	
23G001	Occupational Safety and Health_State Program CFDA 17.503	Yes	Yes	Administration 23G	23GFED	10	100.00	Allowed for Reimbursement	Yes	074400050	
23G001	Occupational Safety and Health_State Program CFDA 17.503	Yes	Yes	Administration 23G	23GGFM	10	100.00	Suspended for Reimbursement	Yes	071100000	074400031
23G001	Occupational Safety and Health_State Program CFDA 17.503	Yes	Yes	Administration 23G	23GWSC	10	100.00	Allowed for Reimbursement	Yes	074400060	07 1100001
23G001	Occupational Safety and Health_State Program CFDA 17.503	Yes	Yes	Administration 23G WSCAA	23GWSC	10	100.00	Allowed for Reimbursement	Yes	074400060	
23G001	Occupational Safety and Health_State Program CFDA 17.503	Yes	Yes	Program 23G GFM	23GGFM	10	100.00	Suspended for Reimbursement	Yes	07-7-00000	074400031
23G001	Occupational Safety and Health_State Program CFDA 17.503	Yes	Yes	Program 23G	23GFED	10	100.00	Allowed for Reimbursement	Yes	074400050	074400031
23G001	Occupational Safety and Health_State Program CFDA 17.503	Yes	Yes	Program 23G	23GGFM	10	100.00	Suspended for Reimbursement	Yes	5. 1.00000	074400031
23G001	Occupational Safety and Health_State Program CFDA 17.503	Yes	Yes	Program 23G	23GWSC	10	100.00	Allowed for Reimbursement	Yes	074400060	074400001
23G001	Occupational Safety and Health_State Program CFDA 17.503	Yes	Yes	Program 23G	23P17F	10	100.00	Allowed for Reimbursement	Yes	074400050	
23G001	Occupational Safety and Health_State Program CFDA 17.503	Yes	Yes	Program 23G	23P17G	10	100.00	Suspended for Reimbursement	Yes	074400030	
23G001	Occupational Safety and Health_State Program CFDA 17.503	Yes	Yes	Program 23G	23P17W	10	100.00	Allowed for Reimbursement	Yes	074400060	
23G001	Occupational Safety and Health_State Program CFDA 17.503	Yes	Yes	Program 23G	23P7FG	10	50.00	Allowed for Reimbursement	Yes	074400050	
23G001	Occupational Safety and Health_State Program CFDA 17.503	Yes	Yes	Program 23G	23P7FG	10	50.00	Allowed for Reimbursement	Yes	074400030	
23G001	Occupational Safety and Health_State Program CFDA 17.503	Yes	Yes	Program 23G	23P7FW	10	50.00	Allowed for Reimbursement	Yes	074400051	
23G001	Occupational Safety and Health_State Program CFDA 17.503	Yes	Yes	Program 23G	23P7FW	10	50.00	Allowed for Reimbursement	Yes	074400060	
	Occupational Safety and Health_State Program										
23G001	Occupational Safety and Health_State Program	Yes	Yes	Program 23G WSCAA	23GWSC	10	100.00	Allowed for Reimbursement	Yes	074400060	
23G001	CFDA 17.503 Occupational Safety and Health_State Program	Yes	Yes	MS Indirect for 23G Federal	INDRCT	10	100.00	Allowed for Reimbursement	Yes	071400050	
23G001	CFDA 17.503 Occupational Safety and Health_State Program	Yes	Yes	MS Indirect for 23G GF Match MS Indirect for 23G WSCAA	INDRCG	10	100.00	Allowed for Reimbursement	Yes	074400031	
23G001	CFDA 17.503	Yes	Yes	Match	INDRCW	10	100.00	Allowed for Reimbursement	Yes	074400060	075000000
A60795	Virtual Contact Center - DOA	Yes	Yes	Virtual Contact Center - DOA	607950	10	100.00	Allowed for Reimbursement	Yes	075200080	075200080
A60795	Virtual Contact Center - DOA Adult Education - Basic Grants to States (ABE)	Yes	Yes	DOA/UI Virtual Contact Center Adult Basic Education-English	BVIRTL	10	100.00	Allowed for Reimbursement	Yes	075700080	
ABE000	CDFA 84.002	Yes	Yes	Literacy & Civics	ABE003	10	100.00	Allowed for Reimbursement	Yes	075400050	

Major			Budget		Funding	Funding	Reim				
Program		Active	ing		Profile	Priority	Percent			Exp AR Unit	Rev AR Unit
	Major Program Name	Flag	Flag	Program Name				Suspense Status	Eligible		
	A. I. I. S										
A DE000	Adult Education - Basic Grants to States (ABE)	V	\/	Adult Basic Education-General	A DE004	40	400.00	Allewed for Deimburgement	V	075400004	
ABE000	CDFA 84.002 Adult Education - Basic Grants to States (ABE)	Yes	Yes	Education Development Adult Basic Education-Basic	ABE001	10	100.00	Allowed for Reimbursement	Yes	075400031	
ABE000	CDFA 84.002	Yes	Yes	Grant to State	ABE002	10	31.00	Allowed for Reimbursement	Yes	075400050	
ABLOOD	Adult Education - Basic Grants to States (ABE)	103	103	Adult Basic Education-Basic	ABLOOZ	10	31.00	7 MOWER TOT TREMPORTED THE TEXT	103	07040000	
ABE000	CDFA 84.002	Yes	Yes	Grant to State	ABE002	10	69.00	Allowed for Reimbursement	Yes	075400031	
	Adult Education - Basic Grants to States (ABE)			Adult Basic Education-Basic							
ABE000	CDFA 84.002	Yes	Yes	Grant to State	ABE004	10	100.00	Allowed for Reimbursement	Yes	075500050	
	Adult Education - Basic Grants to States (ABE)			Adult Basic Education-Basic							
ABE000	CDFA 84.002	Yes	Yes	Grant to State	ABE14F	10	100.00	Allowed for Reimbursement	Yes	075400050	
	Adult Education - Basic Grants to States (ABE)			Adult Basic Education-Basic							
ABE000	CDFA 84.002	Yes	Yes	Grant to State	ABE15F	10	100.00	Allowed for Reimbursement	Yes	075400050	
	Adult Education - Basic Grants to States (ABE)	.,	.,	Adult Basic Education-Basic				0 116 5 1	.,		
ABE000	CDFA 84.002	Yes	Yes	Grant to State	ABE15G	10	100.00	Suspended for Reimbursement	Yes	075400031	
A D = 000	Adult Education - Basic Grants to States (ABE) CDFA 84.002	Vac	Vaa	Adult Basic Education-English Literacy & Civics	ABEFWD	40	400.00	Allowed for Reimbursement	Vaa	075500050	
ABE000	CDFA 04.002	Yes	Yes	Literacy & Civics	ABEFWD	10	100.00	Allowed for Reimbursement	Yes	075500050	
	Adult Education - Basic Grants to States (ABE)			Adult Basic Education-General							
ABE000	CDFA 84.002	Yes	Yes	Education Development	ABEGWD	10	100.00	Allowed for Reimbursement	Yes	075500031	
	Adult Education - Basic Grants to States (ABE)										
ABE000	CDFA 84.002	Yes	Yes	ABE GF Match	ABEGWD	10	100.00	Allowed for Reimbursement	Yes	075500031	
	Adult Education - Basic Grants to States (ABE)			Adult Basic Education-Basic							
ABE000	CDFA 84.002	Yes	Yes	Grant to State	ABEFWD	10	100.00	Allowed for Reimbursement	Yes	075500050	
	Adult Education - Basic Grants to States (ABE)			Adult Basic Education-Basic							
ABE000	CDFA 84.002	Yes	Yes	Grant to State	ABEGWD	10	100.00	Allowed for Reimbursement	Yes	075500031	
	Adult Education - Basic Grants to States (ABE)										
ABE000	CDFA 84.002	Yes	Yes	ABE Federal Indirect	INDRCT	10	100.00	Allowed for Reimbursement	Yes	071400050	
ABE000	Adult Education - Basic Grants to States (ABE) CDFA 84.002	Yes	Yes	ETS Indirect for Adult Basic Education WD	ETINDR	10	100.00	Allowed for Reimbursement	Yes	075110050	
ADEUUU	Adult Education - Basic Grants to States (ABE)	168	168	ETS Ind ABE English Literacy	ETINDK	10	100.00	Allowed for Reimbursement	168	075110050	
ABE000	CDFA 84.002	Yes	Yes	& Civics	ETINDR	10	100.00	Allowed for Reimbursement	Yes	075110050	
ADLOGO	Adult Education - Basic Grants to States (ABE)	103	103	ETS Ind for Adult Basic	LINDI	10	100.00	7 MOWOR FOI TROMINGUISMINI	103	070110000	
ABE000	CDFA 84.002	Yes	Yes	Support	ETINDR	10	100.00	Allowed for Reimbursement	Yes	075110050	
	Adult Education - Basic Grants to States (ABE)			ETS Ind for Adult Basic							
ABE000	CDFA 84.002	Yes	Yes	Support	ETINDR	10	100.00	Allowed for Reimbursement	Yes	075110050	
	Adult Education - Basic Grants to States (ABE)			MS Ind ABE English Literacy							
ABE000	CDFA 84.002	Yes	Yes	& Civics	INDRCT	10	100.00	Allowed for Reimbursement	Yes	071400050	
	Adult Education - Basic Grants to States (ABE)			ETS Ind for Adult Basic							
ABE000	CDFA 84.002	Yes	Yes	Support	INDRCT	10	100.00	Allowed for Reimbursement	Yes	071400050	
ADE000	Adult Education - Basic Grants to States (ABE)	\ \\ \\ \\ \\ \\ \\ \\ \\ \\ \\ \\ \\ \		ADE Endorel Indirect	INDDOT	40	400.00	Alleured for Deimburgeres	V	074 400050	
ABE000	CDFA 84.002	Yes	Yes	ABE Federal Indirect	INDRCT	10	100.00	Allowed for Reimbursement	Yes	071400050	
ACA000	AK Construction Academy	Yes	Yes	Alaska Construction Academy	WDGF00	10	100.00	Suspended for Reimbursement	No	075500030	
ACAUUU	AIX CONSTRUCTION ACQUEITY	162	162	Alaska Disaster Earthquake	WDGF00	10	100.00	Caspended for Ivelinbursement	INO	073300030	
AFODWG	Alaska Disaster Earthquake DWG CFDA 17.277	Yes	Yes	DWG- WD	AEQDWG	10	100.00	Allowed for Reimbursement	Yes	075500050	
. ILQDIII		103	103	ETS Indirect for AK	/ LQD	10	100.00		103	5.000000	
AEQDWG	Alaska Disaster Earthquake DWG CFDA 17.277	Yes	Yes	Earthquake DWG	ETINDR	10	100.00	Allowed for Reimbursement	Yes	075110050	
				MS Indirect for AK Earthquake							
AEQDWG	Alaska Disaster Earthquake DWG CFDA 17.277	Yes	Yes	DWG	INDRCT	10	100.00	Allowed for Reimbursement	Yes	071400050	

Major			Budget		Funding	Funding	Reim				
Program		Active	ing		Profile	Priority	Percent			Exp AR Unit	Rev AR Unit
	Major Program Name	Flag	Flag	Program Name				Suspense Status	Eligible		
	Apprenticeship USA Continuation Grants CFDA			App US2 Expansion							
APPUS2		Yes	Yes	Continuation	APPEWD	10	100.00	Allowed for Reimbursement	Yes	075500050	
	Apprenticeship USA Continuation Grants CFDA			ET Indirect for AppUS2							
APPUS2	17.285	Yes	Yes	Expansion	ETINDR	10	100.00	Allowed for Reimbursement	Yes	075110050	
	Apprenticeship USA Continuation Grants CFDA			MS Indirect for AppUS2							
APPUS2	17.285	Yes	Yes	Expansion	INDRCT	10	100.00	Allowed for Reimbursement	Yes	071400050	
				Apprenticeship USA State							
APPUSA	Apprenticeship USA Grants CFDA 17.285	Yes	Yes	Acelerator	APPEWD	10	100.00	Allowed for Reimbursement	Yes	075500050	
				App USA Expansion Base							
APPUSA	Apprenticeship USA Grants CFDA 17.285	Yes	Yes	Project	APPEWD	10	100.00	Allowed for Reimbursement	Yes	075500050	
				App USA Expansion Cap							
APPUSA	Apprenticeship USA Grants CFDA 17.285	Yes	Yes	Breaker Project	APPEWD	10	100.00	Allowed for Reimbursement	Yes	075500050	
				ETS Indirect for							
APPUSA	Apprenticeship USA Grants CFDA 17.285	Yes	Yes	Apprenticeship USA WD	ETINDR	10	100.00	Allowed for Reimbursement	Yes	075110050	
				ET Indirect for AppUSA							
APPUSA	Apprenticeship USA Grants CFDA 17.285	Yes	Yes	Expansion Base Project	ETINDR	10	100.00	Allowed for Reimbursement	Yes	075110050	
				ET Indirect for AppUSA							
APPUSA	Apprenticeship USA Grants CFDA 17.285	Yes	Yes	Expansion Cap Breaker Prj	ETINDR	10	100.00	Allowed for Reimbursement	Yes	075110050	
				MS Indirect for Apprenticeship							
APPUSA	Apprenticeship USA Grants CFDA 17.285	Yes	Yes	USA WD	INDRCT	10	100.00	Allowed for Reimbursement	Yes	071400050	
7.1. 0.07.		. 00	. 00	MS Indirect for AppUSA			.00.00			011100000	
APPUSA	Apprenticeship USA Grants CFDA 17.285	Yes	Yes	Expansion Base Project	INDRCT	10	100.00	Allowed for Reimbursement	Yes	071400050	
711 1 0071	Approximocomp dest crame of Bit 11.200	103	103	MS Indirect for AppUSA	INDICOT	10	100.00	7 tilowod for Ptolifibaroomorit	103	07 1400000	
VDDI ICV	Apprenticeship USA Grants CFDA 17.285	Yes	Yes	Expansion Cap Breaker Pri	INDRCT	10	100.00	Allowed for Reimbursement	Yes	071400050	
	ACL Assistive Technology CFDA 93.464	Yes	Yes	Assistive Technology	SPPJ01	10	100.00	Allowed for Reimbursement	Yes	077500050	
	ACL Assistive Technology CFDA 93.464	Yes	Yes	Assistive Tech Indirect	INDRCT	10	100.00	Allowed for Reimbursement	Yes	071400050	
	ACL Assistive Technology CFDA 93.464	Yes	Yes	AT VR Indirect federal	VRINDR	10	100.00	Allowed for Reimbursement	Yes	077100050	
ASTECH	ACL Assistive Technology CFDA 93.404	168	168	MS Indirect Assistive Tech	VKINDK	10	100.00	Allowed for Reimbursement	res	077100050	
ASTECH	ACL Assistive Technology CFDA 93.464	Yes	Yes	Leadership	INDDCT	10	100.00	Allowed for Reimbursement	Voc	071400050	
ASTECH	ACL Assistive Technology CFDA 93.404	162	168	·	INDRCT	10	100.00	Allowed for Reimbursement	Yes	07 1400050	
AOTEOU	ACL Assistive Technology CEDA 02 464	V	\/	MS Indirect Assistive Tech	INDDOT	40	400.00	Alleria d for Deiroburgement	V	074 400050	
ASTECH	ACL Assistive Technology CFDA 93.464	Yes	Yes	State Level	INDRCT	10	100.00	Allowed for Reimbursement	Yes	071400050	
	101 A : (; T 1 05D 100 101	.,	.,	VR Indirect Assistive Tech				All 16 D : 1			
ASTECH	ACL Assistive Technology CFDA 93.464	Yes	Yes	Leadership	VRINDR	10	100.00	Allowed for Reimbursement	Yes	077100050	
		.,	.,	VR Indirect Assistive Tech							
ASTECH	ACL Assistive Technology CFDA 93.464	Yes	Yes	State Level	VRINDR	10	100.00	Allowed for Reimbursement	Yes	077100050	
	Alternative Trade Adjustment Assistance Benefits			Alternative Trade Adjustment							
ATAA00	CFDA 17.225	Yes	Yes	Assistance Benefits	ATAAUI	10	100.00	Allowed for Reimbursement	Yes	075500050	
	Alternative Trade Adjustment Assistance Benefits			Alternative Trade Adjustment							
ATAA00	CFDA 17.225	Yes	Yes	Assistance Benefits	ATAAWD	10	100.00	Allowed for Reimbursement	Yes	075500050	
	Alternative Trade Adjustment Assistance Benefits			Alternative Trade Adjustment							
ATAA00	CFDA 17.225	Yes	Yes	Assistance (ATTA) Benefits	UI0001	10	100.00	Allowed for Reimbursement	Yes	075200050	
	Alternative Trade Adjustment Assistance Benefits			Alternative Trade Adjustment							
ATAA00	CFDA 17.225	Yes	Yes	Assistance (ATTA) Benefits	UIETS1	10	100.00	Allowed for Reimbursement	Yes	075100050	
B03900	DOL RSA with DOL	Yes	Yes	Wc .Net Upgrade And Rewrite	039000	10	100.00	Allowed for Reimbursement	Yes	07RS27756	
				WD-CO AWIB Apprenticeship							
	WD-CO AWIB Apprenticeship Coordinator	Yes	Yes	Coordinator	BWIBAC	10	100.00	Allowed for Reimbursement	Yes	07RS11207	

Major			Budget		Funding	Funding	Reim				
Program		Active	ing		Profile	Priority	Percent			Exp AR Unit	Rev AR Unit
	Major Program Name	Flag		Program Name				Suspense Status	Eligible		
		3		ICP MS - Commissioner's							
B14ICP	Indirect Revenue Transfer / MS-CO, LMI, AVTEC	Yes	Yes	Office	BICPCO	10	100.00	Allowed for Reimbursement	Yes	071100080	
D11101	manost teronas transfer / me ee, zm, /tt i ze	100	100	ICP MS - Labor Market	DIO! 00	10	100.00	7 1110 11 0 0 1 0 1 1 1 1 1 1 1 1 1 1 1	100	011100000	
B14ICP	Indirect Revenue Transfer / MS-CO, LMI, AVTEC	Yes	Yes	Information	BICPLM	10	100.00	Allowed for Reimbursement	Yes	071800080	
D11101	maneet terenae transfer / me ee, zm, /tt i ze	100	100	omaton	DIOI LIII	10	100.00	7 1110 11 0 0 1 0 1 1 1 1 1 1 1 1 1 1 1	100	011000000	
B14ICP	Indirect Revenue Transfer / MS-CO, LMI, AVTEC	Yes	Yes	ICP MS - AVTEC	BICPAV	10	100.00	Allowed for Reimbursement	Yes	078100080	
Billoi	manest neveral ransier, me ee, zim, niveze	100	100	7.1.20	DIOI 711	10	100.00	7 1110 11 0 0 1 0 1 1 1 1 1 1 1 1 1 1 1	100	01010000	
B17ALX	UI-DP ALEXSys Replacement	Yes	Yes	UI-DP ALEXSys Replacement	BALEXS	10	100.00	Allowed for Reimbursement	Yes	071700080	
B17CER	Certified Payroll Internet	Yes	Yes	Certified Payroll Internet	BCERTI	10	100.00	Allowed for Reimbursement	Yes	071700080	
DITOLIC	Columba Layron micriot	100	100	IT Support for Certificate of	DOLITI	10	100.00	7 1110 11 0 10 1 1 1 1 1 1 1 1 1 1 1 1 1	100	011100000	
B17COF	IT Support for Certificate of Fitness	Yes	Yes	Fitness	BCOFIT	10	100.00	Allowed for Reimbursement	Yes	071700080	
B17CRP	Certified Payroll	Yes	Yes	Certified Payroll	BCERTP	10	100.00	Allowed for Reimbursement	Yes	071700080	
2				DETS EGrAMS and	202		100.00			0.1.00000	
	DETS EGrAMS and Sharepoint Management			Sharepoint Management							
B17EGR		Yes	Yes	Support	661190	10	100.00	Allowed for Reimbursement	Yes	071700080	
220				DETS EGrAMS and	001.00		100.00			0	
	DETS EGrAMS and Sharepoint Management			Sharepoint Management							
B17EGR		Yes	Yes	Support	BEGRAM	10	100.00	Allowed for Reimbursement	Yes	071700080	
D20.1				WC-DP Systems	220.0		100.00			0.1.00000	
B17ENH	WC-DP Systems Enhancements	Yes	Yes	Enhancements	BEHNCE	10	100.00	Allowed for Reimbursement	Yes	071700080	
B17HEA	WD-DP Healthcare Tax Credit	Yes	Yes	Healthcare Tax Credit	BHEALT	10	100.00	Allowed for Reimbursement	Yes	071700080	
				Capital Unbudgeted							
	Capital Unbudgeted Management Info System -			Management Info System -							
B17ICE	ICM & Egrams	Yes	Yes	ICM & Egrams	BICMEG	10	100.00	Allowed for Reimbursement	Yes	07RS75901	
				DETS ICM Project							
B17ICM	DETS ICM Project Management Support	Yes	Yes	Management Support	661180	10	100.00	Allowed for Reimbursement	Yes	071700080	
				DETS ICM Project							
B17ICM	DETS ICM Project Management Support	Yes	Yes	Management Support	BICMPR	10	100.00	Allowed for Reimbursement	Yes	071700080	
B17SAR	SARA Software for DVR	Yes	Yes	SARA Software for DVR	BSARAS	10	100.00	Allowed for Reimbursement	Yes	071700080	
				UI-ASD DP Data Analytics							
B17SBR	UI-ASD DP Data Analytics SBR	Yes	Yes	SBR	BUISBR	10	100.00	Allowed for Reimbursement	Yes	071700080	
				WC-DP System Support &							
B17SUE	Workers' Comp System Support & Enhancements	Yes	Yes	Enhancements	BSUEHN	10	100.00	Allowed for Reimbursement	Yes	071700080	
	. ,			DVR CS-DP UI Wage Data							
B17UIW	DVR CS-DP UI Wage Data Export Software	Yes	Yes	Export Software	BWAGES	10	100.00	Allowed for Reimbursement	Yes	071700080	
				ACPE-LMI AK Performance							
B18APS	ACPE-LMI AK Performance Outcomes Report	Yes	Yes	Outcomes Report	BAPSLM	10	100.00	Allowed for Reimbursement	Yes	071800080	
B18SBR	UI-LMI Data Analytics SBR	Yes	Yes	UI-LMI Data Analytics SBR	BSBRLM	10	100.00	Allowed for Reimbursement	Yes	071800080	
	Wage Trajectories for Public and Private Sector			Wage Trajectories for Public							
B18WTR	Employees	Yes	Yes	and Private Sector Employees	BWTRAJ	10	100.00	Allowed for Reimbursement	Yes	071800080	
				DPA-WS Infrastructure							
B53IFH	DPA-WS Infrastructure Funding Agreement	Yes	Yes	Funding Agreement	BIFAHS	10	100.00	Allowed for Reimbursement	Yes	075300080	
				DVR-WS Infrastructures							
B53IFV	DVR-WS Infrastructures Funding Agreement	Yes	Yes	Funding Agreement	BIFADV	10	100.00	Allowed for Reimbursement	Yes	075300080	
	WD-WS Linking Employment Activities Program			WD-WS Linking Employment							
B53LEA	LEAP	Yes	Yes	Activities Program LEAP	BLEAPS	10	100.00	Allowed for Reimbursement	Yes	075300080	
				Reducing Recidivism Through							
B53REC	Reducing Recidivism Through Employment	Yes	Yes	Employment	BRECID	10	100.00	Allowed for Reimbursement	Yes	075300080	

Major			Budge	:	Funding	Funding	Reim				
Program		Active	ing		Profile	Priority	Percent			Exp AR Unit	Rev AR Unit
J. 1. 1. 1. 1. 1. 1. 1. 1. 1. 1. 1. 1. 1.	Major Program Name	Flag	Flag	Program Name				Suspense Status	Eligible		
				UI-WS Reemployment					- 3		
	UI-WS Reemployment Services and Eligibility			Services and Eligibility							
B53RES	Assessment	Yes	Yes	Assessment	BRESE2	10	100.00	Allowed for Reimbursement	Yes	075300080	
				WD-WS SCSEP Support for							
B53SEP	WD-WS SCSEP Support for OEC	Yes	Yes	OEC	BSCSEP	10	100.00	Allowed for Reimbursement	Yes	075300080	
B53WAA	WD-WS WIOA Adult	Yes	Yes	WD-WS WIOA Adult	BWIOAA	10	100.00	Allowed for Reimbursement	Yes	075300080	
				WD-WS WIOA Dislocated							
B53WAD	WD-WS WIOA Dislocated Worker	Yes	Yes	Worker	BWIOAD	10	100.00	Allowed for Reimbursement	Yes	075300080	
				Publications Work for TAA							
B57TAA	Publications Work for TAA HCTC	Yes	Yes	HCTC	BTAAHC	10	100.00	Allowed for Reimbursement	Yes	075700080	
				VIRTUAL CALL CENTER							
B57VCC	VIRTUAL CALL CENTER LICENSING	Yes	Yes	LICENSING	BVCCLI	10	100.00	Allowed for Reimbursement	Yes	075700080	
				Direct Data Processing							
B60130	Direct Data Processing Support by PCN 05-2099	Yes	Yes	Support by PCN 05-2099	601300	10	100.00	Allowed for Reimbursement	Yes	071700080	
				Direct Data Processing PCN							
B60130	Direct Data Processing Support by PCN 05-2099	Yes	Yes	05-2099	BDSPCN	10	100.00	Allowed for Reimbursement	Yes	071700080	
B61097	Executive Secretary Backup	Yes	Yes	Executive Secretary Backup	610970	10	100.00	Allowed for Reimbursement	Yes	076100080	
	5	.,	.,	o . b .				All 16 B : 1	.,		
B61097	Executive Secretary Backup	Yes	Yes	Executive Secretary Back-up	BEXECU	10	100.00	Allowed for Reimbursement	Yes	071120080	
B61097	Executive Secretary Backup	Yes	Yes	Executive Secretary Backup	BEXECU	10	100.00	Allowed for Reimbursement	Yes	071120080	
	LAMBER AGES OF A STATE OF THE AGE			LMI-DP ACPE Statewide							
D04000	LMI-DP ACPE Statewide Longitudinal Data	.,		Longitudinal Data System	040000	4.0	400.00	Aller and for Deire brown and		07470000	
B61800	System (SLDS) Partne	Yes	Yes	(SLDS) Partne	618000	10	100.00	Allowed for Reimbursement	Yes	071700080	
DC4000	LMI-DP ACPE Statewide Longitudinal Data	Vaa	Vaa	I MI DD SI DS Dortner Agency	DCI DCA	40	400.00	Allowed for Boimburgoment	V	074700000	
B61800	System (SLDS) Partne	Yes	Yes	LMI-DP SLDS Partner Agency	BSLDSA	10	100.00	Allowed for Reimbursement	Yes	071700080	
	Occupational Database Brancon Maintenance 8			Occupational Database							
B61801	Occupational Database Program Maintenance & Enhancements	Yes	Yes	Program Maintenance & Enhancements	618010	10	100.00	Allowed for Reimbursement	Yes	071700080	
DOTOUT	Lillancements	165	168		010010	10	100.00	Allowed for Reimbursement	165	071700060	
	Occupational Database Program Maintenance &			Occupational Database Program Maintenance &							
B61801	Enhancements	Yes	Yes	Enhancements	BODBME	10	100.00	Allowed for Reimbursement	Yes	071700080	
D01001	Limancements	165	162	AWIB Oversight - Funding	BODBINE	10	100.00	Allowed for Reimbursement	162	071700080	
B62115	AWIB Oversight - Funding from DVR	Yes	Yes	from DVR	621150	10	100.00	Allowed for Reimbursement	Yes	076100080	
D02110	AVVID OVERSIGHT 1 thanks from DVIC	103	103	WIB Oversight - Funding from	021100	10	100.00	Allowed for Reimburgement	103	070100000	
B62115	AWIB Oversight - Funding from DVR	Yes	Yes	DVR	BDVRCS	10	100.00	Allowed for Reimbursement	Yes	071120080	
DOZITO	7.11.2 Croinight 1 anding from 2.11.	100	100	AWIB Oversight - Funding	DDVINOC	10	100.00	/ III O TO GO TO TO TO TO TO GO TO	100	071120000	
B62115	AWIB Oversight - Funding from DVR	Yes	Yes	from DVR	BDVRCS	10	100.00	Allowed for Reimbursement	Yes	071120080	
502110	The state of the s			Worker's Compensation Data	22 11100		100.00			02000	
B63100	Worker's Compensation Data Systems Support	Yes	Yes	Systems Support	631000	10	100.00	Allowed for Reimbursement	Yes	071700080	
				.,							
B63100	Worker's Compensation Data Systems Support	Yes	Yes	WC Data Systems Support	BDSUPT	10	100.00	Allowed for Reimbursement	Yes	071700080	
				, , , , ,							
B63106	WC.Net Upgrade and Rewrite	Yes	Yes	WC.Net Upgrade and Rewrite	631060	10	100.00	Allowed for Reimbursement	Yes	07RS63106	
				WC-DP Fishermen's Fund							
B63500	WC-DP Fishermen's Fund Maintenance	Yes	Yes	Maintenance	635000	10	100.00	Allowed for Reimbursement	Yes	071700080	
				WC-DP Fishermen's Fund							
B63500	WC-DP Fishermen's Fund Maintenance	Yes	Yes	Maintenance	BFISHF	10	100.00	Allowed for Reimbursement	Yes	071700080	
B64000	Davis Bacon Wage Survey	Yes	Yes	Davis Bacon Wage Survey	640000	10	100.00	Allowed for Reimbursement	Yes	071800080	
B64000	Davis Bacon Wage Survey	Yes	Yes	Davis Bacon Wage Survey	BDAVIS	10	100.00	Allowed for Reimbursement	Yes	071800080	
				OSH Review Board for							
B64202	OSH Review Board for Administrative Support	Yes	Yes	Administrative Support	642020	10	100.00	Allowed for Reimbursement	Yes	071100080	

Major			Budget		Funding	Funding	Reim				
Program		Active	ing		Profile	Priority	Percent			Exp AR Unit	Rev AR Unit
	Major Program Name	Flag	Flag	Program Name				Suspense Status	Eligible		
				OSH Review Board							
B64202	OSH Review Board for Administrative Support	Yes	Yes	Administrative Support	BBOARD	10	100.00	Allowed for Reimbursement	Yes	071100080	
	Child Labor Safety & Health			Child Labor Safety & Health Inspects/Enforces-was							
B64203	Inspections/Enforcements	Yes	Yes	RSA0754203	642030	10	100.00	Allowed for Reimbursement	Yes	074200080	
B64203	Child Labor Safety & Health Inspections/Enforcements	Yes	Yes	Child Labor Safety and Health Inspections Enforcements	BCHILD	10	100.00	Allowed for Reimbursement	Yes	074200080	
				MI Occupational Safety							
B64204	MI Occupational Safety Inspections	Yes	Yes	Inspections	642040	10	100.00	Allowed for Reimbursement	Yes	074300080	
				MI Occupational Safety							
B64204	MI Occupational Safety Inspections	Yes	Yes	Inspections	BSAFET	10	100.00	Allowed for Reimbursement	Yes	074300080	
B65001	UI Release of Confidential Information	Yes	Yes	UI Release of Confidential Information	650010	10	100.00	Allowed for Reimbursement	Yes	075700080	
				WS-UI Release of Confidential							
B65001	UI Release of Confidential Information	Yes	Yes	Information	BCONFI	10	100.00	Allowed for Reimbursement	Yes	075700080	
B65002	Trade Adjustment Assistance Database Support	Yes	Yes	Trade Adjustment Assistance Database Support	650020	10	100.00	Allowed for Reimbursement	Yes	071700080	
D03002	Trade Adjustment Assistance Batabase Support	163	163	Database Support	030020	10	100.00	Allowed for Reimburgement	163	071700000	
B65002	Trade Adjustment Assistance Database Support	Yes	Yes	Trade Adjustment Assistance Database Support	BTAACS	10	100.00	Allowed for Reimbursement	Yes	071700080	
			.,	Trade Adjustment Assistance				All 16 B : 1			
B65002	Trade Adjustment Assistance Database Support	Yes	Yes	Database Support	BTRADE	10	100.00	Allowed for Reimbursement	Yes	071700080	
B65003	AWIB Oversight	Yes	Yes	AWIB Oversight	650030	10	100.00	Allowed for Reimbursement	Yes	076100080	
B65003	AWIB Oversight	Yes	Yes	AWIB Oversight - T&B WIB Oversight Workforce	BWORKS	10	100.00	Allowed for Reimbursement	Yes	071120080	
B65003	AWIB Oversight	Yes	Yes	Services	BWORKS	10	100.00	Allowed for Reimbursement	Yes	071120080	
B65003	AWIB Oversight	Yes	Yes	AWIB Oversight	BWORKS	10	100.00	Allowed for Reimbursement	Yes	071120080	
D03003	AWID Oversight	163	163	ETS Virtual Contact Center -	DWORKS	10	100.00	Allowed for Reimbargement	163	071120000	
B65004	ETS Virtual Contact Center - UI	Yes	Yes	UI	650040	10	100.00	Allowed for Reimbursement	Yes	075200080	
B65004	ETS Virtual Contact Center - UI	Yes	Yes	WD-UI Virtual Contact Center	BVTUAL	10	100.00	Allowed for Reimbursement	Yes	075700080	
B65004	ETS Virtual Contact Center - UI	Yes	Yes	WD-UI Virtual Contact Center	BVTUAL	10	100.00	Allowed for Reimbursement	Yes	075700080	
D03004	210 virtual contact center of	163	163	ETS-LMI Labor Market &	DVIOAL	10	100.00	Allowed for Reimburgement	163	073700000	
B65005	ETS-LMI Labor Market & Trends Anc/Jnu	Yes	Yes	Trends Anc/Jnu	650050	10	100.00	Allowed for Reimbursement	Yes	071800080	
B65005	ETS-LMI Labor Market & Trends Anc/Jnu	Yes	Yes	Labor Market and Trends ANC/JNU	BMARKT	10	100.00	Allowed for Reimbursement	Yes	071800080	
B65005	ETS-LMI Labor Market & Trends Anc/Jnu	Yes	Yes	Labor Market & Trends Anc/Jnu	BTREND	10	100.00	Allowed for Reimbursement	Yes	071800080	
				UI Reemployment Eligibility							
B65101	UI Reemployment Eligibility Assessment - ETS	Yes	Yes	Assessment - ETS	651010	10	100.00	Allowed for Reimbursement	Yes	075100080	
B65102	UI Reemployment Eligibility Assessment	Yes	Yes	UI Reemployment Eligibility Assessment	651020	10	100.00	Allowed for Reimbursement	Yes	071702080	
				UI Reemployment Eligibility							
B65102	UI Reemployment Eligibility Assessment	Yes	Yes	Assessment	BUIREA	10	100.00	Allowed for Reimbursement	Yes	071700080	
B65103	STEP/TVEP Tax Collection	Yes	Yes	STEP/TVEP Tax Collection	651030	10	50.00	Allowed for Reimbursement	Yes	071700080	
B65103	STEP/TVEP Tax Collection	Yes	Yes	STEP/TVEP Tax Collection	651030	10	50.00	Allowed for Reimbursement	Yes	071700080	
B65103	STEP/TVEP Tax Collection	Yes	Yes	STEP/TVEP Tax Collection	BTAXCO	10	100.00	Allowed for Reimbursement	Yes	071700080	

Major			Budget		Funding	Funding	Reim	1			
Program		Active			Profile	Priority	Percent			Exp AR Unit	Rev AR Unit
	Major Program Name	Flag	Flag	Program Name				Suspense Status	Eligible		
B65105	UI SIDES Implementation	Yes	Yes	UI SIDES Implementation	651050	10	100.00	Allowed for Reimbursement	Yes	071701080	
B65105	UI SIDES Implementation	Yes	Yes	UI SIDES Implementation	BSIDES	10	100.00	Allowed for Reimbursement	Yes	071701080	
B65106	Treasury Offset Project (TOP)	Yes	Yes	Treasury Offset Project (TOP)	651060	10	100.00	Allowed for Reimbursement	Yes	071700080	
B65106	Treasury Offset Project (TOP)	Yes	Yes	Treasury Offset Project	BUITOP	10	100.00	Allowed for Reimbursement	Yes	071700080	
B65107	UI BARTS Project	Yes	Yes	UI BARTS Project	651070	10	100.00	Allowed for Reimbursement	Yes	071703080	
B65107	UI BARTS Project	Yes	Yes	UI BARTS Project	BBARTS	10	100.00	Allowed for Reimbursement	Yes	071703080	
B65108	UI - LMI Actuarial Research	Yes	Yes	UI - LMI Actuarial Research	651080	10	100.00	Allowed for Reimbursement	Yes	071800080	
B65108	UI - LMI Actuarial Research	Yes	Yes	UI LMI Actuarial Research	BACTUA	10	100.00	Allowed for Reimbursement	Yes	071800080	
B65109	UI Profiling Services	Yes	Yes	UI Profiling Services	651090	10	100.00	Allowed for Reimbursement	Yes	071800080	
B65109	UI Profiling Services	Yes	Yes	UI Profiling Services	BUIPRF	10	100.00	Allowed for Reimbursement	Yes	071800080	
B65111	UI Management Tax Collection Support Services (STEP/TVEP)	Yes	Yes	UI Management Tax Collection Support Services (STEP/TVEP)	651110	10	100.00	Allowed for Reimbursement	Yes	075100080	
D03111	(STEF/TVEF)	165	165	(STEF/TVEF)	031110	10	100.00	Allowed for Reinibursement	168	075100060	
B65112	UI Reemployment Services Eligibility Assessment - ETS	Yes	Yes	UI Reemployment Services Eligibility Assessment - ETS	651120	10	100.00	Allowed for Reimbursement	Yes	075300080	
B65112	UI Reemployment Services Eligibility Assessment - ETS	Yes	Yes	UI/WS Reemployment Services Eligibiltiy RESEA	BRESEA	10	100.00	Allowed for Reimbursement	Yes	075300080	
B65605	Director's Office Management Administration	Voo	Yes	Director's Office Management Administration Support	656050	10	100.00	Allowed for Reimbursement	Voo	075100080	
D03003	Support	Yes	165	Adult Basic Education	030030	10	100.00	Allowed for Reimbursement	Yes	075100060	
B65606	Adult Basic Education Database Support	Yes	Yes	Database Support	656060	10	100.00	Allowed for Reimbursement	Yes	071700080	
200000				Adult Basic Education	000000		100.00			0	
B65606	Adult Basic Education Database Support	Yes	Yes	Database Support	BABEDB	10	100.00	Allowed for Reimbursement	Yes	071700080	
B66100	BSC ETS STEP Services	Yes	Yes	BSC ETS STEP Services	661000	10	100.00	Allowed for Reimbursement	Yes	075100080	
B66100	BSC ETS STEP Services	Yes	Yes	WD-WS STEP Services	BSTEPS	10	100.00	Allowed for Reimbursement	Yes	075300080	
B66101	STEP SCSEP Match	Yes	Yes	STEP SCSEP Match	661010	10	100.00	Allowed for Reimbursement	Yes	075100080	
	WIOA Rapid Response - Unemployment			WIOA Rapid Response -							
B66102	Insurance	Yes	Yes	Unemployment Insurance	661020	10	100.00	Allowed for Reimbursement	Yes	075200080	
	WIOA Rapid Response - Unemployment			WD-UI WIOA Rapid							
B66102	Insurance	Yes	Yes	Response	BWIORR	10	100.00	Allowed for Reimbursement	Yes	075700080	
B66103	WIOA Youth Program - AVTEC	Yes	Yes	WIOA Youth Program - AVTEC	661030	10	100.00	Allowed for Reimbursement	Yes	078100080	
D00100	Wie/Croduit rogidin /Wiles	103	103	WIOA Youth Program -	001000	10	100.00	/ liewed for remindredment	103	070100000	
B66103	WIOA Youth Program - AVTEC	Yes	Yes	AVTEC	BYOUTH	10	100.00	Allowed for Reimbursement	Yes	078100080	
D00405	Manufacture Instruction 0 Operation in A 1 A 1 II	.,		Workforce Innovation &	004005	4.0	400.00	Allers of few Deireks was and		07540005	
B66108	Workforce Innovation & Opportunity Act-Adult	Yes	Yes	Opportunity Act-Adult	661080	10	100.00	Allowed for Reimbursement	Yes	075100080	
B66108	Workforce Innovation & Opportunity Act-Adult	Yes	Yes	Workforce Innovation & Opportunity Act-Adult	661080	20	100.00	Allowed for Reimbursement	Yes	075100080	
				Workforce Innovation &							
B66108	Workforce Innovation & Opportunity Act-Adult	Yes	Yes	Opportunity Act-Adult	661080	30	100.00	Allowed for Reimbursement	Yes	075100080	
B66109	BSC ETS TVEP Services	Yes	Yes	BSC ETS TVEP Services	661090	10	100.00	Allowed for Reimbursement	Yes	075100080	
B66110	WIOA - Local Administration	Yes	Yes	WIOA - Local Administration	661100	10	100.00	Allowed for Reimbursement	Yes	075100080	
B66110	WIOA - Local Administration	Yes	Yes	WD-WS WIOA Local Administration	BLOCAL	10	100.00	Allowed for Reimbursement	Yes	075300080	
				WIOA - Dislocated Worker &							
B66111	WIOA - Dislocated Worker & Rapid Response	Yes	Yes	Rapid Response	661110	10	100.00	Allowed for Reimbursement	Yes	075100080	

Major			Budget	<u> </u>	Funding	Funding	Reim				
Program		Active	ing		Profile	Priority	Percent			Exp AR Unit	Rev AR Unit
	Major Program Name	Flag	Flag	Program Name				Suspense Status	Eligible		
				Alaska Health Care Academy							
B66113	Alaska Health Care Academy Project	Yes	Yes	Project	661130	10	100.00	Allowed for Reimbursement	Yes	078100080	078100080
				Alaska Health Care Academy							
B66113	Alaska Health Care Academy Project	Yes	Yes	Project	661130	20	100.00	Allowed for Reimbursement	Yes	078101080	078101080
				STEP Support by Anch Grants							
B66115	STEP Support by Anch Grants Staff	Yes	Yes	Staff	661150	10	100.00	Allowed for Reimbursement	Yes	075100080	
				WIA Dislocated Worker							
	WIA Dislocated Worker Training - National			Training - National Emergency							
B66117	Emergency Grant (D	Yes	Yes	Grant (D	661170	10	100.00	Allowed for Reimbursement	Yes	075100080	
	WIA Dislocated Worker Training - National			WIA Dislocated Worker							
B66117	Emergency Grant (D	Yes	Yes	Training - NEG	BNEGSP	10	100.00	Allowed for Reimbursement	Yes	075300080	
	4 10 1944 LOTED 4 1 1 ODD	.,	.,	Annual Support WIA and				All 16 B : 1	.,		
B66120	Annual Support WIA and STEP Analysis ODB	Yes	Yes	STEP Analysis ODB	661200	10	100.00	Allowed for Reimbursement	Yes	071800080	
D00400	Annual Cumpart WIA and CTED Analysis ODD	\/	V	Annual Support WIA and	DIMAGED	40	400.00	Allerred for Deimburgement	V	074000000	
B66120	Annual Support WIA and STEP Analysis ODB	Yes	Yes	STEP Analysis (ODB)	BWASTP	10	100.00	Allowed for Reimbursement	Yes	071800080	
B66121	WIOA - Adult Merged Staff	Yes	Yes	WIOA - Adult Merged Staff	661210	10	100.00	Allowed for Reimbursement	Yes	075101080	
	WIOA - Dislocated Worker & Rapid Response for			WIOA - Dislocated Worker &							
B66122	Merged Staff	Yes	Yes	Rapid Response for Merged Staff	661220	10	100.00	Allowed for Reimbursement	Yes	075102080	
D00122	Weiged Stall	168	168	WIA Dislocated Worker NEG	001220	10	100.00	Allowed for Reimbursement	168	075102060	
B66123	WIA Dislocated Worker NEG for Merged Staff	Yes	Yes	for Merged Staff	661230	10	100.00	Allowed for Reimbursement	Yes	075100080	
D00123	WIOA Youth - Anchorage Grant Staff - Merged	162	165	WIOA Youth - Anchorage	001230	10	100.00	Allowed for Reimbursement	169	075100080	
B66124	Staff	Yes	Yes	Grant Staff - Merged Staff	661240	10	100.00	Allowed for Reimbursement	Yes	075103080	
B66125	FY16 WIOA Statewide - Merged	Yes	Yes	WIOA Statewide - Merged	661250	10	100.00	Allowed for Reimbursement	Yes	075100080	
D00120	T TO WIE/Colatewide Merged	103	103	ACA - DETS - Alaska	001200	10	100.00	/ liewed for resimbardement	103	073100000	
B66800	ACA - DETS - Alaska Construction Academy	Yes	Yes	Construction Academy	668000	10	100.00	Allowed for Reimbursement	Yes	075100080	
200000		. 00		AWIB Oversight - Funding	000000		100100			0.0.0000	
B67106	AWIB Oversight - Funding From AVTEC	Yes	Yes	From AVTEC	671060	10	100.00	Allowed for Reimbursement	Yes	076100080	
	ŭ j			AWIB Oversight - Funding							
B67106	AWIB Oversight - Funding From AVTEC	Yes	Yes	from AVTEC	BAVTEC	10	100.00	Allowed for Reimbursement	Yes	071120080	
				AWIB Oversight - Funding							
B67106	AWIB Oversight - Funding From AVTEC	Yes	Yes	from AVTEC	BAVTEC	10	100.00	Allowed for Reimbursement	Yes	071120080	
B67110	AVTEC Facilities Maintenance	Yes	Yes	AVTEC Facilities Maintenance	671100	10	100.00	Allowed for Reimbursement	Yes	078200080	
B67110	AVTEC Facilities Maintenance	Yes	Yes	AVTEC Facilities Maintenance	BAVTFM	10	100.00	Allowed for Reimbursement	Yes	078200080	
	AVTEC Facilities Maintenance Supplemental			AVTEC Facilities Maintenance							
B67130	Support	Yes	Yes	Supplemental Support	671300	10	100.00	Allowed for Reimbursement	Yes	078201080	
	AVTEC Facilities Maintenance Supplemental			AVTEC FM Supplemental							
B67130	Support	Yes	Yes	Support	BSUPPT	10	100.00	Allowed for Reimbursement	Yes	078201080	
B67200	First Lake Facility Oversight	Yes	Yes	First Lake Facility Oversight	672000	10	100.00	Allowed for Reimbursement	Yes	07RS67200	
B67200	First Lake Facility Oversight	Yes	Yes	First Lake Facility Oversight	BFLAKE	10	100.00	Allowed for Reimbursement	Yes	07RS67200	
D07000	AVTEC Deferred Maintenance - Personal			AVTEC Deferred Maintenance	070000	40	400.00	Allowed for Deireburger	.,	0700000	
B67300	Services	Yes	Yes	- Personal Services	673000	10	100.00	Allowed for Reimbursement	Yes	078200090	
	NATEO D. C. LIMITA			NATEO D. C. LIMITA							
D07000	AVTEC Deferred Maintenance - Personal	V	V	AVTEC Deferred Maintenance	DDMDOV	40	100.00	Allowed for Boirehuman	V	07000000	
B67300	Services	Yes	Yes	- Personal Services	BDMPSX	10	100.00	Allowed for Reimbursement	Yes	078200090	
D67000	Applied Technology Shop Oversight and Support	V	V	Applied Technology Shop	670000	40	100.00	Allowed for Reimbursement	V	07000	
B67900	Applied Technology Shop Oversight and Support	Yes	res	Oversight and Support	679000	10	100.00	Allowed for Reimbursement	Yes	07RS67900	

Major			Budget		Funding	Funding	Reim				
Program		Active	ing		Profile	Priority	Percent				Rev AR Unit
	Major Program Name	Flag	Flag	Program Name				Suspense Status	Eligible		
D700DI	MD DVD NILE DWG (ODIGID)			WD-DVR NHE DWG	DODIOD	4.0	400.00	Allowed for Deirekwasens	.,	075007007	
B72OPI	WD-DVR NHE DWG (OPIOID)	Yes	Yes	(OPIOID) DEED-AVTEC AEG/APS Post	BOPIOD	10	100.00	Allowed for Reimbursement	Yes	07RS07207	
B81AEG	DEED-AVTEC AEG/APS Post Secondary Grants	Yes	Yes	Secondary Grants	BAEGPS	10	100.00	Allowed for Reimbursement	Yes	078100080	
B81ASM	CED-AVTEC ASMI Chef Tour	Yes	Yes	ASMI AVTEC Chef Tour	BASMIC	10	100.00	Allowed for Reimbursement	Yes	078100080	
DOTACINI	OEB /WTEO / IOI/III OTIOI TOUI	103	103	CTRE Instructor Professional	DAGINIO	10	100.00	7 HOWER TOT TROMBER COMMON	103	070100000	
B81CTE	CTRE Instructor Professional Development	Yes	Yes	Development	BPERKI	10	100.00	Allowed for Reimbursement	Yes	078100080	
				UAS FIRE FIGHTING							
B81FIR	UAS FIRE FIGHTING TRAINING	Yes	Yes	TRAINING	BFIREF	10	100.00	Allowed for Reimbursement	Yes	07RS08107	
				DEED-AVTEC Higher							
B81HEP	DEED-AVTEC Higher Education HE 19.170.03	Yes	Yes	Education HE 19.170.03	BHEPER	10	100.00	Allowed for Reimbursement	Yes	078100080	
	Maritime Sector Engineering Program			Maritime Sector Engineering							
B81MAR	Development	Yes	Yes	Program Development	BMARIT	10	100.00	Allowed for Reimbursement	Yes	078100080	
DOADED	Direct Coopeday, Childont Instruction ACTA	V	V	Direct Secondary Student Instruction ASTA	PPERKO	40	400.00	Allevia d for Deiroburgement	\/	070400000	
B81PER	Direct Secondary Student Instruction ASTA	Yes	Yes	UAF-AVTEC Basic and	BPERKS	10	100.00	Allowed for Reimbursement	Yes	078100080	
	UAF-AVTEC Basic and Advanced Training for			Advanced Training for Polar							
B81POL	Polar Operations	Yes	Yes	Operations	BPOLAR	10	100.00	Allowed for Reimbursement	Yes	078100080	
DOTI OL	Total Operations	103	103	Operations	DI OLAIK	10	100.00	/ liewed for realingateoment	103	070100000	
	CTE Teacher Practicums for Professional			CTE Teacher Practicums for							
B81PRC	Development	Yes	Yes	Professional Development	BPERK2	10	100.00	Allowed for Reimbursement	Yes	07RS08107	
B81TET	TET DWG Curriculum Build	Yes	Yes	TET DWG Curriculum Build	BTETDW	10	100.00	Allowed for Reimbursement	Yes	07RS08107	
				AVTEC FACILITIES							
	AVTEC FACILITIES MAINTENANCE COSTS			MAINTENANCE COSTS							
B81UNB	UNBUDGETED	Yes	Yes	UNBUDGETED	BUNBUD	10	100.00	Allowed for Reimbursement	Yes	07RS08207	
				GOV-AVTEC Deferred							
B822AV	GOV-AVTEC Deferred Maintenance	Yes	Yes	Maintenance	B02CIP	10	100.00	Allowed for Reimbursement	Yes	07RS01822	
B82AVT	GOV-AVTEC Deferred Maintenance	Yes	Yes	GOV-AVTEC Deferred Maintenance	BAVTDM	10	100.00	Suspended for Reimbursement	Yes	07RS01821	
B8ZAV I	GOV-AVIEC Deferred Maintenance	res	res	GOV-AVTEC Deferred	BAVIDIVI	10	100.00	Suspended for Reimbursement	res	07K501821	
B82AVT	GOV-AVTEC Deferred Maintenance	Yes	Yes	Maintenance	BAVTDM	5	100.00	Allowed for Reimbursement	Yes	07RS01821	
DOZAVI	Seward Swenson Property Sub-Lease Space	163	163	DNR-AVTEC Seward	DAVIDIVI	3	100.00	Allowed for Reimburgement	163	071001021	
B82SWE	' '	Yes	Yes	Swenson Property	BSWENS	10	100.00	Allowed for Reimbursement	Yes	078200080	
				AVTEC Facilities Maintenance							
B82UTI	AVTEC Facilities Maintenance Utilities	Yes	Yes	Utilities	BUTILI	10	100.00	Allowed for Reimbursement	Yes	078201080	
				Basic Support (Client							
	Rehabilitation Services_Grants to States CFDA			Services) Converted SY15							
BASSUP		Yes	Yes	ENs	BASCNV	10	100.00	Allowed for Reimbursement	Yes	077200050	
	Rehabilitation Services_Grants to States CFDA			Pre Employment Transition							
BASSUP	84.126	Yes	Yes	Svcs-Student	BSF17F	10	100.00	Allowed for Reimbursement	Yes	077200050	
DAGGUE	Rehabilitation Services_Grants to States CFDA	\ \ \	V	Pre Employment Transition	DOCUEE	4.0	400.00	Allegged for Deinstrum		07700005	
BASSUP	84.126	Yes	Yes	Svcs-Student	BSSUPF	10	100.00	Allowed for Reimbursement	Yes	077200050	
BASSUP	Rehabilitation Services_Grants to States CFDA 84.126	Yes	Yes	Basic Support (Client Services)	BSF15A	10	100.00	Allowed for Reimbursement	Yes	077200050	
DAGGOP	Rehabilitation Services_Grants to States CFDA	169	169	Basic Support (Client	DOF TOA	10	100.00	Allowed for Kellinguiseriletti	169	077200050	
BASSUP	84.126	Yes	Yes	Services)	BSF15A	20	0.00	Suspended for Reimbursement	Yes		
2, 10001	Rehabilitation Services_Grants to States CFDA	100	. 03	Basic Support (Client	DOI 10/1	20	0.00		103		
BASSUP	84.126	Yes	Yes	Services)	BSF15G	10	100.00	Suspended for Reimbursement	Yes	077200031	
	Rehabilitation Services_Grants to States CFDA			Basic Support (Client				· ·			
BASSUP	84.126	Yes	Yes	Services)	BSF16A	10	100.00	Suspended for Reimbursement	Yes	077200031	

Major			Budget		Funding	Funding	Reim				
Program		Active	ing		Profile	Priority	Percent			Exp AR Unit	Rev AR Unit
	Major Program Name	Flag	Flag	Program Name				Suspense Status	Eligible		
	Rehabilitation Services_Grants to States CFDA	.,	.,	Basic Support (Client				All 16 B : 1	.,		
BASSUP	84.126	Yes	Yes	Services)	BSF16A	20	0.00	Allowed for Reimbursement	Yes	077200050	
BASSUP	Rehabilitation Services_Grants to States CFDA 84.126	Yes	Yes	Basic Support (Client Services)	BSF16B	10	100.00	Allowed for Reimbursement	Yes	077200050	
BASSUP	Rehabilitation Services_Grants to States CFDA	res	res	Basic Support (Client	BSF 10B	10	100.00	Allowed for Reimbursement	res	077200050	
BASSUP	84.126	Yes	Yes	Services)	BSF17F	10	100.00	Allowed for Reimbursement	Yes	077200050	
DAGGOI	Rehabilitation Services Grants to States CFDA	163	163	Basic Support (Client	DOI 171	10	100.00	Allowed for Reinibursement	163	077200030	
BASSUP	84.126	Yes	Yes	Services)	BSF17G	10	100.00	Suspended for Reimbursement	Yes	077200031	
	Rehabilitation Services_Grants to States CFDA			Basic Support (Client							
BASSUP	84.126	Yes	Yes	Services)	BSSUPF	10	100.00	Allowed for Reimbursement	Yes	077200050	
	Rehabilitation Services_Grants to States CFDA			Basic Support (Client							
BASSUP	84.126	Yes	Yes	Services)	BSSUPG	10	100.00	Suspended for Reimbursement	Yes	077200031	
	Rehabilitation Services_Grants to States CFDA			Basic Support (Client							
BASSUP	84.126	Yes	Yes	Services)	CSBS01	10	100.00	Allowed for Reimbursement	Yes	077200050	
	Rehabilitation Services_Grants to States CFDA			Basic Support (Client							
BASSUP	84.126	Yes	Yes	Services)	CSBS01	10	0.00	Allowed for Reimbursement	Yes	077200031	
DAGGUD	Rehabilitation Services_Grants to States CFDA	.,	.,	Basic Support (Client	5001150	4.0	400.00	Over and of the Delimber and	.,	07700004	
BASSUP	84.126	Yes	Yes	Services) GFM	BSSUPG	10	100.00	Suspended for Reimbursement	Yes	077200031	
BASSUP	Rehabilitation Services_Grants to States CFDA 84.126	Yes	Voo	DVR Basic Support Indirect Federal	INDRCT	10	100.00	Allowed for Reimbursement	Yes	071400050	
BASSUP	Rehabilitation Services Grants to States CFDA	res	Yes	Basic Support VR Indirect	INDRUI	10	100.00	Allowed for Reimbursement	res	07 1400050	
BASSUP	84.126	Yes	Yes	Federal	VRINDR	10	100.00	Allowed for Reimbursement	Yes	077100050	
DAGGOI	Rehabilitation Services_Grants to States CFDA	163	163	MS Indirect Basic Support	VICINDIC	10	100.00	Allowed for Reinibursement	163	077100030	
BASSUP	84.126	Yes	Yes	federal	INDRCT	10	100.00	Allowed for Reimbursement	Yes	071400050	
27.000.	Rehabilitation Services_Grants to States CFDA			MS Indirect for Prior Yr BS			.00.00			011100000	
BASSUP	84.126	Yes	Yes	federal	INDRCT	10	100.00	Allowed for Reimbursement	Yes	071400050	
	Rehabilitation Services_Grants to States CFDA			MS Indirect Basic Support							
BASSUP	84.126	Yes	Yes	match	INDRCG	10	100.00	Allowed for Reimbursement	Yes	077200031	
	Rehabilitation Services_Grants to States CFDA										
BASSUP	84.126	Yes	Yes	MS Indirect for BS PETS	INDRCT	10	100.00	Allowed for Reimbursement	Yes	071400050	
	Rehabilitation Services_Grants to States CFDA			VR Indirect Basic Support							
BASSUP	84.126	Yes	Yes	federal	VRINDR	10	100.00	Allowed for Reimbursement	Yes	077100050	
	Rehabilitation Services_Grants to States CFDA	.,	.,	VR Indirect for Prior Yr BS				All 16 B : 1	.,		
BASSUP	84.126	Yes	Yes	federal	VRINDR	10	100.00	Allowed for Reimbursement	Yes	077100050	
DACCLID	Rehabilitation Services_Grants to States CFDA 84.126	Vac	Vaa	VR Indirect Basic Support match	VOINDM	40	100.00	Supponded for Beimburgement	Vac	077000014	
BASSUP	Rehabilitation Services_Grants to States CFDA	Yes	Yes	materi	VRINDM	10	100.00	Suspended for Reimbursement	Yes	077200031	
BASSUP	84.126	Yes	Yes	VR Indirect for BS PETS	VRINDR	10	100.00	Allowed for Reimbursement	Yes	077100050	
DASSUF	04.120	165	165	VIX III direct for BS 1 E 13	VKINDK	10	100.00	Allowed for Reimbursement	165	077100030	
	DP Operations Management and Network			DP Operations Management							
BDPOPS	Services	Yes	Yes	and Network Services	BDPOPS	10	100.00	Allowed for Reimbursement	Yes	071700080	
				State Chance Business							
BEPCHA	State Chance Business Enterprise Program	Yes	Yes	Enterprise Program	CHNCEF	10	100.00	Suspended for Reimbursement	Yes	077200068	
	Federal Randolph Shepard Business Enterprise			Federal Randolph Shepard							
BEPRAN	Program	Yes	Yes	Business Enterprise Program	SHPRDF	10	100.00	Suspended for Reimbursement	Yes	077200069	
	Compensation and Working Conditions CFDA										
BLSOSH	17.005	Yes	Yes	Annual Survey Fed	BLOSHF	10	100.00	Allowed for Reimbursement	Yes	071800050	
	Compensation and Working Conditions CFDA		.,					All 16 B 1			
BLSOSH	17.005	Yes	Yes	Annual Survey	BLOSFW	10	50.00	Allowed for Reimbursement	Yes	071800050	

Major			Budget		Funding	Funding	Reim				
Program		Active	ing		Profile	Priority	Percent			Exp AR Unit	Rev AR Unit
	Major Program Name	Flag	Flag	Program Name				Suspense Status	Eligible		
	Compensation and Working Conditions CFDA										
BLSOSH		Yes	Yes	Annual Survey	BLOSFW	10	50.00	Allowed for Reimbursement	Yes	071800060	
	Compensation and Working Conditions CFDA										
BLSOSH	17.005	Yes	Yes	Annual Survey	BLOSHF	10	100.00	Allowed for Reimbursement	Yes	071800050	
	Compensation and Working Conditions CFDA										
BLSOSH	17.005	Yes	Yes	Annual Survey	BLOSHW	10	100.00	Allowed for Reimbursement	Yes	071800060	
	Compensation and Working Conditions CFDA										
BLSOSH	17.005	Yes	Yes	Annual Survey WSC	BLOSHW	10	100.00	Allowed for Reimbursement	Yes	071800060	
	Companyation and Warking Conditions CEDA			Consult of Fatal Ossumational							
DI 000II	Compensation and Working Conditions CFDA	\/	\/	Census of Fatal Occupational	DI COLIE	40	400.00	Allegged for Deimbergedent	\/	074000050	
BLSOSH	17.005	Yes	Yes	Injuries (CFOI) Fed	BLOSHF	10	100.00	Allowed for Reimbursement	Yes	071800050	
	Compensation and Working Conditions CFDA			Census of Fatal Occupational							
BLSOSH		Yes	Yes	Injuries (CFOI)	BLOSFW	10	50.00	Allowed for Reimbursement	Yes	071800050	
DEGOGIT	17.500	163	163	injunes (or or)	DEOSI W	10	30.00	Allowed for Reimburgement	163	07 1000030	
	Compensation and Working Conditions CFDA			Census of Fatal Occupational							
BLSOSH	17.005	Yes	Yes	Injuries (CFOI)	BLOSFW	10	50.00	Allowed for Reimbursement	Yes	071800060	
22000				,	2200		00.00			0000000	
	Compensation and Working Conditions CFDA			Census of Fatal Occupational							
BLSOSH	17.005	Yes	Yes	Injuries (CFOI)	BLOSHF	10	100.00	Allowed for Reimbursement	Yes	071800050	
				, , ,							
	Compensation and Working Conditions CFDA			Census of Fatal Occupational							
BLSOSH	17.005	Yes	Yes	Injuries (CFOI)	BLOSHW	10	100.00	Allowed for Reimbursement	Yes	071800060	
	Compensation and Working Conditions CFDA			Census of Fatal Occupational							
BLSOSH	17.005	Yes	Yes	Injuries (CFOI)	BLOSHW	10	100.00	Allowed for Reimbursement	Yes	071800060	
	Compensation and Working Conditions CFDA			MS Indirect for Annual Survey							
BLSOSH	17.005	Yes	Yes	federal	INDRCT	10	100.00	Allowed for Reimbursement	Yes	071400050	
	Compensation and Working Conditions CFDA			MS Indirect for Annual Survey							
BLSOSH	17.005	Yes	Yes	WSCAA	INDRCW	10	100.00	Allowed for Reimbursement	Yes	071800060	
	Compensation and Working Conditions CFDA										
BLSOSH	17.005	Yes	Yes	MS Indirect for CFOI federal	INDRCT	10	100.00	Allowed for Reimbursement	Yes	071400050	
	Compensation and Working Conditions CFDA										
BLSOSH	17.005	Yes	Yes	MS Indirect for CFOI WSCAA	INDRCW	10	100.00	Allowed for Reimbursement	Yes	071800060	
				WD-WIB Oversight - OS							
	WD-WIB Oversight	Yes	Yes	STEP	BWORKD	10	100.00	Allowed for Reimbursement	Yes	071120080	
	WD-WIB Oversight	Yes	Yes	WD-WIB Oversight	BWORKD	10	100.00	Allowed for Reimbursement	Yes	071120080	
	WD-WIB Oversight	Yes	Yes	WD-WIB Oversight	BWORKD	10	100.00	Allowed for Reimbursement	Yes	071120080	
RMDMIB	WD-WIB Oversight	Yes	Yes	WD-WIB Oversight	BWORKD	10	100.00	Allowed for Reimbursement	Yes	071120080	
D40001:	Construction Contractor and Electrical/Mechanical			CED CON Floated (MA - It 1871)	DIAIL IOOF:	4.0	400.00	Allewed for Daire burns and		07400000	
D42CON	Admin	Yes	Yes	CED CON Electric/Mech WH	BWHCON	10	100.00	Allowed for Reimbursement	Yes	074200080	
D4000N	Construction Contractor and Electrical/Mechanical	Vaa	Vas	CED CON Floatrio/Most Mi	DMICON	10	100.00	Allowed for Boimburgoment	V	074200000	
D42CON	Admin	Yes	Yes	CED CON Electric/Mech MI	BMICON	10	100.00	Allowed for Reimbursement	Yes	074300080	
	Energy Coats and Burel Aleeka Out misseties:			Energy Costs and Rural							
D60001	Energy Costs and Rural Alaska Out-migration: AkDOL&WD	No	No	Alaska Out-Migration: AkDOL&WD	BAEARM	10	100.00	Allowed for Reimbursement	Voc	071800080	
ויטטטטו	ANDOLGIVID	INU	INO		DAEARIVI	10	100.00	VIIOMED IOI VEILIDUISEILIEIII	Yes	07 1000080	
	Energy Costs and Rural Alaska Out-migration:			Energy Costs and Rural Alaska Out-migration:							
	0,			AkDOL&WD	600011	10	100.00	Allowed for Reimbursement	Yes	071800080	
D60001	AkDOL&WD	N ₁									
D60001	AkDOL&WD	No	No	CNA Testing Space and	600011	10	100.00	Allowed for Reimbursement	162	071800080	

Major			Budget		Funding	Funding	Reim				
Program		Active	ing		Profile	Priority	Percent				Rev AR Unit
	Major Program Name	Flag	Flag	Program Name				Suspense Status	Eligible		
DOOOEO	CNA Testing Coope and Equipment Hoose	\/	V	CNA Testing Space and	000504	40	400.00	Allegged for Deimbergedent	\/	070400000	
D60052	CNA Testing Space and Equipment Usage	Yes	Yes	Equipment Usage	600521	10	100.00	Allowed for Reimbursement	Yes	078100080	
	Construction Contractor Enforcement Program			Construction Contractor Enforcement Program and							
D60054	and Electrical/M	Yes	Yes	Electrical/M	600540	10	14.34	Allowed for Reimbursement	Yes	074200080	074200080
D00034	and Electrical/IVI	168	168	Construction Contractor	600540	10	14.34	Allowed for Reimbursement	162	074200060	074200000
	Construction Contractor Enforcement Program			Enforcement Program and							
D60054	and Electrical/M	Yes	Yes	Electrical/M	600540	10	85.66	Allowed for Reimbursement	Yes	074300080	074300080
D00004	and Electrical/W	163	163	Bulk Fuel & Power Plant	000340	10	00.00	Allowed for Reimburgement	163	074300000	074300000
D60223	Bulk Fuel & Power Plant Operator Training	Yes	Yes	Operator Training	BBULKF	10	100.00	Allowed for Reimbursement	Yes	078100080	
D00223	Built del a l'ower l'iait Operator Training	163	163	Bulk Fuel & Power Plant	DDOLKI	10	100.00	Allowed for Reimburgement	163	070100000	
D60223	Bulk Fuel & Power Plant Operator Training	Yes	Yes	Operator Training	602230	10	100.00	Allowed for Reimbursement	Yes	078100080	
D00223	Built doi a rower riam operator training	103	103	Disability Employment	002250	10	100.00	7 tilowed for Ptolifibarcomont	103	070100000	
				Initiative Workforce							
DEI0ES	Disability Employment Initiative (DEI) 17.207	Yes	Yes	Development	DEI0WD	10	100.00	Allowed for Reimbursement	Yes	075500050	
22.020					52.0115		100.00			0.000000	
				Disability Employment							
DEI0ES	Disability Employment Initiative (DEI) 17.207	Yes	Yes	Initiative Workforce Services	DEI0WS	10	100.00	Allowed for Reimbursement	Yes	075300050	
	, , , , , , , , , , , , , , , , , , , ,			Disability Employment							
DEI0ES	Disability Employment Initiative (DEI) 17.207	Yes	Yes	Initiative Administration	WAYPEY	10	100.00	Allowed for Reimbursement	Yes	075100050	
DEI0ES	Disability Employment Initiative (DEI) 17.207	Yes	Yes	MS Indirect for DEI WS	INDRCT	10	100.00	Allowed for Reimbursement	Yes	071400050	071400050
	, , , , , , , , , , , , , , , , , , , ,			Disability Employment							
DEI0ES	Disability Employment Initiative (DEI) 17.207	Yes	Yes	Initiative Program	WAYPEY	10	100.00	Allowed for Reimbursement	Yes	075100050	
DEI0ES	Disability Employment Initiative (DEI) 17.207	Yes	Yes	ETS Indirect for DEI WD	ETINDR	10	100.00	Allowed for Reimbursement	Yes	075110050	
DEI0ES	Disability Employment Initiative (DEI) 17.207	Yes	Yes	ETS Indirect for DEI WS	ETINDR	10	100.00	Allowed for Reimbursement	Yes	075110050	
DEI0ES	Disability Employment Initiative (DEI) 17.207	Yes	Yes	MS Indirect for DEI WD	INDRCT	10	100.00	Allowed for Reimbursement	Yes	071400050	071400050
DEI0ES	Disability Employment Initiative (DEI) 17.207	Yes	Yes	DEI MS INDIRECT	INDRCT	10	100.00	Allowed for Reimbursement	Yes	071400050	071400050
				Denali Comm Bulk Fuel							
DENALI	Denali Commission CFDA 90.100	Yes	Yes	Demonstration Tank Farm	AVTE01	10	100.00	Allowed for Reimbursement	Yes	078100050	
DENALI	Denali Commission CFDA 90.100	Yes	Yes	Distressed Community	DC0001	10	100.00	Allowed for Reimbursement	Yes	071800050	
DENALI	Denali Commission CFDA 90.100	Yes	Yes	Distressed Community Indirect	INDRCT	10	100.00	Allowed for Reimbursement	Yes	071400050	
				Direct Student Loans-Parent							
DIRLON	Federal Direct Student Loans CFDA 84.268	Yes	Yes	Plus	AVTE01	10	100.00	Allowed for Reimbursement	Yes	078100050	
				Direct Student Loans-							
DIRLON	Federal Direct Student Loans CFDA 84.268	Yes	Yes	Subsidized	AVTE01	10	100.00	Allowed for Reimbursement	Yes	078100050	
				Direct Student Loans-							
DIRLON	Federal Direct Student Loans CFDA 84.268	Yes	Yes	Unsubsidized	AVTE01	10	100.00	Allowed for Reimbursement	Yes	078100050	
	Disable Veterans' Outreach Program (DVOP)			Disabled Veterans' Outreach							
DVOP00	CFDA 17.801	Yes	Yes	Program (DVOP)	DVOP01	10	100.00	Allowed for Reimbursement	Yes	075100050	
	Disable Veterans' Outreach Program (DVOP)			Disabled Veterans' Outreach							
DVOP00	CFDA 17.801	Yes	Yes	Program	DVOPWS	10	100.00	Allowed for Reimbursement	Yes	075300050	
	Disable Veterans' Outreach Program (DVOP)										
DVOP00	CFDA 17.801	Yes	Yes	DVOP Federal Indirect	INDRCT	10	100.00	Allowed for Reimbursement	Yes	071400050	
	Disable Veterans' Outreach Program (DVOP)										
DVOP00	CFDA 17.801	Yes	Yes	ETS Indirect for DVOP WS	ETINDR	10	100.00	Allowed for Reimbursement	Yes	075110050	
	Disable Veterans' Outreach Program (DVOP)										
DVOP00	CFDA 17.801	Yes	Yes	DVOP MSINDIRECT	INDRCT	10	100.00	Allowed for Reimbursement	Yes	071400050	
				Braille Service Support to							
E56001	Braille Service Support to School Districts	No	No	School Districts	600124	10	100.00	Allowed for Reimbursement	Yes	077500080	

Major			Budget	t I	Funding	Funding	Reim	1			
Program		Active	ing		Profile	Priority	Percent			Exp AR Unit	Rev AR Unit
	Major Program Name	Flag	Flag	Program Name				Suspense Status	Eligible		
				Carl Perkins Postsecondary							
	Carl Perkins Postsecondary Career and Technical			Career and Technical							
E60010	Education	Yes	Yes	Education	600100	10	100.00	Allowed for Reimbursement	Yes	078100080	
				Braille Services Support to							
E60012	Braille Service Support to School Districts	Yes	Yes	School Districts	BBRAIL	10	100.00	Allowed for Reimbursement	Yes	077500080	
				Braille Service Support to							
E60012	Braille Service Support to School Districts	Yes	Yes	School Districts	600124	10	100.00	Allowed for Reimbursement	Yes	077500080	
E60084	AWIB Fees	Yes	Yes	AWIB Fees DEED	BDEEDX	10	100.00	Allowed for Reimbursement	Yes	071120080	
E60084	AWIB Fees	Yes	Yes	AWIB Fees DEED	BDEEDX	10	100.00	Allowed for Reimbursement	Yes	071120080	
E60084	AWIB Fees	Yes	Yes	AWIB Fees	600840	10	100.00	Allowed for Reimbursement	Yes	076100080	
		.,	.,	Perkins Accountability Data					.,		
E60102	Perkins Accountability Data Reporting	Yes	Yes	Reporting	BPERKN	10	100.00	Allowed for Reimbursement	Yes	071800080	
E00400	Badding Associated life Data Banastin a	.,		Perkins Accountability Data	004000	40	400.00	Allere d fee Deirekensensen	.,	07400000	
E60102	Perkins Accountability Data Reporting	Yes	Yes	Reporting	601020	10	100.00	Allowed for Reimbursement	Yes	071800080	
	Carl Darking Dagtagagadam, Blanning El			Carl Darkina Dastasaandan							
E004E0	Carl Perkins Postsecondary Planning EL 16.170.05	V	Vac	Carl Perkins Postsecondary Planning EL 16.170.05	601590	40	400.00	Allowed for Reimbursement	Yes	070400000	
E60159		Yes	Yes		601590	10	100.00	Allowed for Reimbursement	res	078100080	
E60162	ACPE Statewide Longitudinal Data System Partnership	Yes	Yes	ACPE Statewide Longitudinal Data System	BACPES	10	100.00	Allowed for Reimbursement	Yes	071800080	
E00102	Faithership	165	165	Data System	DACPES	10	100.00	Allowed for Keimbursement	162	07 1000000	
	ACPE Statewide Longitudinal Data System			ACPE Statewide Longitudinal							
E60162	Partnership	Yes	Yes	Data System Partnership	601620	10	100.00	Allowed for Reimbursement	Yes	071800080	
E00102	1 artifership	165	165	Data System i artifership	001020	10	100.00	Allowed for Reimbursement	169	07 1800080	
	School Bus Driver Instructor Certification &			School Bus Driver Instructor							
E60269	Recertification	Yes	Yes	Certification & Recertification	BSCBUS	05	100.00	Allowed for Reimbursement	Yes	07RS08107	
L00203	resertineation	103	103	Continuation a recontinuation	БООБОО	00	100.00	/ liewed for resimbaleoment	103	0/100010/	
	School Bus Driver Instructor Certification &			School Bus Driver Instructor							
E60269	Recertification	Yes	Yes	Certification & Recertification	BSCBUS	10	100.00	Allowed for Reimbursement	Yes	078100080	
	School Bus Driver Instructor Certification &			School Bus Driver Instructor							
E60269	Recertification	Yes	Yes	Certification & Recertification	602690	10	100.00	Allowed for Reimbursement	Yes	078100080	
				Economic Development							
	Investments for Public Works & Econ Dev Facility			Administration IV Culinary							
EDACIP	CFDA 11.300	Yes	Yes	Academy	AVCU01	10	100.00	Allowed for Reimbursement	Yes	070110350	
				Economic Development							
	Investments for Public Works & Econ Dev Facility			Administration IV Truck							
EDACIP	CFDA 11.300	Yes	Yes	Training	AVTR01	10	50.00	Allowed for Reimbursement	Yes	070110150	
				Economic Development							
	Investments for Public Works & Econ Dev Facility			Administration IV Truck							
EDACIP	CFDA 11.300	Yes	Yes	Training	AVTR01	10	50.00	Allowed for Reimbursement	Yes	070110131	
=11000	Emergency Unemployment Compensation	.,		Emergency Unemployment							
EUC000	(EUC)CFDA 17.225	Yes	Yes	Compensation	EUC0UI	10	100.00	Allowed for Reimbursement	Yes	075700050	
EDONIDO	Fidelity Bonding Demonstration Grant CFDA		\ \v	Fidelity Bonding Marketing &	EDGNES	40	400.00	Allewed for Deinstrans		075500055	
FBONDS		Yes	Yes	Outreach	FBONDS	10	100.00	Allowed for Reimbursement	Yes	075500050	
EDONIDO	Fidelity Bonding Demonstration Grant CFDA	V	V	Fidelity Bonding Demo - Bond	EDONIDO	40	400.00	Allowed for Dointhing	\/	075500050	
FBONDS		Yes	Yes	Exp	FBONDS	10	100.00	Allowed for Reimbursement	Yes	075500050	
EEDTDN	Rehab Training_State Voc Rehab Unit In-Svc	No	No	Federal Training Grant F11- F15	CS0004	10	100.00	Allowed for Reimbursement	Voc	077200050	
FEDTRN	Trnng CFDA 84.265	No	No	FIU	CS0001	10	100.00	Allowed for Kelinbursement	Yes	077200050	
				General Education							
GEDOOO	General Education Development (GED) Program	Yes	Yes	Development (GED) Program	GEDWD0	10	100.00	Suspended for Reimbursement	No	075500031	
00000	Conoral Education Development (OLD) 1 10gram	162	162	Porciopinion (OLD) i Togram	OLDWD0	10	100.00	Cacpenaca for Reinbursement	INU	073300031	

Major			Budget		Funding	Funding	Reim			D.U.V	B 45 U 1
Program	Major Program Name	Active Flag	ing Flag	Program Name	Profile	Priority	Percent	Suspense Status	Eligible		Rev AR Unit
GFPR00	Unemployment Insurance STAT	Yes	Yes	UI STAT	UIGFPR	10	100.00	Suspended for Reimbursement	No	075700040	
H18DEM	H&SS Population Estimates-Demographic Support	Yes	Yes	H&SS Population Estimates- Demographic Support	BDEMOG	10	100.00	Allowed for Reimbursement	Yes	071800080	
H60214	Access To Career Opportunities For Youth In Transition	Yes	Yes	Access to Career Opportunities For Youth In Transition	BACCES	10	100.00	Allowed for Reimbursement	Yes	077501080	
H60214	Access To Career Opportunities For Youth In Transition	Yes	Yes	Access To Career Opportunities For Youth In Transition	602140	10	100.00	Allowed for Reimbursement	Yes	077501080	
H60244	Seward Lease Space at AVTEC	No	Yes	Seward Lease Space at AVTEC	BLEASE	10	100.00	Allowed for Reimbursement	Yes	078200080	
H60244	Seward Lease Space at AVTEC	No	Yes	Seward Lease Space at AVTEC	602440	10	100.00	Allowed for Reimbursement	Yes	078200080	
H60510	AWIB Oversight - Funding from DPA	Yes	Yes	WIB Oversight - from HSS DPA	BHSSDP	10	100.00	Allowed for Reimbursement	Yes	071120080	
H60510	AWIB Oversight - Funding from DPA	Yes	Yes	AWIB Oversight - Funding from DPA	BHSSDP	10	100.00	Allowed for Reimbursement	Yes	071120080	
H60510	AWIB Oversight - Funding from DPA	Yes	Yes	AWIB Oversight - Funding from DPA	605100	10	100.00	Allowed for Reimbursement	Yes	076100080	
H60559	Alaska Occupational Information Database	Yes	Yes	Alaska Occupational Information Database	BAKODB	10	100.00	Allowed for Reimbursement	Yes	071800080	
H60559	Alaska Occupational Information Database	Yes	Yes	Alaska Occupational Information Database	605590	10	100.00	Allowed for Reimbursement	Yes	071800080	
H74DDS	Disability Determination Services for Medicaid Recipients	Yes	Yes	Disability Determination Services for Medicaid Recipients	BDDSMR	10	100.00	Allowed for Reimbursement	Yes	077400080	
ILOBLN	Rehab Svc_Ind Living Svc-Older Blind Individuals CFDA 84.177	Yes	Yes	I/L Older Blind Indirect	INDRCT	10	100.00	Allowed for Reimbursement	Yes	071400050	
ILOBLN	Rehab Svc_Ind Living Svc-Older Blind Individuals CFDA 84.177	Yes	Yes	I/L Older Blind VR Indirect Federal	VRINDR	10	100.00	Allowed for Reimbursement	Yes	077100050	
ILOBLN	Rehab Svc_Ind Living Svc-Older Blind Individuals CFDA 84.177	Yes	Yes	Independent Living Older Blind	OLDBLG	10	100.00	Suspended for Reimbursement	Yes	077500031	
ILOBLN	Rehab Svc_Ind Living Svc-Older Blind Individuals CFDA 84.177	Yes	Yes	Independent Living Older Blind	IL0001	10	90.00	Allowed for Reimbursement	Yes	077300050	
ILOBLN	Rehab Svc_Ind Living Svc-Older Blind Individuals CFDA 84.177	Yes	Yes	Independent Living Older Blind	IL0001	10	10.00	Allowed for Reimbursement	Yes	077300031	
ILOBLN	Rehab Svc_Ind Living Svc-Older Blind Individuals CFDA 84.177	Yes	Yes	Independent Living Older Blind	OBF15A	10	100.00	Allowed for Reimbursement	Yes	077500050	
ILOBLN	Rehab Svc_Ind Living Svc-Older Blind Individuals CFDA 84.177	Yes	Yes	Independent Living Older Blind	OBF15B	10	100.00	Suspended for Reimbursement	Yes	077500030	
ILOBLN	Rehab Svc_Ind Living Svc-Older Blind Individuals CFDA 84.177	Yes	Yes	Independent Living Older Blind	OBF16A	10	87.00	Allowed for Reimbursement	Yes	077500050	
ILOBLN	Rehab Svc_Ind Living Svc-Older Blind Individuals CFDA 84.177	Yes	Yes	Independent Living Older Blind	OBF16A	10	13.00	Allowed for Reimbursement	Yes	077500031	
ILOBLN	Rehab Svc_Ind Living Svc-Older Blind Individuals CFDA 84.177	Yes	Yes	Independent Living Older Blind	OBF16F	10	100.00	Allowed for Reimbursement	Yes	077500050	
ILOBLN	Rehab Svc_Ind Living Svc-Older Blind Individuals CFDA 84.177	Yes	Yes	Independent Living Older Blind	OBF16G	10	100.00	Suspended for Reimbursement	Yes	077500031	

Major			Budget		Funding	Funding	Reim				
Program		Active	ing		Profile	Priority	Percent			Exp AR Unit	Rev AR Unit
	Major Program Name	Flag	Flag	Program Name				Suspense Status	Eligible		
ILOBLN	Rehab Svc_Ind Living Svc-Older Blind Individuals CFDA 84.177	Yes	Yes	Independent Living Older Blind	OBF17F	10	100.00	Allowed for Reimbursement	Yes	077500050	
ILODLIN	Rehab Svc_Ind Living Svc-Older Blind Individuals	163	163	independent Living Class Blind	ODITA	10	100.00	Allowed for Reimburgement	163	077300030	
ILOBLN	CFDA 84.177	Yes	Yes	Independent Living Older Blind	OBF17G	10	100.00	Suspended for Reimbursement	Yes	077500031	
	Rehab Svc_Ind Living Svc-Older Blind Individuals										
ILOBLN	CFDA 84.177	Yes	Yes	Independent Living Older Blind	OLDBLF	10	100.00	Allowed for Reimbursement	Yes	077500050	
ILOBLN	Rehab Svc_Ind Living Svc-Older Blind Individuals CFDA 84.177	Yes	Yes	Independent Living Older Blind	OLDBLG	10	100.00	Suspended for Reimbursement	Yes	077500031	
ILOBLN	Rehab Svc_Ind Living Svc-Older Blind Individuals CFDA 84.177	Yes	Yes	MS Indirect Special Projs Older Blind	INDRCT	10	100.00	Allowed for Reimbursement	Yes	071400050	
ILOBLN	Rehab Svc_Ind Living Svc-Older Blind Individuals CFDA 84.177	Yes	Yes	VR Indirect Special Projs Older Blind	VRINDR	10	100.00	Allowed for Reimbursement	Yes	077100050	
	ACL Independent Living State Grants CFDA										
ILPRTB	93.369	Yes	Yes	Independent Living Part B	IL0001	10	22.00	Allowed for Reimbursement	Yes	077300050	
ILPRTB	ACL Independent Living State Grants CFDA 93.369	Yes	Yes	Independent Living Part B	IL0001	10	78.00	Allowed for Reimbursement	Yes	077300031	
ILPRID	ACL Independent Living State Grants CFDA	168	168	independent Living Fait B	ILUUU I	10	70.00	Allowed for Reimbursement	168	077300031	
ILPRTB	93.369	Yes	Yes	Independent Living Part B	ILPB16	10	100.00	Allowed for Reimbursement	Yes	077500050	
ILPRTB	ACL Independent Living State Grants CFDA 93.369	Yes	Yes	Independent Living Part B	PBF15A	10	22.00	Allowed for Reimbursement	Yes	077300050	
	ACL Independent Living State Grants CFDA		.,					0 116 5 1	.,		
ILPRTB	93.369	Yes	Yes	Independent Living Part B	PBF15A	10	78.00	Suspended for Reimbursement	Yes	077300030	
ILPRTB	ACL Independent Living State Grants CFDA 93.369	Yes	Yes	Independent Living Part B	PBF16A	10	26.00	Suspended for Reimbursement	Yes	077300050	
ILPRTB	ACL Independent Living State Grants CFDA 93.369	Yes	Yes	Independent Living Part B	PBF16A	10	70.00	Suspended for Reimbursement	Yes	077300030	
ILPRTB	ACL Independent Living State Grants CFDA 93.369	Yes	Yes	Independent Living Part B	PBF16A	10	4.00	Suspended for Reimbursement	Yes	077300031	
ILPRTB	ACL Independent Living State Grants CFDA 93.369	Yes	Yes	I/L Part B Indirect	INDRCT	10	100.00	Allowed for Reimbursement	Yes	071400050	
ILI IXID	ACL Independent Living State Grants CFDA	100	100	v2 i dit 2 manost	III	10	100.00	, merred for recombangement	100	07 1 100000	
ILPRTB	93.369	Yes	Yes	I/L Part B VR Indirect Federal	VRINDR	10	100.00	Allowed for Reimbursement	Yes	077100050	
LABCER	Temporary Labor Certification for Foreign Workrs CFDA 17.273	Yes	Yes	ETS Indirect for Labor Certification WD	ETINDR	10	100.00	Allowed for Reimbursement	Yes	075110050	
	Temporary Labor Certification for Foreign Workrs										
LABCER	CFDA 17.273	Yes	Yes	Labor Cert Federal Indirect	INDRCT	10	100.00	Allowed for Reimbursement	Yes	071400050	
	Temporary Labor Certification for Foreign Workrs			Temporary Labor Certification							
LABCER	CFDA 17.273	Yes	Yes	for Foreign Workers	LABC01	10	100.00	Allowed for Reimbursement	Yes	075100050	
LABCER	Temporary Labor Certification for Foreign Workrs CFDA 17.273	Yes	Yes	Temporary Labor Certification for Foreign Workers	LABCWD	10	100.00	Allowed for Reimbursement	Yes	075500050	
LABCER	Temporary Labor Certification for Foreign Workrs CFDA 17.273	Yes	Yes	LABOR CERT MSINDIRECT	INDRCT	10	100.00	Allowed for Reimbursement	Yes	071400050	
LFSTAT	Labor Force Statistics CFDA 17.002	Yes	Yes	Current Employment Statistic (CES)	LFSTAT	10	100.00	Allowed for Reimbursement	Yes	071800050	
LFSTAT	Labor Force Statistics CFDA 17.002	Yes	Yes	Employee & Wage Records (ES-202)	LFSTAT	10	100.00	Allowed for Reimbursement	Yes	071800050	
LIGIAI	Edds 1 0100 Otalislios of BA 17.002	103	163	Local Area Unemployment	LIGIAI	10	100.00	, along to remodification	163	37 1000030	
LFSTAT	Labor Force Statistics CFDA 17.002	Yes	Yes	Statistics (LAUS)	LFSTAT	10	100.00	Allowed for Reimbursement	Yes	071800050	

Major			Budge		Funding	Funding	Reim				
Program		Active	ing		Profile	Priority	Percent			Exp AR Unit	Rev AR Unit
	Major Program Name	Flag		Program Name				Suspense Status	Eligible		
				MS Indirect for Current							
LFSTAT	Labor Force Statistics CFDA 17.002	Yes	Yes	Employment Statistic (CES)	INDRCT	10	100.00	Allowed for Reimbursement	Yes	071400050	
				MS Indirect for Employee &							
LFSTAT	Labor Force Statistics CFDA 17.002	Yes	Yes	Wage Records (ES-202)	INDRCT	10	100.00	Allowed for Reimbursement	Yes	071400050	
				MS Indirect for Local Area							
LFSTAT	Labor Force Statistics CFDA 17.002	Yes	Yes	Unemployment Statistics (LAUS)	INDRCT	10	100.00	Allowed for Reimbursement	Yes	071400050	
LISTAI	Labor Force Statistics of BA 17.002	163	163	(17,000)	INDICOT	10	100.00	Allowed for Reimburgement	163	07 1400030	
				MS Indirect for Occupational							
LFSTAT	Labor Force Statistics CFDA 17.002	Yes	Yes	Employment Statistics (OES)	INDRCT	10	100.00	Allowed for Reimbursement	Yes	071400050	
				Occupational Employment							
LFSTAT	Labor Force Statistics CFDA 17.002	Yes	Yes	Statistics (OES)	LFSTAT	10	100.00	Allowed for Reimbursement	Yes	071800050	
				Current Employment Statistic							
LSTATS	Labor Force Statistics CFDA 17.002	Yes	Yes	(CES)	LFS001	10	100.00	Allowed for Reimbursement	Yes	071800050	
				Current Employment Statistic							
LSTATS	Labor Force Statistics CFDA 17.002	Yes	Yes	(CES)	LFS001	99	100.00	Allowed for Reimbursement	Yes	071800030	
LSTATS	Labor Force Statistics CFDA 17.002	Yes	Yes	CES Indirect Federal	INDRCT	10	100.00	Allowed for Reimbursement	Yes	071400050	
LSTATS	Labor Force Statistics CFDA 17.002	Yes	Yes	ES-202 Employee & Wage Records (ES-202)	LFS001	10	100.00	Allowed for Reimbursement	Yes	071800050	
LOTATO	Labor Force Statistics CFDA 17.002	168	168	ES-202 Employee & Wage	LF3001	10	100.00	Allowed for Reimbursement	168	071800050	
LSTATS	Labor Force Statistics CFDA 17.002	Yes	Yes	Records (ES-202)	LFS001	99	100.00	Allowed for Reimbursement	Yes	071800030	
LSTATS	Labor Force Statistics CFDA 17.002	Yes	Yes	ES202 Indirect Federal	INDRCT	10	100.00	Allowed for Reimbursement	Yes	071400050	
				Local Area Unemployment							
LSTATS	Labor Force Statistics CFDA 17.002	Yes	Yes	Statistics (LAUS)	LFS001	10	100.00	Allowed for Reimbursement	Yes	071800050	
				Local Area Unemployment							
LSTATS	Labor Force Statistics CFDA 17.002	Yes	Yes	Statistics (LAUS)	LFS001	99	100.00	Allowed for Reimbursement	Yes	071800030	
LSTATS	Labor Force Statistics CFDA 17.002	Yes	Yes	LAUS Indirect Federal	INDRCT	10	100.00	Allowed for Reimbursement	Yes	071400050	
				Occupational Employment							
LSTATS	Labor Force Statistics CFDA 17.002	Yes	Yes	Statistics (OES)	LFS001	10	100.00	Allowed for Reimbursement	Yes	071800050	
LOTATO	Labor Farra Statistics CEDA 47 000	\/	\/	Occupational Employment	1.50004	00	400.00	Allegand for Deinsburgers	V	07400000	
LSTATS	Labor Force Statistics CFDA 17.002 Labor Force Statistics CFDA 17.002	Yes Yes	Yes	Statistics (OES) OES Indirect Federal	LFS001 INDRCT	99	100.00	Allowed for Reimbursement Allowed for Reimbursement	Yes Yes	071800030	
LSTATS	Local Veterans Employment Representative	res	res	OES mairect rederal	INDRUI	10	100.00	Allowed for Reimbursement	res	071400050	
LVER00	Program CFDA 17.804	Yes	Yes	ETS Indirect for LVER WD	ETINDR	10	100.00	Allowed for Reimbursement	Yes	075110050	
LVLIKOO	Local Veterans Employment Representative	100	100	Z TO MIGHTON Z TZ T T T Z	ETHOR	10	100.00	7	100	070110000	
LVER00	Program CFDA 17.804	Yes	Yes	ETS Indirect for LVER WS	ETINDR	10	100.00	Allowed for Reimbursement	Yes	075110050	
				Local Veterans' Employment							
	Local Veterans Employment Representative			Representative Program							
LVER00	Program CFDA 17.804	Yes	Yes	(LVER)	LVER01	10	100.00	Allowed for Reimbursement	Yes	075100050	
				Local Veterans' Employment							
LVEDOO	Local Veterans Employment Representative	Vac	Vac	Representative Program	LVEDWD	40	100.00	Allowed for Baimburgament	Vac	075500050	
LVER00	Program CFDA 17.804	Yes	Yes	Wrkfrc Dev	LVERWD	10	100.00	Allowed for Reimbursement	Yes	075500050	
				Local Veterans' Employment							
	Local Veterans Employment Representative			Representative Prgrm Wrkfrc							
LVER00	Program CFDA 17.804	Yes	Yes	Srvcs	LVERWS	10	100.00	Allowed for Reimbursement	Yes	075300050	
	Local Veterans Employment Representative										
LVER00	Program CFDA 17.804	Yes	Yes	LVER Incentive Award	LVINCD	10	100.00	Allowed for Reimbursement	Yes	075500050	

Major			Budget		Funding	Funding	Reim				
Program		Active	ing		Profile	Priority	Percent			Exp AR Unit	Rev AR Unit
	Major Program Name	Flag	Flag	Program Name				Suspense Status	Eligible		
	Local Veterans Employment Representative										
LVER00	Program CFDA 17.804	Yes	Yes	MS Indirect for LVER WS	INDRCT	10	100.00	Allowed for Reimbursement	Yes	071400050	
	Local Veterans Employment Representative										
LVER00	Program CFDA 17.804	Yes	Yes	MS Indirect for LVER WD	INDRCT	10	100.00	Allowed for Reimbursement	Yes	071400050	
	Local Veterans Employment Representative										
LVER00	Program CFDA 17.804	Yes	Yes	LVER MSINDIRECT	INDRCT	10	100.00	Allowed for Reimbursement	Yes	071400050	
				Mental Health Trust Authority							
	Mental Health Trust Authority Authorized Receipts			Authorized Receipts							
MHTAAR	(MHTAAR)	Yes	Yes	(MHTAAR)	WSMHTA	10	100.00	Suspended for Reimbursement	No	075300100	
N44JPO	Support to the SPCO/JPO [ADOLWD]	Yes	Yes	Support to the SPCO/JPO	BPIPEL	10	100.00	Allowed for Reimbursement	Yes	074400080	
	One Stop 17.207	Yes	Yes	One Stop LMI Indirect Federal	INDRCT	10	100.00	Allowed for Reimbursement	Yes	071400050	
ONESTP	One Stop 17.207	Yes	Yes	One Stop	ONESTP	10	100.00	Allowed for Reimbursement	Yes	071800050	
	WIA/WIOA Dislocated Worker National Reserve										
OPIOID	Grant CFDA17.280	Yes	Yes	ETS Indirect for OPIOID WD	ETINDR	10	100.00	Allowed for Reimbursement	Yes	075110050	
	WIA/WIOA Dislocated Worker National Reserve										
OPIOID	Grant CFDA17.280	Yes	Yes	MS Indirect for OPIOID WD	INDRCT	10	100.00	Allowed for Reimbursement	Yes	071400050	
	WIA/WIOA Dislocated Worker National Reserve		.,	OPIOID Dislocated Worker					.,		
OPIOID	Grant CFDA17.280	Yes	Yes	Workforce Development	OP00WD	10	100.00	Allowed for Reimbursement	Yes	075500050	
	WIA/WIOA Dislocated Worker National Reserve		.,	OPIOID Dislocated Worker					.,		
OPIOID	Grant CFDA17.280	Yes	Yes	Workforce Services	OP00WS	10	100.00	Allowed for Reimbursement	Yes	075300050	
	Federal Pell Grant Program CFDA 84.063	Yes	Yes	Pell Grants Administration	AVTE01	10	100.00	Allowed for Reimbursement	Yes	078100050	
PELLGR	Federal Pell Grant Program CFDA 84.063	Yes	Yes	Pell Grants Program	AVTE01	10	100.00	Allowed for Reimbursement	Yes	078100050	
			.,	DOR/UI Child Support					.,		
R60003	Child Support Assistance - UI Interface	Yes	Yes	Assistance - UI Interface	BCHILD	10	100.00	Allowed for Reimbursement	Yes	075700080	
Danaga	Obild Overset Assistance III leterfore		.,	Child Support Assistance - UI		4.0	400.00	Allere d fee Deirek en en en t		07500000	
R60003	Child Support Assistance - UI Interface	Yes	Yes	Interface	600030	10	100.00	Allowed for Reimbursement	Yes	075200080	
D00007	Child Support Assistance - Occupational	\/	\/	Child Support Assistance -	DO01.10	40	400.00	Alleure of few Deimburgers and	V	074000000	
R60007	Licensing	Yes	Yes	Occupational Licensing	BOCLIC	10	100.00	Allowed for Reimbursement	Yes	074300080	
D00007	Child Support Assistance - Occupational	\/	\/	Child Support Assistance -	000070	40	400.00	Allowed for Reimbursement	V	074000000	
R60007	Licensing	Yes	Yes	Occupational Licensing	600070	10	100.00	Allowed for Reimbursement	Yes	074300080	
DCCCCC	Virtual Contact Center	V	Vac	DOR-UI Virtual Contact Center (PFD)	BVRTUL	40	100.00	Allowed for Boimburgoment	Vaa	075700000	
R60060	VII tudi Contact Center	Yes	Yes	DOR-UI Virtual Contact Center	DVKTUL	10	100.00	Allowed for Reimbursement	Yes	075700080	
R60060	Virtual Contact Center	Yes	Yes	(PFD)	BVRTUL	20	100.00	Allowed for Reimbursement	Yes		07RS75510
R60060	Virtual Contact Center Virtual Contact Center	Yes	Yes	Virtual Contact Center	600601	10	100.00	Allowed for Reimbursement	Yes	075200080	078375510
R60076	Alaska Housing Market Indicators	Yes	Yes	Alaska Housing (Capital)	BAHFCC	10	100.00	Allowed for Reimbursement	Yes	075200080 07RS71800	
R60076	Alaska Housing Market Indicators Alaska Housing Market Indicators	Yes	Yes	Alaska Housing (Capital)	BAHFCC	20	100.00	Allowed for Reimbursement	Yes	071800080	
100070	Alaska Housing Warket Indicators	162	165	Alaska Housing Market	BALIFCC	20	100.00	Allowed for Reimbursement	165	07 1800080	
R60076	Alaska Housing Market Indicators	Yes	Yes	Indicators - Operating	600760	10	100.00	Allowed for Reimbursement	Yes	071800080	
1100070	Alaska Flousing Warket indicators	163	163	Alaska Housing Market	000700	10	100.00	Allowed for Reimbargement	163	071000000	
R60076	Alaska Housing Market Indicators	Yes	Yes	Indicators - Capital	60076C	10	100.00	Allowed for Reimbursement	Yes	07RS60076	
1100010	Remepoyment Svcs & Eligibility Assess (UI)	1 63	103		000700	10	100.00		103	3711300070	
REEMPL		Yes	Yes	ETS Indirect RESEA	ETINDR	10	100.00	Allowed for Reimbursement	Yes	075110050	
	Remepoyment Svcs & Eligibility Assess (UI)	. 00	. 00				. 55.00		100	5.5.10000	
REEMPI	CFDA 17.225	Yes	Yes	MS Indirect RESEA	INDRCT	10	100.00	Allowed for Reimbursement	Yes	071400050	
	Remepoyment Svcs & Eligibility Assess (UI)	. 00	. 00	Remployment Services and			. 55.00		100	500000	
REEMPI	CFDA 17.225	Yes	Yes	Eligibility Assessment	REEMUI	10	100.00	Allowed for Reimbursement	Yes	075700050	
=	-	. 00		Remployment Services and						2.2.00000	
	Remepoyment Svcs & Eligibility Assess (UI)			Eligibility Assessment							
	CFDA 17.225	Yes		UI31509EZ1	REEMUI	10	100.00	Allowed for Reimbursement	Yes	075700050	

Major			Budget		Funding	Funding	Reim				
Program		Active	ing		Profile	Priority	Percent				Rev AR Unit
	Major Program Name	Flag	Flag	Program Name				Suspense Status	Eligible		
REO000	Reentry Employment Opportunities CFDA 17.270	Yes	Yes	ETS Indirect for LEAP WD	ETINDR	10	100.00	Allowed for Reimbursement	Yes	075110050	
REO000	Reentry Employment Opportunities CFDA 17.270	Yes	Yes	ETS Indirect for LEAP WS Linking to Employment	ETINDR	10	100.00	Allowed for Reimbursement	Yes	075110050	
REO000	Reentry Employment Opportunities CFDA 17.270	Yes	Yes	Activities Pre-release AJC-2 WD	REO0WD	10	100.00	Allowed for Reimbursement	Yes	075500050	
REO000	Reentry Employment Opportunities CFDA 17.270	Yes	Yes	Linking to Employment Activities Pre-release AJC-2 WS	REO0WS	10	100.00	Allowed for Reimbursement	Yes	075300050	
REO000	Reentry Employment Opportunities CFDA 17.270	Yes	Yes	MS Indirect for LEAP WD	INDRCT	10	100.00	Allowed for Reimbursement	Yes	071400050	
REO000	Reentry Employment Opportunities CFDA 17.270	Yes	Yes	MS Indirect for LEAP WS	INDRCT	10	100.00	Allowed for Reimbursement	Yes	071400050	
SCSEP0	Senior Community Service Employment Program CFDA 17.235	Yes	Yes	ETS Indirect for SCSEP WD	ETINDR	10	100.00	Allowed for Reimbursement	Yes	075110050	
SCSEP0	Senior Community Service Employment Program CFDA 17.235	Yes	Yes	SCSEP Federal Indirect	INDRCT	10	100.00	Allowed for Reimbursement	Yes	071400050	
SCSEP0	Senior Community Service Employment Program CFDA 17.235	Yes	Yes	SCSEP Headquarters	SCEP01	10	100.00	Allowed for Reimbursement	Yes	075100050	
SCSEP0	Senior Community Service Employment Program CFDA 17.235	Yes	Yes	SCSEP Other Enrollee Costs	SCEP01	10	100.00	Allowed for Reimbursement	Yes	075100050	
SCSEP0	Senior Community Service Employment Program CFDA 17.235	Yes	Yes	SCSEP Earned Wages & Fringe Benefits	SCEP01	10	100.00	Allowed for Reimbursement	Yes	075100050	
SCSEP0	Senior Community Service Employment Program CFDA 17.235	Yes	Yes	SCSEP Additional Training & Supportive Svcs	SCSPWD	10	100.00	Allowed for Reimbursement	Yes	075500050	
SCSEP0	Senior Community Service Employment Program CFDA 17.235	Yes	Yes	SCSEP Earned Wages & Fringe Benefits	SCSPWD	10	100.00	Allowed for Reimbursement	Yes	075500050	
SCSEP0	Senior Community Service Employment Program CFDA 17.235	Yes	Yes	SCSEP Headquarters	SCSPWD	10	100.00	Allowed for Reimbursement	Yes	075500050	
SCSEP0	Senior Community Service Employment Program CFDA 17.235	Yes	Yes	SCSEP Federal Indirect	INDRCT	10	100.00	Allowed for Reimbursement	Yes	071400050	
SCSEP0	Senior Community Service Employment Program CFDA 17.235	Yes	Yes	SCSEP Local	SCEP01	10	100.00	Allowed for Reimbursement	Yes	075100050	
SCSEP0	Senior Community Service Employment Program CFDA 17.235	Yes	Yes	SCSEP Other Enrollees Costs	SCSPWD	10	100.00	Allowed for Reimbursement	Yes	075500050	
SCSEP0	Senior Community Service Employment Program CFDA 17.235	Vee	Vac	Senior Community Service Employment Program (STEP	SCSPST	40	100.00	Supponded for Deimburgement	No	075500000	
SEMPYO	Supported Employment Svc- Youth CFDA 84.187	Yes	Yes	Match) Supported Employment Youth GFM	SUPEMG	10	100.00	Suspended for Reimbursement Suspended for Reimbursement	No Yes	075500066	077500031
SEMPYO	Supported Employment Svc- Youth CFDA 84.187	Yes	Yes	Supported Employment Youth	SUPEMP	10	100.00	Allowed for Reimbursement	Yes	077500050	
SHRIFA	Alaska Job Network Shared Infrastructure WIOA	Yes	Yes	Alaska Job Network Shared Infrastructure WIOA	SHRIFA	10	100.00	Suspended for Reimbursement	Yes	075300050	
SSDINS	Social Security_Disability Insurance CFDA 96.001	Yes	Yes	MS Indirect Disability Determination System	INDRCT	10	100.00	Allowed for Reimbursement	Yes	071400050	
	Social Security_Disability Insurance CFDA 96.001	Yes	Yes	Social Security Disability Insurance SY15 Converted ENs	SSDCNV	10	100.00	Allowed for Reimbursement	Yes		071528240

Major			Budget		Funding	Funding	Reim				
Program		Active	ing		Profile	Priority	Percent			Exp AR Unit	Rev AR Unit
	Major Program Name	Flag	Flag	Program Name				Suspense Status	Eligible		
SSDINS	Social Security_Disability Insurance CFDA 96.001	Yes	Yes	DDS Indirect Federal	INDRCT	10	100.00	Allowed for Reimbursement	Yes	071400050	
CODINO	Casial Casurity Disability Insurance CEDA 00 004	V	V	Social Security_Disability	DD0004	40	400.00	Allewed for Deimburgers	\/	077400050	
SSDINS	Social Security_Disability Insurance CFDA 96.001	Yes	Yes	Insurance	DDS001	10	100.00	Allowed for Reimbursement	Yes	077400050	
SSDINS	Social Security_Disability Insurance CFDA 96.001	Yes	Yes	Social Security_Disability Insurance	DDS001	10	0.00	Suspended for Reimbursement	Yes	077400050	
SOUINS	Social Security_bisability insurance of bA 90.001	165	165	Social Security_Disability	DD3001	10	0.00	Suspended for Reimbursement	165	077400030	
SSDINS	Social Security_Disability Insurance CFDA 96.001	Yes	Yes	Insurance	DDS002	10	100.00	Allowed for Reimbursement	Yes	077400050	
	, , , , , , , , , , , , , , , , , , , ,										
SSDINS	Social Security_Disability Insurance CFDA 96.001	Yes	Yes	DDS VR Indirect Federal	VRINDR	10	100.00	Allowed for Reimbursement	Yes	077100050	
SSDINS	Social Security_Disability Insurance CFDA 96.001	Yes	Yes	Statewide Indirect	STINDR	10	100.00	Allowed for Reimbursement	Yes	071400031	
				VR Indirect Disability							
SSDINS	Social Security_Disability Insurance CFDA 96.001	Yes	Yes	Determination System	VRINDR	10	100.00	Allowed for Reimbursement	Yes	077100050	
SSIREI	Supplemental Security Income CFDA 96.006	Vaa	Van	Supplemental Security Income (Reimbursements)	SSIR01	40	400.00	Supponded for Deimburgement	Vac	077000050	
SSIKEI	Supplemental Security Income CFDA 96.006	Yes	Yes	State Chance Business	SSIRUI	10	100.00	Suspended for Reimbursement	Yes	077200050	
STATE0	State Programs	Yes	Yes	Enterprise Program	CHNCEF	10	100.00	Suspended for Reimbursement	Yes	077200068	
0171120	Julio I Togramo	100	100	State Chance Business	OFFICE	10	100.00	Casponaca for Homosarcomonic	100	011200000	
STATE0	State Programs	Yes	Yes	Enterprise Program	CHNF17	10	100.00	Suspended for Reimbursement	Yes	077200068	
				Federal Randolph Shepard							
STATE0	State Programs	Yes	Yes	Budiness Enterprise Program	SHPF17	10	100.00	Suspended for Reimbursement	Yes	077200069	
074750	Otata Basanasa		.,	Federal Randolph Shepard	0110000	4.0	400.00	Over and adding Delively and adding		07700000	
STATE0	State Programs	Yes	Yes	Budiness Enterprise Program	SHPRDF	10	100.00	Suspended for Reimbursement	Yes	077200069	
STEP00	State Training and Employment Program (STEP)	Yes	Yes	UI State Training & Employment Program	UISTEP	10	100.00	Suspended for Reimbursement	No	075700066	
SILFOO	State Training and Employment Frogram (STEF)	165	162	WD State Training &	UISTEF	10	100.00	Suspended for Reimbursement	INO	075700000	
STEP00	State Training and Employment Program (STEP)	Yes	Yes	Employment Program	WDSTEP	10	100.00	Suspended for Reimbursement	No	075500066	
0.2.00	Supported Employment Svc-Indiv Signfcnt						100.00			0.000000	
SUPEMP	Disablty CFDA 84.187	Yes	Yes	Supported Employment	SUPEMG	10	100.00	Suspended for Reimbursement	Yes	077500031	077500031
	Supported Employment Svc-Indiv Signfcnt										
SUPEMP	Disablty CFDA 84.187	Yes	Yes	Supported Employment	SEF16F	10	100.00	Allowed for Reimbursement	Yes	077500050	
	Supported Employment Svc-Indiv Signfcnt										
SUPEMP	Disablty CFDA 84.187	Yes	Yes	Supported Employment	SEF16G	10	100.00	Suspended for Reimbursement	Yes	077500031	
OLIDEMD	Supported Employment Svc-Indiv Signfcnt	V	V	Cumpostad Frankrissant	000 104	40	400.00	Allewed for Deinshursenses	\/	077500050	
SUPEMP	Disablty CFDA 84.187 Supported Employment Svc-Indiv Signfcnt	Yes	Yes	Supported Employment	SPPJ01	10	100.00	Allowed for Reimbursement	Yes	077500050	
SLIDEMD	Disablty CFDA 84.187	Yes	Yes	Supported Employment	SPPJ01	10	0.00	Suspended for Reimbursement	Yes	077500031	
SUFLIVIE	Supported Employment Svc-Indiv Signfcnt	165	165	Supported Employment	355301	10	0.00	Suspended for Iverinbursement	165	077300031	
SUPEMP	Disabity CFDA 84.187	Yes	Yes	Supported Employment	SUPEMF	10	100.00	Allowed for Reimbursement	Yes	077500050	
	Supported Employment Svc-Indiv Signfcnt										
SUPEMP	Disablty CFDA 84.187	Yes	Yes	Supported Employment	SUPEMG	10	100.00	Suspended for Reimbursement	Yes	077500031	077500031
				DOT-DP Aashtoware Project							
T17ASH	DOT-DP Aashtoware Project Testing	Yes	Yes	Testing	BASHTO	10	100.00	Allowed for Reimbursement	Yes	071700080	
				DOT-DP Aashtoware Project		_			1		
T17ASH	DOT-DP Aashtoware Project Testing	Yes	Yes	Testing	BASHTO	5	100.00	Allowed for Reimbursement	Yes	071700080	
T63018	AVTEC Training Courses AVTEC Training Courses	Yes	Yes	AVTEC Training Courses AVTEC Training Courses	BTRAIN	05	100.00	Allowed for Reimbursement	Yes	07RS08107	
T63018 T63018	AVTEC Training Courses AVTEC Training Courses	Yes	Yes	AVTEC Training Courses AVTEC Training Courses	630180	10 10	100.00 100.00	Allowed for Reimbursement Allowed for Reimbursement	Yes	078100080 078100080	
103018	AVIEC Halling Courses	Yes	res	AVIEC Hailing Courses	030180	10	100.00	Allowed for Reimbursement	Yes	078100080	

Major			Budget		Funding	Funding	Reim				
Program		Active	ing		Profile	Priority	Percent			Exp AR Unit	Rev AR Unit
	Major Program Name	Flag	Flag	Program Name				Suspense Status	Eligible		
	Trade Adjustment Assistance (TAA) CFDA	.,		FT 1 11 1 TAA					.,		
TAA000	17.245	Yes	Yes	ET Indirect TAA	ETINDR	10	100.00	Allowed for Reimbursement	Yes	075110050	
TAA000	Trade Adjustment Assistance (TAA) CFDA 17.245	Yes	Yes	Indirect Trade Adjustment Act Admin	ETINDR	10	100.00	Allowed for Reimbursement	Yes	075110050	
TAAUUU	Trade Adjustment Assistance (TAA) CFDA	168	168	ET Indirect TAA Health	ETINDR	10	100.00	Allowed for Reinibursement	168	075110050	
TAA000	17.245	Yes	Yes	Coverage Tax Credit	ETINDR	10	100.00	Allowed for Reimbursement	Yes	075110050	
1701000	Trade Adjustment Assistance (TAA) CFDA	103	103	Coverage Tax Creak	LINDI	10	100.00	/ tilewed for remindredment	103	070110000	
TAA000	17.245	Yes	Yes	TAA MSINDIRECT	INDRCT	10	100.00	Allowed for Reimbursement	Yes	071400050	
	Trade Adjustment Assistance (TAA) CFDA			MS Indirect Trade Adjustment							
TAA000	17.245	Yes	Yes	Act Admin	INDRCT	10	100.00	Allowed for Reimbursement	Yes	071400050	
	Trade Adjustment Assistance (TAA) CFDA			MS Indirect TAA Health							
TAA000	17.245	Yes	Yes	Coverage Tax Credit	INDRCT	10	100.00	Allowed for Reimbursement	Yes	071400050	
	Trade Adjustment Assistance (TAA) CFDA			Trade Adjustment Act-							
TAA000	17.245	Yes	Yes	Administration	TAA001	10	100.00	Allowed for Reimbursement	Yes	075100050	
T44000	Trade Adjustment Assistance (TAA) CFDA	\/	V	Trode Adjustment Act Admin	T4.4014/D	40	400.00	Allewed for Deirekurserset	V	075500050	
TAA000	17.245 Trade Adjustment Assistance (TAA) CFDA	Yes	Yes	Trade Adjustment Act Admin Trade Adjustment Act-Case	TAA0WD	10	100.00	Allowed for Reimbursement	Yes	075500050	
TAA000	17.245	Yes	Yes	Management	TAA001	10	100.00	Allowed for Reimbursement	Yes	075100050	
174000	Trade Adjustment Assistance (TAA) CFDA	163	163	Trade Adjustment Act Case	TAAOOT	10	100.00	Allowed for Reimburgement	163	073100030	
TAA000	17.245	Yes	Yes	Management	TAA0WD	10	100.00	Allowed for Reimbursement	Yes	075500050	
1701000	Trade Adjustment Assistance (TAA) CFDA			TAA Case Management	., ., ., ., .		100.00			0.000000	
TAA000	17.245	Yes	Yes	Federal Indirect	INDRCT	10	100.00	Allowed for Reimbursement	Yes	071400050	
	Trade Adjustment Assistance (TAA) CFDA			TAA Health Coverage Tax							
TAA000	17.245	Yes	Yes	Credit	TAA0WD	10	100.00	Allowed for Reimbursement	Yes	075500050	
	Trade Adjustment Assistance (TAA) CFDA										
TAA000	17.245	Yes	Yes	TAA Admin Federal Indirect	INDRCT	10	100.00	Allowed for Reimbursement	Yes	071400050	
	Trade Adjustment Assistance (TAA) CFDA			Trade Adjustment Act							
TAA000	17.245	Yes	Yes	Program	TAA0WD	10	100.00	Allowed for Reimbursement	Yes	075500050	
T 4 4 000	Trade Adjustment Assistance (TAA) CFDA 17.245	\/	V	Trade Adjustment Act-	TA A 004	40	400.00	Allowed for Reimbursement	V	075400050	
TAA000	17.245	Yes	Yes	Program	TAA001	10	100.00	Allowed for Reimbursement	Yes	075100050	
TB0000	Training and Building - WS	Yes	Yes	Training and Building - WS	WSTB00	10	100.00	Suspended for Reimbursement	No	075300065	
100000	Trade and Economic Transition DWG CFDA	103	103	Training and Ballang VVO	WOIDOO	10	100.00	Caoponaca for Rombarcomoni	140	07000000	
TETDWG		Yes	Yes	ETS Indirect for TET DWGs	ETINDR	10	100.00	Allowed for Reimbursement	Yes	075110050	
	Trade and Economic Transition DWG CFDA										
TETDWG	17.277	Yes	Yes	MS Indirect for TET DWGs	INDRCT	10	100.00	Allowed for Reimbursement	Yes	071400050	
	Trade and Economic Transition DWG CFDA			Trade and Economic							
TETDWG		Yes	Yes	Transition DWG-WD	TET0WD	10	100.00	Allowed for Reimbursement	Yes	075500050	
	Trade and Economic Transition DWG CFDA			Trade and Economic							
TETDWG	17.277	Yes	Yes	Transition DWG-WS	TET0WS	10	100.00	Allowed for Reimbursement	Yes	075300050	
TICOMPIC	Tieles to Medi	.,		DO NOT LIGE	TICOLUDIC	4.0	400.00	Owner and adding Delively was a set		075000050	
1K2WKK	Ticket to Work	Yes	Yes	DO NOT USE	TK2WRK	10	100.00	Suspended for Reimbursement	Yes	075300050	
TKT2/V/K	Ticket to Work CFDA 96.008	Yes	Yes	Ticket to Work	TKT2WK	10	100.00	Suspended for Reimbursement	Yes	075300050	
INIZVVN	FIGURE TO WORK OF DA 30.000	162	168	HONGE TO MOLK	INIZWK	10	100.00	Suspended for Keimbursement	168	0/3300050	
TKT2WK	Ticket to Work CFDA 96.008	Yes	Yes	Ticket to Work	TKT2WK	20	100.00	Suspended for Reimbursement	Yes		075300050
		. 55	. 00	UI Technical Vocational			. 55.55		7.00		3.000000
TVEP00	Technical Vocational Education Program (TVEP)	Yes	Yes	Education Program	UITVEP	10	100.00	Suspended for Reimbursement	No	075700067	
				WD Technical Vocational							
TVEP00	Technical Vocational Education Program (TVEP)	Yes	Yes	Education Program	WDTVEP	10	100.00	Suspended for Reimbursement	No	075500067	

Major			Budget		Funding	Funding	Reim				
Program		Active	ing		Profile	Priority	Percent			Exp AR Unit	Rev AR Unit
	Major Program Name	Flag		Program Name				Suspense Status	Eliaible		
UGF000	Workforce Development GFM	Yes	Yes	Workforce Development GF	WDGF00	10	100.00	Suspended for Reimbursement	No	075500030	
	·			·				·			
UGF000	Workforce Development GFM	Yes	Yes	Workforce Development GFM	WDGFM0	10	100.00	Suspended for Reimbursement	No	075500031	
UI0000	Unemployment Insurance (UI) CFDA 17.225	Yes	Yes	DP UI Indirect Federal	INDRCT	10	100.00	Allowed for Reimbursement	Yes	071400050	
				ETS Indirect for UI TRUST							
UI0000	Unemployment Insurance (UI) CFDA 17.225	Yes	Yes	ADMIN	ETINDR	10	100.00	Allowed for Reimbursement	Yes	075110050	
UI0000	Unemployment Insurance (UI) CFDA 17.225	Yes	Yes	ETS Indirect for UI Admin	ETINDR	10	100.00	Allowed for Reimbursement	Yes	075110050	
UI0000	Unemployment Insurance (UI) CFDA 17.225	Yes	Yes	ETS Indirect for UI Tax	ETINDR	10	100.00	Allowed for Reimbursement	Yes	075110050	
UI0000	Unemployment Insurance (UI) CFDA 17.225	Yes	Yes	ETS UI Indirect Federal	INDRCT	10	100.00	Allowed for Reimbursement	Yes	071400050	
UI0000	Unemployment Insurance (UI) CFDA 17.225	Yes	Yes	UI MSDPINDRCT	INDRCT	10	100.00	Allowed for Reimbursement	Yes	071400050	
UI0000	Unemployment Insurance (UI) CFDA 17.225	Yes	Yes	DP UI Tax Indirect Federal	INDRCT	10	100.00	Allowed for Reimbursement	Yes	071400050	
				MS Indirect for UI TRUST							
UI0000	Unemployment Insurance (UI) CFDA 17.225	Yes	Yes	ADMIN	INDRCT	10	100.00	Allowed for Reimbursement	Yes	071400050	
UI0000	Unemployment Insurance (UI) CFDA 17.225	Yes	Yes	MS Indirect for UI Tax	INDRCT	10	100.00	Allowed for Reimbursement	Yes	071400050	
UI0000	Unemployment Insurance (UI) CFDA 17.225	Yes	Yes	UI MSINDIRECT	INDRCT	10	100.00	Allowed for Reimbursement	Yes	071400050	
				Reemployment & Eligibility							
UI0000	Unemployment Insurance (UI) CFDA 17.225	Yes	Yes	Assessment SBR-UI	UI0001	10	100.00	Allowed for Reimbursement	Yes	075200050	
				Reemployment & Eligibility							
UI0000	Unemployment Insurance (UI) CFDA 17.225	Yes	Yes	Assessment SBR-E&TS	UI0001	10	100.00	Allowed for Reimbursement	Yes	075200050	
0.0000	enemployment incurance (el) el 2/1 1/1226	100	100	REA SBR E&TS Federal	010001	10	100.00	7 1110 11 0 0 1 0 1 1 1 1 1 1 1 1 1 1 1	100	010200000	
UI0000	Unemployment Insurance (UI) CFDA 17.225	Yes	Yes	Indirect	INDRCT	10	100.00	Allowed for Reimbursement	Yes	071400050	
UI0000	Unemployment Insurance (UI) CFDA 17.225	Yes	Yes	REA UI Indirect Federal	INDRCT	10	100.00	Allowed for Reimbursement	Yes	071400050	
010000	Champioyment incurance (ci) of bit 17.220	103	103	Reemployment Services and	INDICOT	10	100.00	7 tilowed for remindrediment	103	07 1400000	
UI0000	Unemployment Insurance (UI) CFDA 17.225	Yes	Yes	Eligibility Assessment	UI0001	10	100.00	Allowed for Reimbursement	Yes	075200050	
UI0000	Unemployment Insurance (UI) CFDA 17.225	Yes	Yes	RSEA UI Indirect Federal	INDRCT	10	100.00	Allowed for Reimbursement	Yes	071400050	
UI0000	Unemployment Insurance (UI) CFDA 17.225	Yes	Yes	UI Data Processing	UIDP01	10	100.00	Allowed for Reimbursement	Yes	071700050	
010000	Champioyment incurance (ci) of Brt 17.220	103	103	UI Employment & Training	OIDI OI	10	100.00	7 thowed for remindrediment	103	071700000	
UI0000	Unemployment Insurance (UI) CFDA 17.225	Yes	Yes	Services	UIETS1	10	100.00	Allowed for Reimbursement	Yes	075200050	
UI0000	Unemployment Insurance (UI) CFDA 17.225	Yes	Yes	UI Tax Split 81%/19%	UITXUI	10	81.00	Allowed for Reimbursement	Yes	075700050	
UI0000	Unemployment Insurance (UI) CFDA 17.225	Yes	Yes	UI Tax Split 81%/19%	UITXUI	10	9.50	Allowed for Reimbursement	Yes	075700066	
UI0000	Unemployment Insurance (UI) CFDA 17.225	Yes	Yes	UI Tax Split 81%/19%	UITXUI	10	9.50	Allowed for Reimbursement	Yes	075700067	
0.0000	enemployment incurance (el) el 2/1 1/1226	100	100	Unemployment Insurance	OTTAGE	10	0.00	7 1110 11 0 0 1 0 1 1 1 1 1 1 1 1 1 1 1	100	010100001	
UI0000	Unemployment Insurance (UI) CFDA 17.225	Yes	Yes	Administration-UI	UI0001	10	100.00	Allowed for Reimbursement	Yes	075200050	
0.0000	Champioyinent incurance (Ci) Ci 2/t 11 i220	100	100	UI Admin supplemental funds	010001	10	100.00	7 metreu ier i teminau eement	100	010200000	
UI0000	Unemployment Insurance (UI) CFDA 17.225	Yes	Yes	PMS# "K1"	UI00UI	10	100.00	Allowed for Reimbursement	Yes	075700050	
010000	Champioyment incurance (ci) of Brt 17.220	103	103	Unemployment Insurance	010001	10	100.00	/ liewed for itelinibaleement	103	010100000	
UI0000	Unemployment Insurance (UI) CFDA 17.225	Yes	Yes	Administration	UI00UI	10	100.00	Allowed for Reimbursement	Yes	075700050	
010000	Onemployment insurance (oi) of BN 17.223	163	163	UI Admin Workforce	010001	10	100.00	Allowed for Reimbargement	163	073700030	
UI0000	Unemployment Insurance (UI) CFDA 17.225	Yes	Yes	Development	UI00WD	10	100.00	Allowed for Reimbursement	Yes	075500050	
010000	Champioyment incurance (ci) of bit 17.220	103	103	Unemployment Insurance	OIOOVID	10	100.00	7 tilowed for remindrediment	103	07000000	
UI0000	Unemployment Insurance (UI) CFDA 17.225	Yes	Yes	Administration Additional	UI00UI	10	100.00	Allowed for Reimbursement	Yes	075700050	
010000	Champiografiche insulation (Oi) Of DA 17.225	163	163	Unemployment Insurance	010001	10	100.00	, monoca for recimbulacinient	163	013100030	
				Administration-Additional							
UI0000	Unemployment Insurance (UI) CFDA 17.225	Yes	Yes	Funding	UI00UI	10	100.00	Allowed for Reimbursement	Yes	075700050	
UI0000	Unemployment Insurance (UI) CFDA 17.225	Yes		UI DPTax Split 81%/19%	UIDPTX	10	81.00	Allowed for Reimbursement	Yes	075700050	
UI0000	Unemployment Insurance (UI) CFDA 17.225	Yes	Yes	UI DPTax Split 81%/19%	UIDPTX	10	19.00	Allowed for Reimbursement	Yes	071700050	
	Unemployment Insurance (UI) CFDA 17.225			UI DPTax Split 81%/19%	UIDPTX	20	100.00	Allowed for Reimbursement			
UI0000	1 7	Yes	Yes	UI Admin Indirect Federal					Yes	071700050	
UI0000	Unemployment Insurance (UI) CFDA 17.225	Yes	Yes	of Admin Indirect Federal	INDRCT	10	100.00	Allowed for Reimbursement	Yes	071400050	

Major			Budget		Funding	Funding	Reim				
Program		Active	ing		Profile	Priority	Percent			Exp AR Unit	Rev AR Unit
	Major Program Name	Flag	Flag	Program Name				Suspense Status	Eligible		
	/// OFDA 47 005	.,	.,	UI Prog Integrity &				All It Did	.,		
UI0000	Unemployment Insurance (UI) CFDA 17.225	Yes	Yes	Performance Improvements	UI00UI	10	100.00	Allowed for Reimbursement	Yes	075700050	
				UI SBR Additional Funding- Benefit Audit Recovery							
UI0000	Unemployment Insurance (UI) CFDA 17.225	Yes	Yes	Tracking Sys	UI0001	10	100.00	Allowed for Reimbursement	Yes	075200050	
010000	Champioyment incurance (Ci) of 27 Things	100	100	UI SBR Benefits Audit	010001	10	100.00	7	100	010200000	
				Recovery Tracking System							
UI0000	Unemployment Insurance (UI) CFDA 17.225	Yes	Yes	Upgrade	UI0001	10	100.00	Allowed for Reimbursement	Yes	075200050	
UI0000	Unemployment Insurance (UI) CFDA 17.225	Yes	Yes	UI SBR Data Analytics Tool	UI0001	10	100.00	Allowed for Reimbursement	Yes	075200050	
UI0000	Unemployment Insurance (UI) CFDA 17.225	Yes	Yes	UI SBR Physical Security	UI0001	10	100.00	Allowed for Reimbursement	Yes	075200050	
				UI SBR State Information Data							
1.110000	Ha and I and		.,	Exchange System	1,110,004	40	400.00	Allere d fee Deirek en en en t		075000050	
UI0000	Unemployment Insurance (UI) CFDA 17.225	Yes	Yes	Implementation UI SBR Treasury Offset	UI0001	10	100.00	Allowed for Reimbursement	Yes	075200050	
UI0000	Unemployment Insurance (UI) CFDA 17.225	Yes	Yes	Program Implementation	UI0001	10	100.00	Allowed for Reimbursement	Yes	075200050	
010000	Champioyment indurance (Ci) of E/(17.220	103	103	UI SBR Wage Verification for	010001	10	100.00	7 tilowed for resimbarcoment	103	073200030	
UI0000	Unemployment Insurance (UI) CFDA 17.225	Yes	Yes	SIDES & BARTS	UI0001	10	100.00	Allowed for Reimbursement	Yes	075200050	
UI0000	Unemployment Insurance (UI) CFDA 17.225	Yes	Yes	UI Trust Admin Unit	ETSADM	10	100.00	Allowed for Reimbursement	Yes	075110050	
UI0SAM	DO NOT USE	Yes	Yes	DO NOT USE	SAM000	10	100.00	Suspended for Reimbursement	Yes	075700040	
	Unemployment Insurance-Additional Funding										
UIADDL	CFDA 17.225	Yes	Yes	UI Additional Funding	UIADUI	10	100.00	Allowed for Reimbursement	Yes	075700050	
UIDUAA	Disaster Unemployment Assistance (DUA) ADMIN	Vaa	Van	Disaster Unemployment Assistance (DUA)	UIDUAA	10	100.00	Allowed for Reimbursement	Vaa	075700050	
UIDUAA	ADIVIIN	Yes	Yes	ETS Indirect Disaster	UIDUAA	10	100.00	Allowed for Reimbursement	Yes	075700050	
	Disaster Unemployment Assistance (DUA)			Unemployment Assistance							
UIDUAA	ADMIN	Yes	Yes	(DUA) ADMIN	ETINDR	10	100.00	Allowed for Reimbursement	Yes	075110050	
				MS Indirect Disaster							
	Disaster Unemployment Assistance (DUA)			Unemployment Assistance							
UIDUAA	ADMIN	Yes	Yes	(DUA) ADMIN	INDRCT	10	100.00	Allowed for Reimbursement	Yes	071400050	
	D: (DIA)			B							
UIDUAB	Disaster Unemployment Assistance (DUA) Benefits	Voc	Yes	Disaster Unemployment Assistance (DUA) BENEFITS	UIDUAB	10	100.00	Allowed for Reimbursement	Yes	075700050	
UIDUAD	Employment and Training Services (ETS) UI	Yes	168	UI Modernization Federal	UIDUAB	10	100.00	Allowed for Reimbursement	168	075700050	
UIMOD0	Modernization	Yes	Yes	Indirect	INDRCT	10	100.00	Allowed for Reimbursement	Yes	071400050	
				Employment and Training							
	Employment and Training Services (ETS) UI			Services (E&TS) UI							
UIMOD0	Modernization	Yes	Yes	Modernization	UIMOD1	10	100.00	Allowed for Reimbursement	Yes	075100050	
				Secure Access							
11104440	O M		.,	Management(SAM) Holding		4.0	400.00	Over and of the Deirekensenset		075700050	
UISAM0	Secure Access Management(SAM)	Yes	Yes	Program	UISAM0	10	100.00	Suspended for Reimbursement	Yes	075700050	
UISAM1	Secure Access Management RSA	Yes	Yes	LAW-MFC-UI Secure Access Management	BSAM11	10	100.00	Allowed for Reimbursement	Yes	075700080	
CIOAWII	2004.07100000 Managoment 110/1	163	163	CSSD-UI Secure Access	DOMINIT	10	100.00		163	070700000	
UISAM1	Secure Access Management RSA	Yes	Yes	Management	BSAM04	10	100.00	Allowed for Reimbursement	Yes	075700080	
	<u> </u>			AHFC-UI Secure Access					1.22		
UISAM1	Secure Access Management RSA	Yes	Yes	Management	BSAM18	10	100.00	Allowed for Reimbursement	Yes	075700080	
				DOR-CIU-UI Secure Access							
UISAM1	Secure Access Management RSA	Yes	Yes	Management	BSAM19	10	100.00	Allowed for Reimbursement	Yes	075700080	

Major			Budget		Funding	Funding	Reim				
Program		Active	ing		Profile	Priority	Percent				Rev AR Unit
	Major Program Name	Flag	Flag	Program Name				Suspense Status	Eligible		
		.,	.,	DOR-TAX-UI Secure Access				All It Bill	.,		
UISAM1	Secure Access Management RSA	Yes	Yes	Management	BSAM20	10	100.00	Allowed for Reimbursement	Yes	075700080	
UISAM1	Secure Access Management BSA	Vaa	Vaa	ACPE-UI Secure Access	BSAM17	40	400.00	Allowed for Reimbursement	Vaa	075700080	
UISAMT	Secure Access Management RSA	Yes	Yes	Management	BSAM17	10	100.00	Allowed for Reimbursement	Yes	075700080	
UISAM1	Secure Access Management RSA	Yes	Yes	HSS-FMS-UI Secure Access Management	BSAM06	10	100.00	Allowed for Reimbursement	Yes	075700080	
UISAWII	Secure Access Management NOA	165	168	HSS-HCS-UI Secure Access	DSAIVIUG	10	100.00	Allowed for Reimbursement	168	0/5/00000	
UISAM1	Secure Access Management RSA	Yes	Yes	Management	BSAM07	10	100.00	Allowed for Reimbursement	Yes	075700080	
OIOAWII	Occure Access Management NoA	163	163	OCS-UI Secure Access	DOAWO7	10	100.00	Allowed for Reimburgement	163	073700000	
UISAM1	Secure Access Management RSA	Yes	Yes	Management	BSAM08	10	100.00	Allowed for Reimbursement	Yes	075700080	
010711111	Coourd / 100000 Warragomont (10/1	100	100	HSS-DPA-UI Secure Access	DOT WINDO	10	100.00	7 moved for resimbarcontent	100	07070000	
UISAM1	Secure Access Management RSA	Yes	Yes	Management	BSAM09	10	100.00	Suspended for Reimbursement	Yes	075700080	
0.07				LMI-UI Secure Access	20,00		100.00			0.0.0000	
UISAM1	Secure Access Management RSA	Yes	Yes	Management	BSAM14	10	100.00	Allowed for Reimbursement	Yes	075700080	
	J			WC-UI Secure Access							
UISAM1	Secure Access Management RSA	Yes	Yes	Management	BSAM15	10	100.00	Allowed for Reimbursement	Yes	075700080	
	Ŭ			LSS-UI Secure Access							
UISAM1	Secure Access Management RSA	Yes	Yes	Management	BSAM13	10	100.00	Allowed for Reimbursement	Yes	075700080	
	_			WS-UI Secure Access							
UISAM1	Secure Access Management RSA	Yes	Yes	Management	BSAM03	10	100.00	Allowed for Reimbursement	Yes	075700080	
				WD-UI Secure Access							
UISAM1	Secure Access Management RSA	Yes	Yes	Management	BSAM02	10	100.00	Allowed for Reimbursement	Yes	075700080	
				UI-DP Secure Access							
UISAM1	Secure Access Management RSA	Yes	Yes	Management	BSAMDP	10	100.00	Allowed for Reimbursement	Yes	071700080	
				DVR-UI Secure Access							
UISAM1	Secure Access Management RSA	Yes	Yes	Management	BSAM16	10	100.00	Allowed for Reimbursement	Yes	075700080	
				AVTEC-UI Secure Access							
UISAM1	Secure Access Management RSA	Yes	Yes	Management	BSAM12	10	100.00	Allowed for Reimbursement	Yes	075700080	
				UI SBR State Information Data							
				Exchange System							
UISBR0	UI Supplemental Budget Request CFDA 17.225	Yes	Yes	Implementation	SBR0UI	10	100.00	Allowed for Reimbursement	Yes	075700050	
	1110 1 1 1 D 1 1 D 1 1 OFD 1 17 005	.,	.,	Ui SBR BARTS Project Add'I				All IC B. I			
UISBR0	UI Supplemental Budget Request CFDA 17.225	Yes	Yes	Funding	SBR0UI	10	100.00	Allowed for Reimbursement	Yes	075700050	
LUODDO	LII Cumplemental Dudget Degucet CEDA 47 225	V	V	UI SBR Treasury Offset	ODDOLII	40	400.00	Allewed for Deimburgement	V	075700050	
UISBR0	UI Supplemental Budget Request CFDA 17.225	Yes	Yes	Program Implementation	SBR0UI	10	100.00	Allowed for Reimbursement	Yes	075700050	
UISBRD	UI Supplemental Budget Request Data CFDA 17.225	Vaa	Vaa	ET Indirect SBR Data Analytics Tool	ETINDD	40	400.00	Allowed for Reimbursement	Vac	075440050	
UISBRD		Yes	Yes	MS Indirect SBR Data	ETINDR	10	100.00	Allowed for Reimbursement	Yes	075110050	
UISBRD	UI Supplemental Budget Request Data CFDA 17.225	Yes	Yes	Analytics Tool	INDRCT	10	100.00	Allowed for Reimbursement	Yes	071400050	
UISBRD	UI Supplemental Budget Request Data CFDA	165	168	Analytics 100i	INDRUI	10	100.00	Allowed for Reimbursement	165	07 1400050	
UISBRD	17.225	Yes	Yes	UI SBR Data Analytics Tool	SBRDUI	10	100.00	Allowed for Reimbursement	Yes	075700050	
OIODIND	17.220	163	163	Of OBIC Data Arialytics 1001	SBINDOI	10	100.00	Allowed for Reimburgement	163	073700030	
	UI Supplemental Budget Request Data CFDA			UI SBR Prog Integrity and							
UISBRD	17.225	Yes	Yes	Performance Improvements	SBRDUI	10	100.00	Allowed for Reimbursement	Yes	075700050	
0.00110	UI Supplemental Budget Request Data CFDA	. 00	. 00		02.000		. 55.00		100	0.0.0000	
UISBRD	17.225	Yes	Yes	UI SBR Data Physical Security	SBRDUI	10	100.00	Allowed for Reimbursement	Yes	075700050	
3.02.0	-		. 55	Wagner Peyser WS 10% MS	32.1231		.00.00		. 55	2.0.0000	
WAGPE2	Wagner Peyser CFDA 17.207	Yes	Yes	Indirect	ETINDR	10	100.00	Allowed for Reimbursement	Yes	075110050	
	, , , , , , , , , , , , , , , , , , , ,			Wagner Peyser WS 10%							
W	Wagner Peyser CFDA 17.207	Yes	Yes	DETS Indirect	INDRCT	10	100.00	Allowed for Reimbursement	Yes	071400050	

Major			Budget		Funding	Funding	Reim				
Program		Active	ing		Profile	Priority	Percent			Exp AR Unit	Rev AR Unit
	Major Program Name	Flag		Program Name				Suspense Status	Eligible		
WAGPE2	Wagner Peyser CFDA 17.207	Yes	Yes	Wagner Peyser WS Regular	WP00WS	10	100.00	Allowed for Reimbursement	Yes	075300050	
WAGPE2	Wagner Peyser CFDA 17.207	Yes	Yes	Wagner Peyser WS 10%	WP00WS	10	100.00	Allowed for Reimbursement	Yes	075300050	
				ETS Indirect for Wagner							
WAGPEY	Wagner Peyser (WP) 17.207	Yes	Yes	Peyser WD	ETINDR	10	100.00	Allowed for Reimbursement	Yes	075110050	
				ETS Indirect for Wagner							
WAGPEY	Wagner Peyser (WP) 17.207	Yes	Yes	Peyser WS	ETINDR	10	100.00	Allowed for Reimbursement	Yes	075110050	
				ETS Indirect for Wagner							
WAGPEY	Wagner Peyser (WP) 17.207	Yes	Yes	Peyser UI	ETINDR	10	100.00	Allowed for Reimbursement	Yes	075110050	
				ETS Indirect for Wagner							
WAGPEY	Wagner Peyser (WP) 17.207	Yes	Yes	Peyser 10% WS	ETINDR	10	100.00	Allowed for Reimbursement	Yes	075110050	
	N	.,	.,	ET Ind DEIP13 recoded to				All 16 B : 1	.,		
WAGPEY	Wagner Peyser (WP) 17.207	Yes	Yes	WagPey	ETINDR	10	100.00	Allowed for Reimbursement	Yes	075110050	
MAGDEN	Wagner Payer (WD) 47 207	\/	\/	ETS Indirect for Labor Cert	ETIMOD	40	400.00	Allowed for Reimbursement	\/	075440050	
WAGPET	Wagner Peyser (WP) 17.207	Yes	Yes	recoded to Wag Pey	ETINDR	10	100.00	Allowed for Reimbursement	Yes	075110050	
MACDEV	Wagner Peyser (WP) 17.207	Yes	Yes	ETS Indirect for WOTC recoded to Wag Pey	ETINDR	10	100.00	Allowed for Reimbursement	Yes	075110050	
WAGPET	Wagner Feyser (WF) 17.207	168	165	MS Indirect for Wagner	ETINDR	10	100.00	Allowed for Reimbursement	162	075110050	
WACDEV	Wagner Peyser (WP) 17.207	Yes	Yes	Peyser WD	INDRCT	10	100.00	Allowed for Reimbursement	Yes	071400050	
WAGFET	wagner reyser (wr) 17.207	165	165	MS Ind DEIP13 recoded to	INDICT	10	100.00	Allowed for Reimbursement	165	07 1400030	
WAGPEY	Wagner Peyser (WP) 17.207	Yes	Yes	WagPey	INDRCT	10	100.00	Allowed for Reimbursement	Yes	071400050	
WAGILI	Tragilor Foydor (TT) 17:207	103	103	MS Indirect for Labor Cert	INDICOT	10	100.00	7 the weat for Tremme are entreme	103	07 1400000	
WAGPEY	Wagner Peyser (WP) 17.207	Yes	Yes	recoded to Wag Pey	INDRCT	10	100.00	Allowed for Reimbursement	Yes	071400050	
	Tragmar ayear (, r			MS Indirect for WOTC			100.00			011100000	
WAGPEY	Wagner Peyser (WP) 17.207	Yes	Yes	recoded to Wag Pey	INDRCT	10	100.00	Allowed for Reimbursement	Yes	071400050	
	, , ,			Wagner Peyser-Data							
WAGPEY	Wagner Peyser (WP) 17.207	Yes	Yes	Processing	WPDP01	10	100.00	Allowed for Reimbursement	Yes	071700050	
	, ,			Wagner Peyser-							
WAGPEY	Wagner Peyser (WP) 17.207	Yes	Yes	Unemployment Insurance	WPUI01	10	100.00	Allowed for Reimbursement	Yes	075200050	
				Wagner Peyser Workforce							
WAGPEY	Wagner Peyser (WP) 17.207	Yes	Yes	Development	WP00WD	10	100.00	Allowed for Reimbursement	Yes	075500050	
				Wagner Peyser Workforce							
WAGPEY	Wagner Peyser (WP) 17.207	Yes	Yes	Services	WP00WS	10	100.00	Allowed for Reimbursement	Yes	075300050	
WAGPEY	Wagner Peyser (WP) 17.207	Yes	Yes	Wagner Peyser 10%	WAYPEY	10	100.00	Allowed for Reimbursement	Yes	075100050	
				Wagner Peyser-Employment							
WAGPEY	Wagner Peyser (WP) 17.207	Yes	Yes	& Training Services	WAYPEY	10	100.00	Allowed for Reimbursement	Yes	075100050	
				Wagner Peyser							
	Wagner Peyser (WP) 17.207	Yes	Yes	Unemployment Insurance	WP00UI	10	100.00	Allowed for Reimbursement	Yes	075700050	
WAGPEY	Wagner Peyser (WP) 17.207	Yes	Yes	Wagner Peyser 10%	WP00WS	10	100.00	Allowed for Reimbursement	Yes	075300050	
14/4 O D E 1/	W			Workforce Service Program	WD 1055	10	400.00	Over and odden Deinskon		0750000::	
WAGPEY	Wagner Peyser (WP) 17.207	Yes	Yes	Receips (Job Fair)	WPJOBF	10	100.00	Suspended for Reimbursement	No	075300041	
\4/4 O D E \/	M	.,		Workforce Service Program	MANDEANIO	40	400.00	Ourse and differ Deireburgs and		075000044	
WAGPEY	Wagner Peyser (WP) 17.207	Yes	Yes	Receips (PAN0)	WPPAN0	10	100.00	Suspended for Reimbursement	No	075300041	
MACDEN	Magner Peyper (MP) 17 207	Ves	Vas	MS Indirect for Wagner	INDROT	10	400.00	Allowed for Boimburgoment	Vas	074 400050	
WAGPEY	Wagner Peyser (WP) 17.207	Yes	Yes	Peyser 10% WS	INDRCT	10	100.00	Allowed for Reimbursement	Yes	071400050	
WACDEY	Wagner Peyser (WP) 17.207	Voc	Voc	DP Wagner Peyser Federal Indirect	INDRCT	10	100.00	Allowed for Reimbursement	Voc	071400050	
WAGPEY	vvagilei reysei (vvr) 17.207	Yes	Yes	MS Indirect for Wagner	INDKCI	10	100.00	Allowed for Reithbursement	Yes	071400050	
WACDEY	Wagner Peyser (WP) 17.207	Yes	Voc	Peyser WS	INDRCT	10	100.00	Allowed for Reimbursement	Yes	071400050	
WAGFEY	vvagner i eyser (vvr) 17.207	res	168	I CYSCI WS	INDKCI	10	100.00	VIIOMED IOI VEILIDUIZEILIGIII	168	07 1400000	

Major			Budget		Funding	Funding	Reim				
Program		Active	ing		Profile	Priority	Percent			Exp AR Unit	Rev AR Unit
	Major Program Name	Flag	Flag	Program Name				Suspense Status	Eligible		
				MS Indirect for Wagner							
WAGPEY	Wagner Peyser (WP) 17.207	Yes	Yes	Peyser UI	INDRCT	10	100.00	Allowed for Reimbursement	Yes	071400050	
	WIA Dislocated Worker Formula Grants (DW)			WIA Dislocated Worker Rapid							
WIA0DW	CFDA 17.278	Yes	Yes	Response	WIA001	10	100.00	Allowed for Reimbursement	Yes	076200050	
14/14 OB14/	WIA Dislocated Worker Formula Grants (DW)		.,	MAIA Distance of Manager Land	14/14.004	40	400.00	Allere de la Deirekersensent		070000050	
WIAODW	CFDA 17.278	Yes	Yes	WIA Dislocated Worker Local	WIA001	10	100.00	Allowed for Reimbursement	Yes	076200050	
WIA0DW	WIA Dislocated Worker Formula Grants (DW) CFDA 17.278	Yes	Yes	WIA Dislocated Worker Statewide	WIA001	10	100.00	Allowed for Reimbursement	Yes	076200050	
WIAODW	WIA Adult Program CFDA 17.258	Yes	Yes	WIA Adult Local	WIA001	10	100.00	Allowed for Reimbursement	Yes	076200050	
WIAADT	WIA Adult Program CFDA 17.258	Yes	Yes	WIA Adult Statewide	WIA001	10	100.00	Allowed for Reimbursement	Yes	076200050	
WINCE	WINT Addit Frogram Of BA 17.200	103	103	Wirt radii Statewide	**17.001	10	100.00	Allowed for Reimburgement	103	07020000	
				ETS Indirect for American							
WIAAME	WIA American Competitiveness CFDA 17.268	Yes	Yes	Apprenticeship Initiative WD	ETINDR	10	100.00	Allowed for Reimbursement	Yes	075110050	
	·										
				ETS Indirect for American							
WIAAME	WIA American Competitiveness CFDA 17.268	Yes	Yes	Apprenticeship Initiative WS	ETINDR	10	100.00	Allowed for Reimbursement	Yes	075110050	
				MS Indirect for American							
WIAAME	WIA American Competitiveness CFDA 17.268	Yes	Yes	Apprenticeship Initiative WD	INDRCT	10	100.00	Allowed for Reimbursement	Yes	071400050	
				101 11 11 11							
	WIA Associate Occupatible and OFDA 47 000		.,	MS Indirect for American	INDDOT	40	400.00	Allers of fee Delies bronze as and		074400050	
WIAAME	WIA American Competitiveness CFDA 17.268	Yes	Yes	Apprenticeship Initiative WS	INDRCT	10	100.00	Allowed for Reimbursement	Yes	071400050	
				WIA American Apprenticeship Initiative Workforce							
\/\I∆∆ME	WIA American Competitiveness CFDA 17.268	Yes	Yes	Development	AAI0WD	10	100.00	Allowed for Reimbursement	Yes	075500050	
VVI/ (VIVIL	VVIV 7 till official i Compositivo fices of 27 v 17:200	103	103	Вотоюрителя	70110111	10	100.00	7 tilowed for resimbarcoment	103	073300030	
				WIA American Apprenticeship							
WIAAME	WIA American Competitiveness CFDA 17.268	Yes	Yes	Initiative Workforce Services	AAI0WS	10	100.00	Allowed for Reimbursement	Yes	075300050	
				WIA American Apprenticeship							
WIAAME	WIA American Competitiveness CFDA 17.268	Yes	Yes	Initiative	WIA002	10	100.00	Allowed for Reimbursement	Yes	075100050	
				MS Indirect for American							
WIAAME	WIA American Competitiveness CFDA 17.268	Yes	Yes	Apprenticeship Initiative WS	INDRCT	10	100.00	Allowed for Reimbursement	Yes	071400050	
	W/A N /: 15 0 1 0 5 D A 47 077		.,	ETO L II . (A NEO OD M/D					.,		
WIANEG	WIA National Emergency Grants CFDA 17.277	Yes	Yes	ETS Indirect for NEG SP WD	ETINDR	10	100.00	Allowed for Reimbursement	Yes	075110050	
WIANEG	WIA National Emergency Grants CFDA 17.277	Yes	Yes	ets Indirect for NEG RSIDW grant WD	ETINDR	10	100.00	Allowed for Reimbursement	Yes	075110050	
WIANEG	WIA National Emergency Grants CFDA 17.277	165	162	MS Indirect for NEG RSIDWG	ETINDR	10	100.00	Allowed for Reimbursement	162	075110050	
WIANEG	WIA National Emergency Grants CFDA 17.277	Yes	Yes	WD	INDRCT	10	100.00	Allowed for Reimbursement	Yes	071400050	
WIANEO	WINT National Emergency Grants of BN 17.211	163	163	WB	INDICO	10	100.00	Allowed for Reimburgement	163	07 1400030	
WIANEG	WIA National Emergency Grants CFDA 17.277	Yes	Yes	MS Indirect for NEG SP WD	INDRCT	10	100.00	Allowed for Reimbursement	Yes	071400050	
	3. 3, 3, 3 3 3 3 3 3 3 3 3 3 3 3 3 3 3 3			WIA Dislocated Worker							
				Training-National Emergency							
WIANEG	WIA National Emergency Grants CFDA 17.277	Yes	Yes	Grants	WIA001	10	100.00	Allowed for Reimbursement	Yes	076200050	
				WIA DW-National Emergency							
WIANEG	WIA National Emergency Grants CFDA 17.277	Yes	Yes	Grants-Sector Partnership	WIA001	10	100.00	Allowed for Reimbursement	Yes	076200050	
14/14:	INVIA NICKO DE ESTA ATRACTICA			NEO O	14/14:	,_	400.00	Allers of fan Dair I	.,	0754000-	
WIANEG	WIA National Emergency Grants CFDA 17.277	Yes	Yes	NEG Sector Partnership	WIANEG	10	100.00	Allowed for Reimbursement	Yes	075100050	

Major			Budget		Funding	Funding	Reim	1			
Program		Active	ing		Profile	Priority	Percent			Exp AR Unit	Rev AR Unit
	Major Program Name	Flag	Flag	Program Name				Suspense Status	Eligible		
				WIA NR National Emergency							
WIANEG	WIA National Emergency Grants CFDA 17.277	Yes	Yes	Grant Sector Partnership	NEGSWD	10	100.00	Allowed for Reimbursement	Yes	075500050	
				Reemployment & System							
	W// N // 15 0 0 0 0 0 0 0 0 0 0 0 0 0 0 0 0 0 0	.,	.,	Integration Dislocated Worker					.,		
WIANEG	WIA National Emergency Grants CFDA 17.277	Yes	Yes	Grant	RSIDWD	10	100.00	Allowed for Reimbursement	Yes	075500050	
WIADDD	WIA Pilots, Demonstrations, & Research Projects CFDA 17.261	Yes	Yes	Workforce Data Quality Initiative	WIA001	10	100.00	Allowed for Reimbursement	Yes	071800050	
WIAPDK	WIA Pilots, Demonstrations, & Research Projects	168	168	Illitiative	WIAUUI	10	100.00	Allowed for Reimbursement	168	07 1600050	
WIAPDR	CFDA 17.261	Yes	Yes	WDQI LMI Indirect Federal	INDRCT	10	100.00	Allowed for Reimbursement	Yes	071400050	
VVI/AI DIX	WIA Pilots, Demonstrations, & Research Projects	103	103	WDQI Indirect-Implentation &	INDICOT	10	100.00	/ tilewed for resimbarsement	103	07 1400000	
WIAPDR	CFDA 17.261	Yes	Yes	Testing	INDRCT	10	100.00	Allowed for Reimbursement	Yes	071400050	
				Workforce Data Quality							
	WIA Pilots, Demonstrations, & Research Projects			Initiative Implentation &							
WIAPDR	CFDA 17.261	Yes	Yes	Testing	WIA001	10	100.00	Allowed for Reimbursement	Yes	071800050	
	WIA Pilots, Demonstrations, & Research Projects			WDQI Indirect-Project							
WIAPDR	CFDA 17.261	Yes	Yes	Planning & Assistance	INDRCT	10	100.00	Allowed for Reimbursement	Yes	071400050	
	WIA Pilots, Demonstrations, & Research Projects			Wrkfrc Data Qlty Initiative							
WIAPDR	CFDA 17.261	Yes	Yes	Project Planning & Assistance	WIA001	10	100.00	Allowed for Reimbursement	Yes	071800050	
	MUA Dilete Descriptions & Descriptions			WDQI Indirect-Template							
WIADDD	WIA Pilots, Demonstrations, & Research Projects CFDA 17.261	Vaa	Vac	Formation & Scorecard Production	INDRCT	10	400.00	Allowed for Reimbursement	Vaa	071400050	
WIAPDR	CFDA 17.201	Yes	Yes	Wrkfrc Data Qlty Inttv	INDRCI	10	100.00	Allowed for Reimbursement	Yes	071400050	
				Template							
	WIA Pilots, Demonstrations, & Research Projects			Formation&Scorecard							
WIAPDR	CFDA 17.261	Yes	Yes	Productn	WIA001	10	100.00	Allowed for Reimbursement	Yes	071800050	
				WIA DW NR Technical							
	WIA DW Nat'l Reserve Technical Assist &			Assistance & Training DETS							
WIATAT	Training CFDA 17.281	Yes	Yes	Indirect	ETINDR	10	100.00	Allowed for Reimbursement	Yes	075110050	
				WIA DW NR Technical							
	WIA DW Nat'l Reserve Technical Assist &			Assistance & Training DETS							
WIATAT	Training CFDA 17.281	Yes	Yes	Indirect	INDRCT	10	100.00	Allowed for Reimbursement	Yes	071400050	
				WIA DW-National Reserve-							
\A(I) A T A T	WIA DW Nat'l Reserve Technical Assist &		.,	Technical Assistance &	14/14 004	4.0	400.00	Allered for Deirekers		070000050	
WIATAT	Training CFDA 17.281	Yes	Yes	Training	WIA001	10	100.00	Allowed for Reimbursement	Yes	076200050	
WIATAT	WIA DW Nat'l Reserve Technical Assist & Training CFDA 17.281	Yes	Yes	WIA DW NR-Technical Assistance & Training	TATF15	10	100.00	Allowed for Reimbursement	Yes	075100050	
VVIATAI	WIA DW Nat'l Reserve Technical Assist &	162	168	WIA DW NR Technical	IAIFIO	10	100.00	Allowed for IVelifibringelifelif	162	075100050	
WIATAT	Training CFDA 17.281	Yes	Yes	Assistance & Training	TAT0WD	10	100.00	Allowed for Reimbursement	Yes	075500050	
	WIA Youth Activities CFDA 17.259	Yes	Yes	WIA Youth Local	WIA001	10	100.00	Allowed for Reimbursement	Yes	076200050	
WIAYTH	WIA Youth Activities CFDA 17.259	Yes	Yes	WIA Youth Statewide	WIA001	10	100.00	Allowed for Reimbursement	Yes	076200050	
				Adult Local WD Restoration							
WIOAAD	WIOA Adult Program CFDA 17.258	Yes	Yes	Funding	ADLTWD	10	100.00	Allowed for Reimbursement	Yes	075500050	
	-			Adult Local WS Restoration							
WIOAAD	WIOA Adult Program CFDA 17.258	Yes	Yes	Funding	ADLTWS	10	100.00	Allowed for Reimbursement	Yes	075300050	
				Adult Statewide WD							
WIOAAD	WIOA Adult Program CFDA 17.258	Yes	Yes	Restoration Funding	ADLTWD	10	100.00	Allowed for Reimbursement	Yes	075500050	
				Adult Statewide WS							
WIOAAD	WIOA Adult Program CFDA 17.258	Yes	Yes	Restoration Funding	ADLTWS	10	100.00	Allowed for Reimbursement	Yes	075300050	

Major			Budget		Funding	Funding	Reim				
Program		Active	ing		Profile	Priority	Percent			Exp AR Unit	Rev AR Unit
Ĭ	Major Program Name	Flag	Flag	Program Name				Suspense Status	Eligible		
				Adult Local Workforce							
WIOAAD	WIOA Adult Program CFDA 17.258	Yes	Yes	Development	ADLTWD	10	100.00	Allowed for Reimbursement	Yes	075500050	
	_			Adult Local Workforce							
WIOAAD	WIOA Adult Program CFDA 17.258	Yes	Yes	Services	ADLTWS	10	100.00	Allowed for Reimbursement	Yes	075300050	
				Adult Statewide Workforce							
WIOAAD	WIOA Adult Program CFDA 17.258	Yes	Yes	Development	ADLTWD	10	100.00	Allowed for Reimbursement	Yes	075500050	
				Adult Statewide Workforce							
WIOAAD	WIOA Adult Program CFDA 17.258	Yes	Yes	Services	ADLTWS	10	100.00	Allowed for Reimbursement	Yes	075300050	
				ETS Indirect for Adult Local							
WIOAAD	WIOA Adult Program CFDA 17.258	Yes	Yes	WD	ETINDR	10	100.00	Allowed for Reimbursement	Yes	075110050	
				ETS Indirect for Adult Local							
WIOAAD	WIOA Adult Program CFDA 17.258	Yes	Yes	WS	ETINDR	10	100.00	Allowed for Reimbursement	Yes	075110050	
				ETS Indirect for Adult							
WIOAAD	WIOA Adult Program CFDA 17.258	Yes	Yes	Statewide WD	ETINDR	10	100.00	Allowed for Reimbursement	Yes	075110050	
				MS Indirect for Adult Local							
WIOAAD	WIOA Adult Program CFDA 17.258	Yes	Yes	WD	INDRCT	10	100.00	Allowed for Reimbursement	Yes	071400050	
WIOAAD	WIOA Adult Program CFDA 17.258	Yes	Yes	MS Indirect for Adult Local WS	INDRCT	10	100.00	Allowed for Reimbursement	Yes	071400050	
				MS Indirect for Adult							
	WIOA Adult Program CFDA 17.258	Yes	Yes	Statewide WD	INDRCT	10	100.00	Allowed for Reimbursement	Yes	071400050	
	WIOA Adult Program CFDA 17.258	Yes	Yes	WIOA Adult Local	WIA001	10	100.00	Allowed for Reimbursement	Yes	076200050	
WIOAAD	WIOA Adult Program CFDA 17.258	Yes	Yes	WIOA Adult Statewide	WIA001	10	100.00	Allowed for Reimbursement	Yes	076200050	
	WIOA Dislocated Worker Formula Grants (DW)			Dislocated Worker Local							
WIOADW	CFDA17.278	Yes	Yes	Workforce Development	DW00WD	10	100.00	Allowed for Reimbursement	Yes	075500050	
	WIOA Dislocated Worker Formula Grants (DW)			Dislocated Worker Local							
WIOADW	CFDA17.278	Yes	Yes	Workforce Services	DW00WS	10	100.00	Allowed for Reimbursement	Yes	075300050	
				Dislocated Worker Rapid							
	WIOA Dislocated Worker Formula Grants (DW)			Response Workforce							
WIOADW	CFDA17.278	Yes	Yes	Development	DW00WD	10	100.00	Allowed for Reimbursement	Yes	075500050	
	WIOA Dislocated Worker Formula Grants (DW)			Dislocated Worker Rapid							
WIOADW	CFDA17.278	Yes	Yes	Response Workforce Services	DW00WS	10	100.00	Allowed for Reimbursement	Yes	075300050	
				Dislocated Worker Rapid							
	WIOA Dislocated Worker Formula Grants (DW)			Response WD Restoration							
WIOADW	CFDA17.278	Yes	Yes	Funding	DW00WD	10	100.00	Allowed for Reimbursement	Yes	075500050	
				Dislocated Worker Rapid							
	WIOA Dislocated Worker Formula Grants (DW)	.,	.,	Response WS Restoration				All 16 B : 1	.,		
WIOADW	CFDA17.278	Yes	Yes	Funding	DW00WS	10	100.00	Allowed for Reimbursement	Yes	075300050	
14110 : 5:::	WIOA Dislocated Worker Formula Grants (DW)			Dislocated Worker Statewide	DIMESTIC	, ,	400.00	Allerman de la Dela d		07550000	
WIOADW	CFDA17.278	Yes	Yes	Workforce Development	DW00WD	10	100.00	Allowed for Reimbursement	Yes	075500050	
	MIOA Bistanta d Martin E. J. O. (2000)			District Mark Co.							
14110 : 5:::	WIOA Dislocated Worker Formula Grants (DW)			Dislocated Worker Statewide	DIMESTIC	, .	400.00	Allerman de la Dela d		07500000	
WIOADW	CFDA17.278	Yes	Yes	Workforce Services	DW00WS	10	100.00	Allowed for Reimbursement	Yes	075300050	
WIIO 4 B1	WIOA Dislocated Worker Formula Grants (DW)	\ \ \ \ \ \ \ \ \ \ \ \ \ \ \ \ \ \ \		Dislocated Worker Local WD	DIMOGRAFIE	40	400.00	Allewed for Daire by the second		075500050	
WIOADW	CFDA17.278	Yes	Yes	Restoration Funding	DW00WD	10	100.00	Allowed for Reimbursement	Yes	075500050	
14/10 4 D14/	WIOA Dislocated Worker Formula Grants (DW)	V	V	Dislocated Worker Local WS	DIMOGRACO	40	400.00	Allowed for Boirehumanne	V	07500050	
WIOADW	CFDA17.278	Yes	Yes	Restoration Funding	DW00WS	10	100.00	Allowed for Reimbursement	Yes	075300050	
	WIOA Dielegsted Works: Francis Courts (2010)			Dielegated Warley Otatowick							
14/10 4 D14/	WIOA Dislocated Worker Formula Grants (DW)	V	V	Dislocated Worker Statewide	DIMOGRAD	40	400.00	Allowed for Boirehumanne	V	075500050	
WICADW	CFDA17.278	Yes	Yes	WD Restoration Funding	DW00WD	10	100.00	Allowed for Reimbursement	Yes	075500050	

Major			Budget		Funding	Funding	Reim			
Program		Active	ing		Profile	Priority	Percent			Exp AR Unit Rev AR U
	Major Program Name	Flag	Flag	Program Name				Suspense Status	Eligible	
	WOA D: 1 4 JW 1 5 J 0 4 (DW)			B: 1 . 1W 1 . 0						
14/10 4 514/	WIOA Dislocated Worker Formula Grants (DW)	.,	.,	Dislocated Worker Statewide	DIMONIA	4.0	400.00	Allere de la Deire le conservat	.,	075000050
WIOADW	CFDA17.278	Yes	Yes	WS Restoration Funding	DW00WS	10	100.00	Allowed for Reimbursement	Yes	075300050
\A/IO A D\A/	WIOA Dislocated Worker Formula Grants (DW) CFDA17.278	Yes	Yes	ETS Indirect for Dislocated Worker Local WD	ETINDR	10	100.00	Allowed for Reimbursement	Yes	075110050
WIOADW	WIOA Dislocated Worker Formula Grants (DW)	res	res	ETS Indirect for Dislocated	ETINDR	10	100.00	Allowed for Reimbursement	res	0/5110050
WIOADW	CFDA17.278	Yes	Yes	Worker Local WS	ETINDR	10	100.00	Allowed for Reimbursement	Yes	075110050
WIOADW	WIOA Dislocated Worker Formula Grants (DW)	163	163	ETS Indirect for DW Rapid	LINDI	10	100.00	Allowed for Reimburgement	163	073110030
WIOADW	CFDA17.278	Yes	Yes	Response WD	ETINDR	10	100.00	Allowed for Reimbursement	Yes	075110050
	WIOA Dislocated Worker Formula Grants (DW)			ETS Indirect for DW Rapid			100.00			0.01.0000
WIOADW	CFDA17.278	Yes	Yes	Response WS	ETINDR	10	100.00	Allowed for Reimbursement	Yes	075110050
	WIOA Dislocated Worker Formula Grants (DW)			ETS Indirect for Dislocated						
WIOADW	CFDA17.278	Yes	Yes	Worker Statewide WD	ETINDR	10	100.00	Allowed for Reimbursement	Yes	075110050
	WIOA Dislocated Worker Formula Grants (DW)			MS Indirect for Dislocated						
WIOADW	CFDA17.278	Yes	Yes	Worker Local WD	INDRCT	10	100.00	Allowed for Reimbursement	Yes	071400050
	WIOA Dislocated Worker Formula Grants (DW)			MS Indirect for Dislocated						
WIOADW	CFDA17.278	Yes	Yes	Worker Local WS	INDRCT	10	100.00	Allowed for Reimbursement	Yes	071400050
	WIOA Dislocated Worker Formula Grants (DW)			MS Indirect for Dislocated						
WIOADW	CFDA17.278	Yes	Yes	Worker Rapid Response WD	INDRCT	10	100.00	Allowed for Reimbursement	Yes	071400050
	WIGA B: 1 4 1W 1 5 1 0 4 (BW)			MOLE AC BOLL OF						
MICARM	WIOA Dislocated Worker Formula Grants (DW)	\/	\/	MS Indirect for Dislocated	INDDOT	40	400.00	Allevia d for Deimburgement	V	074 400050
WIOADW	CFDA17.278 WIOA Dislocated Worker Formula Grants (DW)	Yes	Yes	Worker Rapid Response WS MS Indirect for Dislocated	INDRCT	10	100.00	Allowed for Reimbursement	Yes	071400050
MIOADM	CFDA17.278	Yes	Yes	Worker Statewide WD	INDRCT	10	100.00	Allowed for Reimbursement	Yes	071400050
WIOADW	WIOA Dislocated Worker Formula Grants (DW)	168	165	WIOA Dislocated Worker	INDRCI	10	100.00	Allowed for Reimbursement	162	07 1400050
WIOADW	CFDA17.278	Yes	Yes	Rapid Response	WIA001	10	100.00	Allowed for Reimbursement	Yes	076200050
WIOADW	WIOA Dislocated Worker Formula Grants (DW)	103	103	WIOA Dislocated Worker	WIAGOT	10	100.00	/ lilowed for resimbaledment	103	070200000
WIOADW	CFDA17.278	Yes	Yes	Local	WIA001	10	100.00	Allowed for Reimbursement	Yes	076200050
	WIOA Dislocated Worker Formula Grants (DW)			WIOA Dislocated Worker						
WIOADW	CFDA17.278	Yes	Yes	Statewide	WIA001	10	100.00	Allowed for Reimbursement	Yes	076200050
				ETS Indirect for Youth Local						
WIOAYO	WIOA Youth Activities CFDA 17.259	Yes	Yes	WD	ETINDR	10	100.00	Allowed for Reimbursement	Yes	075110050
				ETS Indirect for Youth						
WIOAYO	WIOA Youth Activities CFDA 17.259	Yes	Yes	Statewide WD	ETINDR	10	100.00	Allowed for Reimbursement	Yes	075110050
				MS Indirect for Youth Local						
WIOAYO	WIOA Youth Activities CFDA 17.259	Yes	Yes	WD	INDRCT	10	100.00	Allowed for Reimbursement	Yes	071400050
14110	MIOA Vende Andridge CEDA 17 050			MS Indirect for Youth	11.155.07	,_	400 00	Alleria de Petrol	.,	074 400055
	WIOA Youth Activities CFDA 17.259	Yes	Yes	Statewide WD	INDRCT	10	100.00	Allowed for Reimbursement	Yes	071400050
	WIOA Youth Activities CFDA 17.259	Yes	Yes	WIOA Youth Statewide	WIA001	10	100.00	Allowed for Reimbursement	Yes	076200050
	WIOA Youth Activities CFDA 17.259 WIOA Youth Activities CFDA 17.259	Yes Yes	Yes Yes	WIOA Youth Statewide Youth Activities Local	WIA001 YOUTWD	10 10	100.00	Allowed for Reimbursement Allowed for Reimbursement	Yes Yes	076200050 075500050
	WIOA Youth Activities CFDA 17.259 WIOA Youth Activities CFDA 17.259	Yes	Yes	Youth Activities Statewide	YOUTWD	10	100.00	Allowed for Reimbursement	Yes	075500050
VVIOATO	WIGH TOURI ACTIVITIES OF DA 17.203	162	162	Youth Local Restoration	100100	10	100.00	Anowed for IZentibulsement	162	07000000
WIOAYO	WIOA Youth Activities CFDA 17.259	Yes	Yes	Funding	YOUTWD	10	100.00	Allowed for Reimbursement	Yes	075500050
		100	100	Youth Statewide Restoration	7001110	10	100.00		100	3. 3300000
WIOAYO	WIOA Youth Activities CFDA 17.259	Yes	Yes	Funding	YOUTWD	10	100.00	Allowed for Reimbursement	Yes	075500050
	Work Opportunity Tax Credit Program (WOTC)			Ŭ .				1 1 1 1 1 1 1 1 1 1 1 1 1 1 1 1 1 1 1 1		
WOTC00	CFDA 17.271	Yes	Yes	ETS Indirect for WOTC WD	ETINDR	10	100.00	Allowed for Reimbursement	Yes	075110050
	Work Opportunity Tax Credit Program (WOTC)					-				
WOTC00	CFDA 17.271	Yes	Yes	WOTC MSINDIRECT	INDRCT	10	100.00	Allowed for Reimbursement	Yes	071400050

Major			Budget		Funding	Funding	Reim				
Program		Active	ing		Profile	Priority	Percent				Rev AR Unit
	Major Program Name	Flag	Flag	Program Name				Suspense Status	Eligible		
WOTCOO	Work Opportunity Tax Credit Program (WOTC) CFDA 17.271	Vac	Vaa	Work Opportunity Tax Credit Program	WOTCOA	40	400.00	Allowed for Reimbursement	Vaa	075400050	
WOTCOO	Work Opportunity Tax Credit Program (WOTC)	Yes	Yes	Work Opportunity Tax Credit	WOTC01	10	100.00	Allowed for Reimbursement	Yes	075100050	
WOTC00	CFDA 17.271	Yes	Yes	Program Program	WOTCWD	10	100.00	Allowed for Reimbursement	Yes	075500050	
	Work Opportunity Tax Credit Program (WOTC)							=			
WOTC00	CFDA 17.271	Yes	Yes	WOTC Federal Indirect	INDRCT	10	100.00	Allowed for Reimbursement	Yes	071400050	
WRKCON	Compensation and Working Conditions CFDA 17.005	Yes	Yes	Annual Survey Indirect Federal	INDRCT	10	100.00	Allowed for Reimbursement	Yes	071400050	
WRKCON	Compensation and Working Conditions CFDA 17.005	Yes	Yes	Annual Survey	CWC001	10	50.00	Allowed for Reimbursement	Yes	071800050	
WRKCON	Compensation and Working Conditions CFDA 17.005	Yes	Yes	Annual Survey	CWC001	10	50.00	Allowed for Reimbursement	Yes	071800060	
WRKCON	Compensation and Working Conditions CFDA 17.005	Yes	Yes	Census of Fatal Occupational Injuries (CFOI)	CWC001	10	50.00	Allowed for Reimbursement	Yes	071800050	
WRKCON	Compensation and Working Conditions CFDA 17.005	Yes	Yes	Census of Fatal Occupational Injuries (CFOI)	CWC001	10	50.00	Allowed for Reimbursement	Yes	071800060	
WRKCON	Compensation and Working Conditions CFDA	Yes	Yes	CFOI Indirect Federal	INDRCT	10	100.00	Allowed for Reimbursement	Yes	071400050	
WITHTOON		100	100	AK Health Workforce Hiring	ii (Di (O)	10	100.00	7	100	071100000	
Y60044	AK Health Workforce Hiring Survey and Study	Yes	Yes	Survey and Study	BHIRES	10	100.00	Allowed for Reimbursement	Yes	071800080	
Y60044	AK Health Workforce Hiring Survey and Study	Yes	Yes	AK Health Workforce Hiring Survey and Study	600440	10	100.00	Allowed for Reimbursement	Yes	071800080	
Y60103	Kachemak Bay ABE - AVTEC	Yes	Yes	Kachemak Bay ABE - AVTEC	BKACHE	10	100.00	Allowed for Reimbursement	Yes	078100080	
Y60103	Kachemak Bay ABE - AVTEC	Yes	Yes	Kachemak Bay ABE - AVTEC	BKACHE	5	100.00	Allowed for Reimbursement	Yes	07RS08107	
Y60103	Kachemak Bay ABE - AVTEC	Yes	Yes	Kachemak Bay ABE - AVTEC	601031	10	100.00	Allowed for Reimbursement	Yes	078100080	
Y60120	Overpaid or Underpaid Public Employee Compensation	No	No	Overpaid or Underpaid Public Employee Compensation in the St	BOVERP	10	100.00	Allowed for Reimbursement	Yes	071800080	
	Overpaid or Underpaid Public Employee			Overpaid or Underpaid Public							
Y60120	Compensation	No	No	Employee Compensation	601200	10	100.00	Allowed for Reimbursement	Yes	071800080	
Y60813	Student Graduate Followup	Yes	Yes	Student Graduate Followup	BGRADF	10	100.00	Allowed for Reimbursement	Yes	071800080	
Y60813	Student Graduate Followup	Yes	Yes	Student Graduate Followup	608130	10	100.00	Allowed for Reimbursement	Yes	071800080	



Report Name	ST0017 - Object Structure
Report User	216490
Selected Report Date	7/3/2019
Selected Fiscal Year	2020
Selected Object Cod	All
Selected Object Cate	All
Selected Object Clas	All
Selected Object Gro	All
Selected Object Type	All

Object Fiscal Year	Object Code	Object Name	Active Flag	Budget Flag	Object Class Code	Object Category Code	Object Type Code	Object Group Code
2020	0000	Master Closing Object	Yes	No	0013	0013	0013	0013
2020	0010	General Government	Yes	No	0010	0010	0010	0010
2020	0011	Education	Yes	No	0010	0010	0010	0010
2020	0012	University	Yes	No	0010	0010	0010	0010
2020	0013	Health and Human Services	Yes	No	0010	0010	0010	0010
2020	0014	Law and Justice	Yes	No	0010	0010	0010	0010
2020	0015	Public Protection	Yes	No	0010	0010	0010	0010
2020	0016	Natural Resources	Yes	No	0010	0010	0010	0010
2020	0017	Development	Yes	No	0010	0010	0010	0010
2020	0018	Transportation	Yes	No	0010	0010	0010	0010
2020	0019	Intergovernmental Revenue Sharing	Yes	No	0010	0010	0010	0010
2020	0020	Debt Service	Yes	No	0010	0010	0010	0010
2020	0022	Prior Period Adjustment - Division of Finance Use Only	Yes	Yes	0010	0010	0010	0010
2020	0024	Unallocated Function	Yes	No	0010	0010	0010	0010
2020	0025	Transfers Out	Yes	No	0012	0012	0012	0012
2020	0026	Transfers Out Other Funds	Yes	No	0012	0012	0012	0012
2020	0027	Transfers Out Contributed Capital	Yes	No	0012	0012	0012	0012
2020	0028	UI Fund Tsfrs Out	Yes	No	0012	0012	0012	0012
2020	0029	Transfers Out Personal Services	Yes	Yes	0012	0012	1000	1000
2020	0030	Transfers Out Travel	Yes	Yes	0012	0012	2000	2000
2020	0031	Transfers Out Services	Yes	Yes	0012	0012	3000	2000
2020	0032	Transfers Out Commodities	Yes	Yes	0012	0012	4000	2000
2020	0033	Transfers Out Capital Outlay	Yes	Yes	0012	0012	5000	2000
2020	0034	Transfers Out Grants & Benefits	Yes	Yes	0012	0012	7000	7000
2020	1000	Distributed Regular	Yes	Yes	1000	1000	1000	1000
2020	1001	Overtime Time and 1/2	Yes	Yes	1001	1000	1000	1000
2020	1002	Double Time	Yes	Yes	1001	1000	1000	1000
2020	1003	Straight Time Overtime	Yes	Yes	1001	1000	1000	1000
2020	1004	Not Paid Overtime	Yes	Yes	1001	1000	1000	1000
2020	1005	Leave Taken	Yes	Yes	1002	1000	1000	1000
2020	1006	Expenditure Reduction Wages and Benefits Offset	Yes	Yes	1002	1000	1000	1000
2020	1007	Benefits	Yes	Yes	1003	1000	1000	1000
2020	1008	Leave	Yes	Yes	1003	1000	1000	1000
2020	1009	Insurance	Yes	Yes	1003	1000	1000	1000
2020	1010	Variance	Yes	Yes	1003	1000	1000	1000
2020	1011	Regular Compensation	Yes	Yes	1004	1001	1000	1000

Object					Object	Object	Object	Object
Fiscal Year	Object Code	Object Name	Active Flag	Budget Flag	Class Code	Category Code	Type Code	Group Code
2020	1012	Additional Regular	Yes	Yes	1004	1001	1000	1000
2020	1012	Area Differential	Yes	Yes	1004	1001	1000	1000
2020	1013	Overtime	Yes	Yes	1004	1001	1000	1000
2020	1014	Shift Differential	Yes	Yes	1005	1001	1000	1000
2020	1016	Other Premium Pay	Yes	Yes	1005	1001	1000	1000
2020	1017	One Time Payment	Yes	Yes	1006	1001	1000	1000
2020	1017	Incentive Award Program	Yes	Yes	1006	1001	1000	1000
2020	1019	Rural Relocation Expense Offset	Yes	Yes	1006	1001	1000	1000
2020		·	Yes		1006			1000
	1020	Retroactive Pay		Yes		1001	1000	
2020	1021	Allowances to Employees	Yes	Yes	1006	1001	1000	1000
2020	1022	Sea Duty Pay	Yes	Yes	1006	1001	1000	1000
2020	1023	Leave Taken	Yes	Yes	1007	1001	1000	1000
2020	1024	Liquidated Leave	Yes	Yes	1007	1001	1000	1000
2020	1027	Annual Physical Reimbursement	Yes	Yes	1008	1002	1000	1000
2020	1028	Alaska Supplemental Benefit	Yes	Yes	1008	1002	1000	1000
2020	1029	Public Employee's Retirement System Defined Benefits	Yes	Yes	1008	1002	1000	1000
2020	1030	Public Employee's Retirement System Defined Contribution	Yes	Yes	1008	1002	1000	1000
2020	1031	Public Employee's Retiremnt System Defined Cont Emplyr Match	Yes	Yes	1008	1002	1000	1000
2020	1032	Teacher's Retirement System Defined Benefits	Yes	Yes	1008	1002	1000	1000
2020	1033	Teacher's Retirement System Defined Contribution	Yes	Yes	1008	1002	1000	1000
2020	1034	Public Employee's Retirement System Defined Cont Health Reim	Yes	Yes	1008	1002	1000	1000
2020	1035	Public Employee's Retiremnt Sys Defined Cont Retiree Medical	Yes	Yes	1008	1002	1000	1000
2020	1036	Judicial Retirement System Defined Benefit	Yes	Yes	1008	1002	1000	1000
2020	1037	Public Employee's Retiremnt Sys Defined Benefit Unfnd Liab	Yes	Yes	1008	1002	1000	1000
2020	1038	Teacher's Retirement System Defined Benefit Unfunded Liab	Yes	Yes	1008	1002	1000	1000
2020	1039	Unemployment Insurance	Yes	Yes	1008	1002	1000	1000
2020	1040	Group Health Insurance	Yes	Yes	1008	1002	1000	1000
2020	1041	Basic Life and Travel	Yes	Yes	1008	1002	1000	1000
2020	1042	Worker's Compensation Insurance	Yes	Yes	1008	1002	1000	1000
2020	1043	Northwest Marine Welfare Trust	Yes	Yes	1008	1002	1000	1000
2020	1044	Marine Engineer Boatman's Association Pension	Yes	Yes	1008	1002	1000	1000
2020	1045	Other Alaska Marine Highway System Benefits	Yes	Yes	1008	1002	1000	1000
2020	1046	Labor, Trades and Crafts Health Trust	Yes	Yes	1008	1002	1000	1000
2020	1047	Leave Cash In Employer Charge	Yes	Yes	1008	1002	1000	1000
2020	1048	Terminal Leave Employer Charge	Yes	Yes	1008	1002	1000	1000
2020	1049	Alaska Correctional Officer's Association Injury Leave Cont	Yes	Yes	1008	1002	1000	1000
2020	1050	Cobra Subsidy - ARRA	Yes	Yes	1008	1002	1000	1000
2020	1051	Leave/Holiday Pool	Yes	Yes	1008	1002	1000	1000
2020	1052	Compensation Leave Pool	Yes	Yes	1008	1002	1000	1000
2020	1053	Medicare Tax	Yes	Yes	1009	1002	1000	1000
2020	1054	Payroll Liability Wash	Yes	Yes	1010	1002	1000	1000
2020 2020	1055 1056	Benefcry/Estate_Pay Retirement Benefits	Yes Yes	Yes	1011	1003	1000	100

Object					Object	Object	Object	Object
Fiscal Year	Object Code	Object Name		Budget Flag	Class Code	Category Code	Type Code	Group Code
2020	1057		Flag		1013	1004	1000	1000
		LTC Business Leave Bank Contributions	Yes	Yes				
2020	1058	LTC Business Leave Bank Usage	Yes	Yes	1013	1004	1000	1000
2020	1059	PSEA Business Leave Bank Usage	Yes	Yes	1013	1004	1000	1000
2020	1060	CEA Business Leave Bank Contributions	Yes	Yes	1013	1004	1000	1000
2020	1061	CEA Business Leave Bank Usage	Yes	Yes	1013	1004	1000	1000
2020	1062	GGU Business Leave Bank Contributions	Yes	Yes	1013	1004	1000	1000
2020	1063	GGU Business Leave Bank Usage	Yes	Yes	1013	1004	1000	1000
2020	1064	CCSEA Business Leave Bank Usage	Yes	Yes	1013	1004	1000	1000
2020	1065	MMP Business Leave Bank Contributions	Yes	Yes	1013	1004	1000	1000
2020	1066	MEBA Business Leave Bank Contributions	Yes	Yes	1013	1004	1000	1000
2020	1067	IBU Business Leave Bank Contributions	Yes	Yes	1013	1004	1000	1000
2020	1068	AVTECTA Business Leave Usage	Yes	Yes	1013	1004	1000	1000
2020	1069	SU Business Leave Bank Contributions	Yes	Yes	1013	1004	1000	1000
2020	1070	SU Business Leave Bank Usage	Yes	Yes	1013	1004	1000	1000
2020	1071	MMP Business Leave Bank Usage	Yes	Yes	1013	1004	1000	1000
2020	1072	MEBA Business Leave Bank Usage	Yes	Yes	1013	1004	1000	1000
2020	1073	IBU Business Leave Bank Usage	Yes	Yes	1013	1004	1000	1000
2020	1074	CO Business Leave Bank Contributions	Yes	Yes	1013	1004	1000	1000
2020	1075	CO Business Leave Bank Usage	Yes	Yes	1013	1004	1000	1000
2020	1076	TEAME Business Leave Bank Usage	Yes	Yes	1013	1004	1000	1000
2020	1077	ASEA Legal Trust	Yes	Yes	1014	1004	1000	1000
2020	1078	CEA Legal Trust	Yes	Yes	1015	1004	1000	1000
2020	1079	ASEA Injury Leave Usage	Yes	Yes	1016	1004	1000	1000
2020	1080	SU Legal Trst	Yes	Yes	1017	1004	1000	1000
2020	1081	Payroll Exceptions	Yes	Yes	1018	1004	1000	1000
2020	1082	Personal Services Leave/Holiday Allocations	Yes	Yes	1019	1004	1000	1000
2020	1083	Pension Expense	Yes	Yes	1008	1002	1000	1000
2020	1084	OPEB Expense	Yes	Yes	1008	1002	1000	1000
2020	1085	PSEA-APF Business Leave Bank Usage	Yes	Yes	1013	1004	1000	1000
2020	1970	Personal Services Transfer	Yes	Yes	1021	1004	1000	1000
2020	1979	Personal Services Management Allocations	Yes	Yes	1020	1004	1000	1000
2020	2000	In-State Employee Airfare	Yes	Yes	2000	2000	2000	2000
2020	2001	In-State Employee Surface Transportation	Yes	Yes	2000	2000	2000	2000
2020	2002	In-State Employee Lodging	Yes	Yes	2000	2000	2000	2000
2020	2003	In-State Employee Meals and Incidentals	Yes	Yes	2000	2000	2000	2000
2020	2004	In-State Employee Reimbursable Travel Costs	Yes	Yes	2000	2000	2000	2000
2020	2005	In-State Non-Employee Airfare	Yes	Yes	2001	2000	2000	2000
2020	2006	In-State Non-Employee Surface Transportation	Yes	Yes	2001	2000	2000	2000
2020	2007	In-State Non-Employee Lodging	Yes	Yes	2001	2000	2000	2000
2020	2008	In-State Non-Employee Loughig	Yes	Yes	2001	2000	2000	2000
2020	2009	In-State Non-Employee Taxable Per Diem	Yes	Yes	2001	2000	2000	2000
2020	2009	In-State Non-Employee Taxable Reimbursement	Yes	Yes	2001	2000	2000	2000
2020	2011	In-State Non-Employee Juror Surface Transportation	Yes	Yes	2001	2000	2000	2000

Object					Object	Object	Object	Object
Fiscal Year	Object Code	Object Name	Active Flag	Budget Flag	Class Code	Category Code	Type Code	Group Code
2020	2012	Out-State Employee Airfare	Yes	Yes	2002	2001	2000	2000
2020	2012	Out-State Employee Surface Transportation	Yes	Yes	2002	2001	2000	2000
2020	2013	Out-State Employee Lodging	Yes	Yes	2002	2001	2000	2000
2020	2015	Out-State Employee Meals and Incidentals	Yes	Yes	2002	2001	2000	2000
2020	2016	Out-State Employee Reimbursable Travel Costs	Yes	Yes	2002	2001	2000	2000
2020	2017	Out-State Non-Employee Airfare	Yes	Yes	2002	2001	2000	2000
2020	2017	Out-State Non-Employee Amare Out-State Non-Employee Surface Transportation	Yes	Yes	2003	2001	2000	2000
2020	2019		Yes	Yes	2003	2001	2000	2000
2020	2019	Out-State Non-Employee Lodging	Yes		2003	2001	2000	
		Out-State Non-Employee Meals and Incidentals		Yes				2000
2020	2021	Out-State Non-Employee Taxable Per Diem	Yes	Yes	2003	2001	2000	2000
2020	2022	Out-State Non-Employee Non-Taxable Reimbursement	Yes	Yes	2003	2001	2000	2000
2020	2023	Legislator Transportation	Yes	Yes	2004	2002	2000	2000
2020	2024	Legislator Session Per Diem	Yes	Yes	2004	2002	2000	2000
2020	2025	Legislator Relocation	Yes	Yes	2004	2002	2000	2000
2020	2026	Legislator Long Term Interim Per Diem	Yes	Yes	2004	2002	2000	2000
2020	2027	Legislator Travel Per Diem	Yes	Yes	2004	2002	2000	2000
2020	2028	Move Household Goods	Yes	Yes	2005	2003	2000	2000
2020	2029	Move Travel/Lodging	Yes	Yes	2005	2003	2000	2000
2020	2030	Move Meals	Yes	Yes	2005	2003	2000	2000
2020	2031	Premove Travel	Yes	Yes	2005	2003	2000	2000
2020	2032	Premove Meals	Yes	Yes	2005	2003	2000	2000
2020	2033	Moving - Temporary Quarters Lodging	Yes	Yes	2005	2003	2000	2000
2020	2034	Moving - Temporary Quarters Meals	Yes	Yes	2005	2003	2000	2000
2020	2035	Moving - Other Moving Exps	Yes	Yes	2005	2003	2000	2000
2020	2036	Cash Advance Fee	Yes	Yes	2006	2004	2000	2000
2020	2037	AKPAY Travel Expense	Yes	Yes	2006	2004	2000	2000
2020	2970	Travel Cost Transfer	Yes	Yes	2006	2004	2000	2000
2020	2979	Travel Management Allocation	Yes	Yes	2006	2004	2000	2000
2020	3000	Training/Conferences	Yes	Yes	3000	3000	3000	2000
2020	3001	Test Monitor/Proctor	Yes	Yes	3000	3000	3000	2000
2020	3002	Memberships	Yes	Yes	3000	3000	3000	2000
2020	3003	Employee Tuition	Yes	Yes	3000	3000	3000	2000
2020	3004	Accounting/Auditing	Yes	Yes	3001	3000	3000	2000
2020	3005	Management/Consulting	Yes	Yes	3001	3000	3000	2000
2020	3006	Grantee Monitoring	Yes	Yes	3001	3000	3000	2000
2020	3007	Loan Service Fees	Yes	Yes	3001	3000	3000	2000
2020	3008	Loan Forgiveness Exp	Yes	Yes	3001	3000	3000	2000
2020	3009	Bad Debt Expense	Yes	Yes	3001	3000	3000	2000
2020	3010	Insurance/Bonds	Yes	Yes	3001	3000	3000	2000
2020	3011	Insurance Claims	Yes	Yes	3001	3000	3000	2000
2020	3012	Securities Lending Expense	Yes	Yes	3001	3000	3000	2000
2020	3012	Penalties And Fines			3001	3000	3000	2000
			Yes	Yes				
2020	3014	Interest Expense	Yes	Yes	3001	3000	3000	2000

Object					Object	Object	Object	Object
Fiscal Year	Object Code	Object Name	Active Flag	Budget Flag	Class Code	Category Code	Type Code	Group Code
2020	3015	Redeemed Field Warrants Without Financial Coding	Yes	Yes	3001	3000	3000	2000
2020	3016	Claim/Judgement Non-Taxable	Yes	Yes	3001	3000	3000	2000
2020	3017	Claim/Judgement-Taxable	Yes	Yes	3001	3000	3000	2000
2020	3017	Judgement/Settlement Interest	Yes	Yes	3001	3000	3000	2000
2020	3019	Uncleared 1Card Transactions	Yes	Yes	3001	3000	3000	2000
2020	3020	Custody Care	Yes	Yes	3002	3000	3000	2000
2020	3020	·	Yes	Yes	3002	3000	3000	2000
2020	3021	Jury	Yes	Yes	3002	3000	3000	2000
		Attorney						
2020	3023	Expert Witness	Yes	Yes	3002	3000	3000	2000
2020	3024	Non-Expert Witness	Yes	Yes	3002	3000	3000	2000
2020	3025	Hearing/Mediation	Yes	Yes	3002	3000	3000	2000
2020	3026	Transcription/Record	Yes	Yes	3002	3000	3000	2000
2020	3027	Case Costs	Yes	Yes	3002	3000	3000	2000
2020	3028	Settlement Legal Fees	Yes	Yes	3002	3000	3000	2000
2020	3029	Information Technology Training	Yes	Yes	3003	3000	3000	2000
2020	3030	Information Technology Consulting	Yes	Yes	3003	3000	3000	2000
2020	3031	Information Technology Equipment Leases	Yes	Yes	3003	3000	3000	2000
2020	3032	Software Licensing	Yes	Yes	3003	3000	3000	2000
2020	3033	Software Maintenance	Yes	Yes	3003	3000	3000	2000
2020	3034	Television	Yes	Yes	3004	3000	3000	2000
2020	3035	Long Distance	Yes	Yes	3004	3000	3000	2000
2020	3036	Local/Equipment Charges	Yes	Yes	3004	3000	3000	2000
2020	3037	Data/Network	Yes	Yes	3004	3000	3000	2000
2020	3038	Cellular Phones	Yes	Yes	3004	3000	3000	2000
2020	3039	Other Wireless Charges	Yes	Yes	3004	3000	3000	2000
2020	3040	Psychiatric	Yes	Yes	3005	3000	3000	2000
2020	3041	Medical	Yes	Yes	3005	3000	3000	2000
2020	3042	Dental	Yes	Yes	3005	3000	3000	2000
2020	3043	Freight	Yes	Yes	3006	3000	3000	2000
2020	3044	Courier	Yes	Yes	3006	3000	3000	2000
2020	3045	Postage	Yes	Yes	3006	3000	3000	2000
2020	3046	Advertising	Yes	Yes	3007	3000	3000	2000
2020	3047	Promotions	Yes	Yes	3007	3000	3000	2000
2020	3048	Electricity	Yes	Yes	3008	3000	3000	2000
2020	3049	Water and Sewage	Yes	Yes	3008	3000	3000	2000
2020	3050	Disposal	Yes	Yes	3008	3000	3000	2000
2020	3051	Natural Gas/Propane	Yes	Yes	3008	3000	3000	2000
2020	3052	Heating Oil	Yes	Yes	3008	3000	3000	2000
2020	3053	Architect/Engineer	Yes	Yes	3009	3000	3000	2000
2020	3054	Surveys/Appraisals	Yes	Yes	3009	3000	3000	2000
2020	3055	Inspections/Testing	Yes	Yes	3009	3000	3000	2000
2020	3056	Structure, Infrastructure and Land - Repairs/Maintenance	Yes	Yes	3009	3000	3000	2000
2020	3057	Structure, Infrastructure and Land - Rentals/Leases	Yes	Yes	3009	3000	3000	2000

Object Fiscal Year	Object Code	Object Name	Active Flag	Budget Flag	Object Class Code	Object Category Code	Object Type Code	Object Group Code
2020	3058	Equipment and Machinery - Repairs/Maintenance	Yes	Yes	3010	3000	3000	2000
2020	3059	Equipment and Machinery - Rentals/Leases	Yes	Yes	3010	3000	3000	2000
2020	3060	Equipment Operator Charges	Yes	Yes	3010	3000	3000	2000
2020	3061	Conservation/Environmental	Yes	Yes	3011	3000	3000	2000
2020	3062	Economic/Development	Yes	Yes	3011	3000	3000	2000
2020	3063	Program Management/Consulting	Yes	Yes	3011	3000	3000	2000
2020	3064	Interpreter	Yes	Yes	3011	3000	3000	2000
2020	3065	Safety Services	Yes	Yes	3011	3000	3000	2000
2020	3066	Print/Copy/Graphics	Yes	Yes	3011	3000	3000	2000
2020	3067	Honorariums/Stipend	Yes	Yes	3011	3000	3000	2000
2020	3068	Laundry	Yes	Yes	3011	3000	3000	2000
2020	3069	Commission Sales	Yes	Yes	3011	3000	3000	2000
2020	3070	Commission Retainage	Yes	Yes	3011	3000	3000	2000
2020	3071	Elections	Yes	Yes	3011	3000	3000	2000
2020	3072	Longshoring/Stevedor	Yes	Yes	3011	3000	3000	2000
2020	3073	Transport Services	Yes	Yes	3011	3000	3000	2000
2020	3074	K-9 Unit	Yes	Yes	3011	3000	3000	2000
2020	3075	Legislative Allowances	Yes	Yes	3011	3000	3000	2000
2020	3076	Inter-Agency Federal Indirect Rate Allocation	Yes	Yes	3012	3001	3000	2000
2020	3077	Inter-Agency Data Processing Operations Allocation	Yes	Yes	3013	3001	3000	2000
2020	3078	Inter-Agency Disaster Relief	Yes	Yes	3014	3001	3000	2000
2020	3079	Inter-Agency Conservation/Environmental	Yes	Yes	3015	3001	3000	2000
2020	3080	Inter-Agency Economic Development	Yes	Yes	3016	3001	3000	2000
2020	3081	Inter-Agency OIT Core Services	Yes	Yes	3017	3001	3000	2000
2020	3082	Inter-Agency OIT Telephone	Yes	Yes	3018	3001	3000	2000
2020	3083	Inter-Agency Storage	Yes	Yes	3019	3001	3000	2000
2020	3084	Inter-Agency Building Maintenance	Yes	Yes	3020	3001	3000	2000
2020	3085	Inter-Agency Mail	Yes	Yes	3021	3001	3000	2000
2020	3086	Inter-Agency Human Resources	Yes	Yes	3022	3001	3000	2000
2020	3087	Inter-Agency Building Leases	Yes	Yes	3023	3001	3000	2000
2020	3088	Inter-Agency Legal	Yes	Yes	3024	3001	3000	2000
2020	3089	Inter-Agency Auditing	Yes	Yes	3025	3001	3000	2000
2020	3090	Inter-Agency Insurance	Yes	Yes	3026	3001	3000	2000
2020	3091	Inter-Agency Financial	Yes	Yes	3027	3001	3000	2000
2020	3092	Inter-Agency Americans with Disabilities Act Compliance	Yes	Yes	3028	3001	3000	2000
2020	3093	Inter-Agency Education/Training	Yes	Yes	3029	3001	3000	2000
2020	3094	Inter-Agency Hearing/Mediation	Yes	Yes	3030	3001	3000	2000
2020	3095	Inter-Agency Construction	Yes	Yes	3031	3001	3000	2000
2020	3096	Inter-Agency Health	Yes	Yes	3032	3001	3000	2000
2020	3097	Inter-Agency Aircraft	Yes	Yes	3033	3001	3000	2000
2020	3098	Inter-Agency Marine	Yes	Yes	3034	3001	3000	2000
2020	3099	Inter-Agency Other Equipment/Machinery	Yes	Yes	3035	3001	3000	2000
2020	3100	Inter-Agency Safety	Yes	Yes	3036	3001	3000	2000

Object					Object	Object	Object	Object
Fiscal Year	Object Code	Object Name	Active Flag	Budget Flag	Class Code	Category Code	Type Code	Group Code
2020	3101	State Equipment Fleet Fixed Costs A87 Unallowed	Yes	Yes	3037	3001	3000	2000
2020	3102	State Equipment Fleet Accident/Damage	Yes	Yes	3037	3001	3000	2000
2020	3103	State Equipment Fleet Summary A87 Allowed	Yes	Yes	3037	3001	3000	2000
2020	3103	Information Technology Equip Repair/Maint	Yes	Yes	3003	3000	3000	2000
2020	3105	Inter-Agency SSoA Accts Pay/Travel	Yes	Yes	3027	3001	3000	2000
2020	3106	Inter-Agency OIT Server Hosting & Storage	Yes	Yes	3017	3001	3000	2000
2020	3107	Inter-Agency OIT MICS	Yes	Yes	3017	3001	3000	2000
2020	3107		Yes	Yes	3017	3001	3000	2000
		Inter-Agency OIT Line of Rusings						
2020	3109	Inter-Agency OIT Line of Business	Yes	Yes	3017	3001	3000	2000
2020	3110	Trust Disbursements	Yes	Yes	3011	3000	3000	2000
2020	3111	Outgoing Grants (Taxable)	Yes	Yes	7001	3000	3000	2000
2020	3112	Sub-Recipient Pass-Through Grants (Non-Taxable)	Yes	Yes	7003	3000	3000	2000
2020	3113	Inter-Agency Sub-Recipient Pass-Through Grants	Yes	Yes	7003	3001	3000	2000
2020	3114	DOT/PF Time & Equipment System	Yes	Yes	3039	3002	3000	2000
2020	3115	Equipment and Machinery - Repairs/Maintenance Overhead	Yes	Yes	3010	3000	3000	2000
2020	3970	Contractual Transfer	Yes	Yes	3011	3000	3000	2000
2020	3979	Inter-Agency Management/Consulting	Yes	Yes	3038	3001	3000	2000
2020	4000	Books and Educational Supplies	Yes	Yes	4000	4000	4000	2000
2020	4001	Equipment/Furniture/Tools/Vehicles	Yes	Yes	4000	4000	4000	2000
2020	4002	Business Supplies	Yes	Yes	4000	4000	4000	2000
2020	4003	Information Technology Equipment	Yes	Yes	4000	4000	4000	2000
2020	4004	Items For Resale	Yes	Yes	4000	4000	4000	2000
2020	4005	Subscriptions	Yes	Yes	4000	4000	4000	2000
2020	4006	I/A Commodity Purchases	Yes	Yes	4000	4000	4000	2000
2020	4007	Growth Control	Yes	Yes	4001	4001	4000	2000
2020	4008	Growth Promotion	Yes	Yes	4001	4001	4000	2000
2020	4009	Food Supplies	Yes	Yes	4002	4002	4000	2000
2020	4010	Clothing & Uniforms	Yes	Yes	4002	4002	4000	2000
2020	4011	Cleaning	Yes	Yes	4002	4002	4000	2000
2020	4012	Non-Food Supplies	Yes	Yes	4002	4002	4000	2000
2020	4013	Liquor	Yes	Yes	4002	4002	4000	2000
2020	4014	Drugs	Yes	Yes	4003	4003	4000	2000
2020	4015	Instruments and Applications	Yes	Yes	4003	4003	4000	2000
2020	4016	Laboratory Supplies	Yes	Yes	4003	4003	4000	2000
2020	4017	Non-Laboratory Supplies	Yes	Yes	4003	4003	4000	2000
2020	4018	Animal Food	Yes	Yes	4003	4003	4000	2000
2020	4019	K-9 Unit	Yes	Yes	4003	4003	4000	2000
2020	4020	Firearms & Ammunition	Yes	Yes	4004	4004	4000	2000
2020	4021	Fire Suppression	Yes	Yes	4004	4004	4000	2000
2020	4022	Other Safety	Yes	Yes	4004	4004	4000	2000
2020	4023	Law Enforcement	Yes	Yes	4004	4004	4000	2000
2020	4023		Yes		4004	4004	4000	2000
		Building Materials		Yes				
2020	4025	Signs and Markers	Yes	Yes	4006	4005	4000	2000

Object					Object	Object	Object	Object
Fiscal	Object	Object Name	Active Flag	Budget Flag	Class Code	Category Code	Type Code	Group Code
			Yes	Yes	4007	4005	4000	2000
		Yes	Yes	4008	4005	4000	2000	
			Yes	Yes	4009	4005	4000	2000
			Yes	Yes	4010	4005	4000	2000
			Yes	Yes	4011	4005	4000	2000
			Yes	Yes	4012	4005	4000	2000
			Yes	Yes	4013	4005	4000	2000
			Yes	Yes	4014	4005	4000	2000
2020	4033		Yes		4015	4005	4000	
		Parts and Supplies		Yes				2000
2020	4035	Paint and Preservative	Yes	Yes	4016	4005	4000	2000
2020	4036	Sand	Yes	Yes	4017	4005	4000	2000
2020	4037	Surface Chemicals	Yes	Yes	4018	4005	4000	2000
2020	4038	Small Tools/Minor Equipment	Yes	Yes	4019	4005	4000	2000
2020	4039	Aviation	Yes	Yes	4020	4005	4000	2000
2020	4040	Marine	Yes	Yes	4020	4005	4000	2000
2020	4041	Vehicle	Yes	Yes	4020	4005	4000	2000
2020	4042	Other Equipment Fuel	Yes	Yes	4020	4005	4000	2000
2020	4045	Inventory Adjustment	Yes	Yes	4000	4000	4000	2000
2020	4046	Damaged Inventory Adjustment	Yes	Yes	4000	4000	4000	2000
2020	4047	Stale Inventory Adjustment	Yes	Yes	4000	4000	4000	2000
2020	4049	Cost of Goods Sold	Yes	Yes	4000	4000	4000	2000
2020	4970	Commodity Transfer	Yes	Yes	4022	4007	4000	2000
2020	4979	Commodity Management Allocation	Yes	Yes	4021	4006	4000	2000
2020	5000	University of Alaska CIP Exp Reported	Yes	Yes	5000	5000	5000	2000
2020	5001	Land Purchases	Yes	Yes	5001	5001	5000	2000
2020	5002	Easements	Yes	Yes	5001	5001	5000	2000
2020	5003	Land Acquisition Costs	Yes	Yes	5001	5001	5000	2000
2020	5004	Royalty Payments	Yes	Yes	5002	5002	5000	2000
2020	5005	Structure Purchases	Yes	Yes	5002	5002	5000	2000
2020	5006	Materials and Supplies	Yes	Yes	5002	5002	5000	2000
2020	5007	Architect/Engineer	Yes	Yes	5002	5002	5000	2000
2020	5008	Structures and Infrastructure Acquisition Costs	Yes	Yes	5002	5002	5000	2000
2020	5009	Works of Art	Yes	Yes	5002	5002	5000	2000
2020	5010	Inspection Testing	Yes	Yes	5002	5002	5000	2000
2020	5011	Utility Relocation	Yes	Yes	5002	5002	5000	2000
2020	5012	Construction	Yes	Yes	5002	5002	5000	2000
2020	5013	Right of Way Condemnation Relocation Costs	Yes	Yes	5002	5002	5000	2000
2020	5014	Capital Lease Princ	Yes	Yes	5003	5003	5000	2000
2020	5015	Capital Lease Intrist	Yes	Yes	5003	5003	5000	2000
2020	5016	Capital Lease Fees	Yes	Yes	5003	5003	5000	2000
2020	5017				5003	5003	5000	2000
		Ambulance/Fire/Puggs	Yes	Yes				
2020	5018	Ambulance/Fire/Buses	Yes	Yes	5004	5004	5000	2000
2020	5019	Automobiles/Trucks	Yes	Yes	5004	5004	5000	2000

Object Fiscal Year	Object Code	Object Name	Active Flag	Budget Flag	Object Class Code	Object Category Code	Object Type Code	Object Group Code
Fiscal Year Object Code Object Name 2020 5020 Boats And Marine 2020 5021 Off Highway Vehicles 2020 5022 I/A Capital Outlay Purchases 2020 5023 Communications 2020 5024 Electronic 2020 5025 Information Technology 2020 5026 Medical and Scientific 2020 5027 Shop/Plant/Industrial		Boats And Marine	Yes	Yes	5004	5004	5000	2000
2020	5021	Off Highway Vehicles	Yes	Yes	5004	5004	5000	2000
2020	5022	I/A Capital Outlay Purchases	Yes	Yes	5004	5004	5000	2000
2020	5023		Yes	Yes	5004	5004	5000	2000
2020	5024	Electronic	Yes	Yes	5004	5004	5000	2000
2020	5025	Information Technology	Yes	Yes	5004	5004	5000	2000
2020	5026	Medical and Scientific	Yes	Yes	5004	5004	5000	2000
2020	5027	Shop/Plant/Industrial	Yes	Yes	5004	5004	5000	2000
2020	5028	Safety	Yes	Yes	5004	5004	5000	2000
2020	5029	Household and Institutional	Yes	Yes	5004	5004	5000	2000
2020	5030	Other Equipment	Yes	Yes	5004	5004	5000	2000
2020	5032	Oil/Gas Production Tax Credit Certificates	Yes	Yes	5006	5006	5000	2000
2020	5033	Depreciation Expense	Yes	Yes	5007	5007	5000	2000
2020	5034	Loss/Sale Fixed Assets	Yes	Yes	5008	5008	5000	2000
2020	5970	Capital Outlay Transfer	Yes	Yes	5009	5009	5000	2000
2020	5979	Equipment Management Allocation	Yes	Yes	5005	5005	5000	2000
2020	5999	DOT/PF Personal Services	Yes	Yes	5999	5999	5000	2000
2020	7000	GF-University of Alaska Advance Clearing	Yes	Yes	7000	7000	7000	7000
2020	7001	State and Federal Sub-Recipient Pass-Thru Grants	Yes	Yes	7003	7001	7000	7000
2020	7002	Non-Employee Compensation Grants (Taxable)	Yes	Yes	7001	7001	7000	7000
2020	7003	Non-Employee Compensation Grants (Non-Taxable)	Yes	Yes	7001	7001	7000	7000
2020	7003	Rent Grants (Taxable)	Yes	Yes	7001	7001	7000	7000
2020	7004	Rent Grants (Non-Taxable)	Yes	Yes	7001	7001	7000	7000
2020	7006	Other Income Grants (Taxable)	Yes	Yes	7001	7001	7000	7000
2020	7007	i i	Yes	Yes	7001	7001	7000	7000
2020	7007	Other Income Grants (Non-Taxable)	Yes		7001	7001	7000	7000
		Medical and Health Care Payment Grants (Taxable)		Yes				
2020	7009	Medical and Health Care Payment Grants (Non-Taxable)	Yes	Yes	7001	7001	7000	7000
2020	7010	Miscellaneous Grants (Non-Taxable)	Yes	Yes	7001	7001	7000	7000
2020	7011	Shared Taxes (Taxable)	Yes	Yes	7001	7001	7000	7000
2020	7012	Shared Taxes (Non-Taxable)	Yes	Yes	7001	7001	7000	7000
2020	7013	Local Government Share of Electrical/Telephone Cooprtv Tax	Yes	Yes	7001	7001	7000	7000
2020	7014	Local Government Share of Fisheries Landing Tax	Yes	Yes	7001	7001	7000	7000
2020	7015	Promotion/Outreach/Intervention Infrastructure Grants	Yes	Yes	7001	7001	7000	7000
2020	7016	Hospitals/Clinics and Medical Services Infrastructure Grants	Yes	Yes	7001	7001	7000	7000
2020	7017	Social Assistance Grants	Yes	Yes	7001	7001	7000	7000
2020	7018	Residential Care Grants	Yes	Yes	7001	7001	7000	7000
2020	7019	Non-Residential Treatment Grants	Yes	Yes	7001	7001	7000	7000
2020	7020	Client Services Grants	Yes	Yes	7001	7001	7000	7000
2020	7021	Materials and Supplies Grants	Yes	Yes	7001	7001	7000	7000
2020	7022	Miscellaneous Contracts and Sub-Contracts Grants	Yes	Yes	7001	7001	7000	7000
2020	7023	Core Construction Crew Services Grants	Yes	Yes	7001	7001	7000	7000
2020	7024	Cost Recovery Fisheries Tax AS 16.10.455 (e)	Yes	Yes	7001	7001	7000	7000
2020	7025	EHR Incentive Program Payments	Yes	Yes	7001	7001	7000	7000

Object Fiscal Year	Object Code	Object Name	Active Flag	Budget Flag	Object Class Code	Object Category Code	Object Type Code	Object Group Code
2020	7200	Miscellaneous Benefits (Non-Taxable)	Yes	Yes	7002	7002	7000	7000
2020	7201	State and Federal Sub-Recipient Pass-Thru Benefits	Yes	Yes	7003	7002	7000	7000
2020	7202	Non-Employee Compensation Benefits (Non-Taxable)	Yes	Yes	7002	7002	7000	7000
2020	7203	Rent Benefits (Taxable)	Yes	Yes	7002	7002	7000	7000
2020	7204	Rent Benefits (Non-Taxable)	Yes	Yes	7002	7002	7000	7000
2020	7205	Other Income Benefits (Taxable)	Yes	Yes	7002	7002	7000	7000
2020	7206	Other Income Benefits (Non-Taxable)	Yes	Yes	7002	7002	7000	7000
2020	7207	Medical and Health Care Payment Benefits (Taxable)	Yes	Yes	7002	7002	7000	7000
2020	7208	Medical and Health Care Payment Benefits (Non-Taxable)	Yes	Yes	7002	7002	7000	7000
2020	7209	Social Assistance Benefits	Yes	Yes	7002	7002	7000	7000
2020	7210	Client Travel Benefits (Taxable)	Yes	Yes	7002	7002	7000	7000
2020	7211	Client Travel Benefits (Non-Taxable)	Yes	Yes	7002	7002	7000	7000
2020	7212	Non-Residential Treatment Benefits (Taxable)	Yes	Yes	7002	7002	7000	7000
2020	7213	Non-Residential Treatment Benefits (Non-Taxable)	Yes	Yes	7002	7002	7000	7000
2020	7214	Day Care Benefits (Taxable)	Yes	Yes	7002	7002	7000	7000
2020	7215	Day Care Benefits (Non-Taxable)	Yes	Yes	7002	7002	7000	7000
2020	7216	Miscellaneous Client Services Benefits (Taxable)	Yes	Yes	7002	7002	7000	7000
2020	7217	Miscellaneous Client Services Benefits (Non-Taxable)	Yes	Yes	7002	7002	7000	7000
2020	7218	Client Services Diagnostic/Treatment Benefits (Taxable)	Yes	Yes	7002	7002	7000	7000
2020	7219	Client Services Diagnostic/Treatment Benefits (Non-Taxable)	Yes	Yes	7002	7002	7000	7000
2020	7220	Client Services Assessment Benefits (Taxable)	Yes	Yes	7002	7002	7000	7000
2020	7221	Client Services Assessment Benefits (Non-Taxable)	Yes	Yes	7002	7002	7000	7000
2020	7222	Lodging/Meals Benefits (Taxable)	Yes	Yes	7002	7002	7000	7000
2020	7223	Lodging/Meals Benefits (Non-Taxable)	Yes	Yes	7002	7002	7000	7000
2020	7224	Relocation Assistance Benefits (Taxable)	Yes	Yes	7002	7002	7000	7000
2020	7225	Relocation Assistance Benefits (Non-Taxable)	Yes	Yes	7002	7002	7000	7000
2020	7226	Tools/Supplies/Equipment Benefits	Yes	Yes	7002	7002	7000	7000
2020	7227	College Benefits (Taxable)	Yes	Yes	7002	7002	7000	7000
2020	7228	College Benefits (Non-Taxable)	Yes	Yes	7002	7002	7000	7000
2020	7229	Technical Training Benefits (Taxable)	Yes	Yes	7002	7002	7000	7000
2020	7230	Technical Training Benefits (Non-Taxable)	Yes	Yes	7002	7002	7000	7000
2020	7231	Miscellaneous Training Benefits (Taxable)	Yes	Yes	7002	7002	7000	7000
2020	7232	Miscellaneous Training Benefits (Non-Taxable)	Yes	Yes	7002	7002	7000	7000
2020	7233	Personal Adjustments Benefits (Taxable)	Yes	Yes	7002	7002	7000	7000
2020	7234	Personal Adjustments Benefits (Non-Taxable)	Yes	Yes	7002	7002	7000	7000
2020	7235	Transportation Benefits (Taxable)	Yes	Yes	7002	7002	7000	7000
2020	7236	Transportation Benefits (Non-Taxable)	Yes	Yes	7002	7002	7000	7000
2020	7237	Work Incentive Benefits (Taxable)	Yes	Yes	7002	7002	7000	7000
2020	7238	Work Incentive Benefits (Non-Taxable)	Yes	Yes	7002	7002	7000	7000
2020	7239	Other Services Benefits (Taxable)	Yes	Yes	7002	7002	7000	7000
2020	7240	Other Services Benefits (Non-Taxable)	Yes	Yes	7002	7002	7000	7000
2020	7241	Personal Assistance Benefits (Taxable)	Yes	Yes	7002	7002	7000	7000
2020	7242	Personal Assistance Benefits (Non-Taxable)	Yes	Yes	7002	7002	7000	7000

Object Fiscal Year	Object Code	Object Name	Active Flag	Budget Flag	Object Class Code	Object Category Code	Object Type Code	Object Group Code
2020	7243	Individual Living Skills Benefits	Yes	Yes	7002	7002	7000	7000
2020	7244	Educational Benefits	Yes	Yes	7002	7002	7000	7000
2020	7245	Individual Assistance Benefits	Yes	Yes	7002	7002	7000	7000
2020	7246	Applicant Payment Benefits (Taxable)	Yes	Yes	7002	7002	7000	7000
2020	7247	Applicant Payment Benefits (Non-Taxable)	Yes	Yes	7002	7002	7000	7000
2020	7248	Administrative Allowance Benefits	Yes	Yes	7002	7002	7000	7000
2020	7249	Maintenance Benefits (Taxable)	Yes	Yes	7002	7002	7000	7000
2020	7250	Maintenance Benefits (Non-Taxable)	Yes	Yes	7002	7002	7000	7000
2020	7251	Retirement Benefits	Yes	Yes	7002	7002	7000	7000
2020	7252	Small Business Enterprise Benefits (Taxable)	Yes	Yes	7002	7002	7000	7000
2020	7253	Small Business Enterprise Benefits (Non-Taxable)	Yes	Yes	7002	7002	7000	7000
2020	7254	Disability Determination Medical/Healthcare Bnfts (Taxable)	Yes	Yes	7002	7002	7000	7000
2020	7255	Disability Determination Rent Benefits (Taxable)	Yes	Yes	7002	7002	7000	7000
2020	7256	Unemployment Benefits	Yes	Yes	7002	7002	7000	7000
2020	7257	Non-Employee Compensation Benefits (Taxable)	Yes	Yes	7002	7002	7000	7000
2020	7258	Job Placement Benefits (Taxable)	Yes	Yes	7002	7002	7000	7000
2020	7970	Grants/Benefits Transfer (Non-Taxable)	Yes	Yes	7001	7001	7000	7000
2020	7979	Grants Management Allocation	Yes	Yes	7001	7001	7000	7000
2020	8000	Debt Service Suspense	Yes	Yes	8000	8000	8000	8000
2020	8001	Bond Principal	Yes	Yes	8000	8000	8000	8000
2020	8002	Interest-Bonds	Yes	Yes	8000	8000	8000	8000
2020	8003	Amortization Bond Issuance Cost	Yes	Yes	8000	8000	8000	8000
2020	8004	Amortization Bond Discount	Yes	Yes	8000	8000	8000	8000
2020	8005	Trustee and Agent Fees	Yes	Yes	8000	8000	8000	8000
2020	8006	Arbitrage Rebate	Yes	Yes	8000	8000	8000	8000
2020	9000	In-Kind Match	Yes	No	0013	0013	0013	0013
2020	9001	Budgeted Statistics	Yes	No	0013	0013	0013	0013
2020	9002	Actual Statistics	Yes	No	0013	0013	0013	0013
2020	9003	Indirect Rate Overhead	Yes	No	0013	0013	0013	0013
2020	EQUP	75000 - Capital Outlay Converted Capital Expenditures	Yes	Yes	CCEX	CCEX	5000	2000
2020	TRVL	72000 - Travel Converted Capital Expenditures	Yes	Yes	CCEX	CCEX	2000	2000



ALASKA DEPARTMENT OF
LABOR AND WORKFORCE DEVELOPMENT

FY2020 ICRP

APPENDIX B2 FINANCIAL REPORTS



APPENDIX B2 - INDEX

\mathbf{F}	N	A	N	C	ſΑ	T.	R	EP	U.	R	TI	N	G

FY2018 Operating & Capital Appropriation Expenditure Report - Appendix B2	FY2018 Operating	2 & Capital Appr	ropriation Expenditure Report	- Appendix B2 –
---	------------------	------------------	-------------------------------	-----------------

Unrecovered Indirect Costs from Prior Years - Appendix B2 – 2

FY2018 Comprehensive Annual Financial Report

Website: http://doa.alaska.gov/dof/reports/resource/2018cafr.pdf

Cover and Letter of Transmittal – Pages i and ii only - Appendix B2 – 3

FY2018 Single Audit State of Alaska Report

Website: http://legaudit.akleg.gov/docs/audits/single/statewide/Final-Report-SWSA-18-Web.pdf

Letter of Transmittal and Table of Contents –Page iii only Section III, Schedule of Expenditures of Federal Awards

For the Fiscal Year Ended, June 30, 2018

By Federal Agency - Appendix B2- 4

Section V, Schedule of Expenditures of Federal Awards

For the Fiscal Year Ended, June 30, 2018

By State Agency - Appendix B2 - 5

FY2018 Employee Timesheet for Indirect and Direct Charges - Appendix B2 - 6



Report Name	Indirect Cost Rate ICP Re JR - updated 08-05-2019	port - 4222018
Report User	216490	
Report Date	4/5/2020	
Selected Appropriation Group Codes	All	
Selected Appropriation Type Codes	All	
Selected Appropriation Codes	All	

Total Capital Appropriations	\$ 232,582.99
Total Unbudgeted Capital RSAs	\$ 332,540.41
Total Operating Appropriations	\$ 133,475,738.18
FY2018 Capital and Operating Expenditures	\$ 134,040,861.58

B14A - AV Def Main

B14A - AV Def Main \$ 2,147.35 \$ 2,147.35		1000 - Personal Services	2000 - Travel	3000 - Services	4000 - Commodities	5000 - Capital Outlay	7000 - Grants and Benefits	Total						
	lain	Services	2000 - Travel	3000 - Services		Outlay	Benefits	\$						
	14A - AV Dei Walli				2,147.35			2,147.35						2,147.

B14B - AV Shop Rel

B14B - AV Shop Rel 1,781.94 \$
Sum: 1,781.94 \$

B15A - AV Def Main

	1000 - Personal Services	2000 - Travel	3000 - Services	4000 - Commodities	5000 - Capital Outlay	7000 - Grants and Benefits	otal	
B15A - AV Def Main			96,801.23	69,478.88			\$ 166,280.11	
Sum:			96,801.23	69,478.88			\$ 166,280.11	\$

B15B - AV Shop Rel 2

	1000 - Personal Services	2000 - Travel	3000 - Services	4000 - Commodities	5000 - Capital Outlay	7000 - Grants and Benefits	Total	
B15B - AV Shop Rel 2			1,839.17	-1,781.94			\$ 5	7.23
Sum:			1,839.17	-1,781.94			\$ 5	7.23

Report Name	Indirect Cost Rate ICP Report - 4222018 JR - updated 08-05-2019							
Report User	216490							
Report Date	4/5/2020							
Selected Appropriation Group Codes	All							
Selected Appropriation Type Codes	All							
Selected Appropriation Codes	All							

Total Capital Appropriations	\$ 232,582.99
Total Unbudgeted Capital RSAs	\$ 332,540.41
Total Operating Appropriations	\$ 133,475,738.18
FY2018 Capital and Operating Expenditures	\$ 134,040,861.58

B17E - AVT SUP17 Sec5

	1000 - Personal			4000 -	5000 - Capital	7000 - Grants and		
	Services	2000 - Travel	3000 - Services	Commodities	Outlay	Benefits	Total	
B17E - AVT SUP17 Sec5			12,093.32				\$ 12,093.32	
Sum:			12,093.32				\$ 12,093.32	\$

B17F - AVT SUP17 Sec17

	1000 - Personal Services	2000 - Travel	3000 - Services	4000 - Commodities	5000 - Capital Outlav	7000 - Grants and Benefits		Total	
	Services	2000 - Travel		Commodities	Outlay	Benefits	Φ.		
T SUP17 Sec17			50,223.04				\$	50,223.04	
m:			50,223.04				\$	50,223.04	\$

Total Capital Appropriations \$ 232,582.99

BUBC - DOLWD Unbud RSA

	1000 - Personal Services	2000 - Travel	3000 - Services	4000 - Commodities	5000 - Capital Outlay	7000 - Grants and Benefits	Total	
B18A - AVT STW DM CIP			327,330.76	5,209.65			\$ 332,540.41	
Sum:			327,330.76	5,209.65			\$ 332,540.41	\$

Total Unbudgeted Capital RSAs \$ 332,540.41

Report Name	Indirect Cost Rate ICP Report - 4222018 JR - updated 08-05-2019
Report User	216490
Report Date	4/5/2020
Selected Appropriation Group Codes	All
Selected Appropriation Type Codes	All
Selected Appropriation Codes	All

Total Capital Appropriations	\$ 232,582.99
Total Unbudgeted Capital RSAs	\$ 332,540.41
Total Operating Appropriations	\$ 133,475,738.18
FY2018 Capital and Operating Expenditures	\$ 134,040,861.58

B7CA - CO&ASD

	1000 - Personal			4000 -	5000 - Capital	7000 - Grants and		
	Services	2000 - Travel	3000 - Services	Commodities	Outlay	Benefits	Total	į.
B7CO - CO	761,382.10	24,454.44	124,635.95	10,442.46	5,919.10		\$ 926,834.05	
B7W2 - WIB2	346,833.86	17,471.25	55,829.61	656.01	0.00		\$ 420,790.73	
B7AL - ALRA	391,900.00	31,300.00	82,800.00	32,600.00			\$ 538,600.00	
B7MS - MS	2,818,845.50	4,340.44	505,623.59	11,906.06			\$ 3,340,715.59	
B7HR - HR			0.00				\$ -	
B7LE - LEASING			2,826,993.03	1,906.97	0.00		\$ 2,828,900.00	
B7DP - DP	2,730,634.91	6,390.10	2,072,954.76	39,602.50	22,338.22		\$ 4,871,920.49	
B7LM - LMI	2,918,236.86	25,503.08	507,863.52	20,582.80			\$ 3,472,186.26	
Sum:	9,967,833.23	109,459.31	6,176,700.46	117,696.80	28,257.32		\$ 16,399,947.12	\$

B7WC - WCD

	1000 - Personal Services	2000 - Travel	3000 - Services	4000 - Commodities	5000 - Capital Outlay	7000 - Grants and Benefits	Total	
B7WC - WC	4,223,998.85	18,246.19	1,163,915.27	85,114.33		21,350.40	\$ 5,512,625.04	
B7WA - WC Appeals	253,925.22		45,512.71	2,300.66			\$ 301,738.59	
B7WB - WC BGF	89,117.61		157,343.18			300,216.63	\$ 546,677.42	
B7SF - SIF	188,045.66		44,763.13	3,058.22		2,408,648.77	\$ 2,644,515.78	
B7FF - FF	170,689.74	9,068.57	88,181.99	5,240.79		551,422.74	\$ 824,603.83	
Sum:	4,925,777.08	27,314.76	1,499,716.28	95,714.00		3,281,638.54	\$ 9,830,160.66	\$

Report Name	Indirect Cost Rate ICP Report - 4222018 JR - updated 08-05-2019
Report User	216490
Report Date	4/5/2020
Selected Appropriation Group Codes	All
Selected Appropriation Type Codes	All
Selected Appropriation Codes	All

Total Capital Appropriations	\$ 232,582.99
Total Unbudgeted Capital RSAs	\$ 332,540.41
Total Operating Appropriations	\$ 133,475,738.18
FY2018 Capital and Operating Expenditures	\$ 134,040,861.58

B7LS - LS&S

	1000 - Personal Services	2000 - Travel	3000 - Services	4000 - Commodities	5000 - Capital Outlay	7000 - Grants and Benefits	Total	
B7WH - W&H	1,643,521.68	6,831.89	615,474.44	10,181.23			\$ 2,276,009.24	
B7MI - MI	2,086,062.49	113,132.02	393,545.33	16,267.74	23,185.00		\$ 2,632,192.58	
B7OS - OSH	3,033,646.09	109,335.16	1,386,133.31	46,663.07	11,003.00		\$ 4,586,780.63	
B7AS - ASAC			143,813.30	88.94			\$ 143,902.24	
Sum:	6,763,230.26	229,299.07	2,538,966.38	73,200.98	34,188.00		\$ 9,638,884.69	

B7ET - DETS

	1000 - Personal Services	2000 - Travel	3000 - Services	4000 - Commodities	5000 - Capital Outlay	7000 - Grants and Benefits	Total
B7EA - ETS Admin	938,600.76			21,532.70			\$ 1,096,881.21
B7WS - Wrkfrc Svcs	8,500,519.03	57,656.03	2,675,721.18	108,502.28	119,176.77	3,438,067.41	\$ 14,899,642.70
B7WD - Wrkfrc Dev	3,523,792.25	42,955.66	1,832,638.91	33,863.31		20,358,292.26	\$ 25,791,542.39
B7U2 - UI2	15,120,963.74	52,578.77	4,623,289.30	109,343.69			\$ 19,906,175.50
Sum:	28,083,875.78	162,240.01	9,259,347.59	273,241.98	119,176.77	23,796,359.67	\$ 61,694,241.80

Report Name	Indirect Cost Rate ICP Report - 4222018 JR - updated 08-05-2019
Report User	216490
Report Date	4/5/2020
Selected Appropriation Group Codes	All
Selected Appropriation Type Codes	All
Selected Appropriation Codes	All

Total Capital Appropriations	\$ 232,582.99
Total Unbudgeted Capital RSAs	\$ 332,540.41
Total Operating Appropriations	\$ 133,475,738.18
FY2018 Capital and Operating Expenditures	\$ 134,040,861.58

B7VR - DVR

	1000 - Personal Services	2000 - Travel	3000 - Services	4000 - Commodities	5000 - Capital Outlay	7000 - Grants and Benefits	Total	
B7VR - VRA	880,410.78	5,322.50	125,064.51	3,625.77	5,761.00		\$ 1,020,184.56	
B7CS - CS	8,417,320.73	59,753.91	1,942,830.52	132,482.62		4,615,073.45	\$ 15,167,461.23	
B7DD - DD	2,298,545.21	14,051.22	745,832.61	18,713.46		1,413,523.70	\$ 4,490,666.20	
B7SP - SP	7,688.51	1,041.25	119.20			1,045,456.25	\$ 1,054,305.21	
Sum:	11,603,965.23	80,168.88	2,813,846.84	154,821.85	5,761.00	7,074,053.40	\$ 21,732,617.20	

B7AV - AVTEC

	1000 - Personal Services	2000 - Travel	3000 - Services	4000 - Commodities	5000 - Capital Outlay	7000 - Grants and Benefits	Total	
B7AF - AVTEC FM	874,763.92		1,139,272.97	87,607.56			\$ 2,101,644.45	
B7AV - AVTEC	6,863,703.05	64,884.31	3,124,340.94	1,056,326.91	59,257.82	909,729.23	\$ 12,078,242.26	
Sum:	7,738,466.97	64,884.31	4,263,613.91	1,143,934.47	59,257.82	909,729.23	\$ 14,179,886.71	\$ 14,179,886.7
						Total Operatin	\$ 133,475,738.1	



ALASKA DEPARTMENT OF LABOR AND WORKFORCE DEVELOPMENT FY2020 INDIRECT COST RATE PROPOSAL

APPENDIX B2-2 FY2010, FY2012, FY2014, FY2016, & FY2018 UNRECOVERED INDIRECT COSTS

DESCRIPTION	DEPARTMENT	STATEWIDE	VR Division	ETS Division
Unrecovered indirect costs				
FY2018 FY2018 Direct Personal Services Exp Indirect Cost Rate - Approved Rate Projected Recoveries	65,666,004 a 6.33% a (4,156,658)	65,666,004 a 1.03% a (676,360)	-	27,145,275 4.45% (1,207,965)
FY2018 Direct Personal Services Exp Billed Indirect Cost Rate at a Lower Rate FY2018 DDS Personal Services-Statewide	65,666,004 a 5.93%	2,298,545 b		27,145,275 4.27%
Billed Indirect Cost Rate - Statewide Actual Recoveries	(3,893,994)	1.03% a (23,675)		(1,159,103)
Under Recoveries for FY2018	262,664	652,685	no adjustment	48,862
FY2016 FY2016 Direct Personal Services Exp Indirect Cost Rate - Approved Rate Projected Recoveries FY2016 Direct Personal Services Exp	69,294,272 a 5.51% (3,818,114) 69,294,272 a			
Billed Indirect Cost Rate at a Lower Rate Actual Recoveries	5.36% (3,714,173)			
Under Recoveries for FY2016	103,941	no adjustment	no adjustment	no adjustment
FY2014 FY 2014 Direct Personal Services Exp Indirect Cost Rate - Approved Rate Projected Recoveries	75,833,828 a 5.01% a (3,799,275)			
FY 2014 Direct Personal Services Exp Billed Indirect Cost Rate at a Lower Rate Actual Recoveries	75,833,828 a 5.00% (3,791,691)			
Under Recoveries for FY2014	7,584	no adjustment	no adjustment	no adjustment
FY2012 FY2012 Direct Personal Services Exp Indirect Cost Rate - Approved Rate Projected Recoveries	78,931,251 a 5.42% a (4,278,074)			
FY2012 Direct Personal Services Exp Billed Indirect Cost Rate at a Lower Rate Actual Recoveries	78,931,251 a 5.00% (3,946,563)			
Under Recoveries for FY2012	331,511	no adjustment	no adjustment	no adjustment
FY2010 FY2010 Direct Personal Services Exp Indirect Cost Rate - Approved Rate Projected Recoveries	66,358,195 a 4.88% a (3,238,280)			
FY2010 Direct Personal Services Exp Billed Indirect Cost Rate at a Lower Rate Actual Recoveries	66,358,195 a 4.80% (3,185,193)			
Under Recoveries for FY2010	53,087	no adjustment	no adjustment	no adjustment
Total Carryforward Adjustment from Prior Years Under Recoveries due to Lower Billed Indirect Cost Rate	\$ 758,787	\$ 652,685	no adjustment	\$ 48,862

- a Data from Schedule VII B of FY2020, FY2018, FY2016, and FY2014 Indirect Cost Rate Plans
- b Data for VRD from Schedule V-A Disability Determination Component only of FY2020 Indirect Cost Plan
- c Data from Schedule IX B of FY2020 Indirect Cost Rate Plan



State of Alaska

Comprehensive Annual Financial Report

For the Fiscal Year July 1, 2017 - June 30, 2018



Prepared by:
Department of Administration
Division of Finance

The FY 18 CAFR is expected to be available on or after February 28, 2019 on our Internet web site at http://doa.alaska.gov/dof/reports/cafr.html.

This publication was released by the Department of Administration, Division of Finance to report on the State's financial status. This publication is required by AS 37.05.210



Department of Administration

KELLY TSHIBAKA, COMMISSIONER

10th Fl. State Office Building P.O. Box 110200 Juneau, Alaska 99811-0200 Main: 907.465.2200 Fax: 907.465.2135 www.doa.alaska.gov

February 19, 2019

The Honorable Michael J. Dunleavy, Governor Members of the Legislature Citizens of the State of Alaska

In accordance with Alaska Statute (AS) 37.05.210, it is our pleasure to present the Comprehensive Annual Financial Report (CAFR) of the State of Alaska for the fiscal year ending June 30, 2018. This report has been prepared by the Department of Administration, Division of Finance. Responsibility for both the accuracy of the data, and the completeness and fairness of the presentation, including all disclosures, rests with the State. To the best of our knowledge and belief, the enclosed data is accurate in all material respects and reported in a manner designed to present fairly the financial position and results of operations of the State. Statistical and demographic information are included to enable the reader to gain an understanding of the State's financial activities.

INTRODUCTION

Internal Controls

The Department of Administration, Division of Finance, is primarily responsible for the overall operation of the State's central accounting system. The State's system of internal controls over the accounting system has been designed to provide reasonable, but not absolute, assurance regarding the safeguarding of assets against loss from unauthorized use or disposition, and the reliability of financial records for preparing financial statements and maintaining accountability for assets. The concept of reasonable assurance recognizes that the cost of a control should not exceed the benefits likely to be derived, and the evaluation of costs and benefits requires estimates and judgments by management.

Some component units operate outside the State's central accounting system. Those component units are responsible for establishing and maintaining their own separate internal control structures.

Audits

The Division of Legislative Audit is the principal auditor of the State's reporting entity. The audit of the CAFR was conducted in accordance with generally accepted auditing standards (GAAS). The independent auditor's report is the first item in the financial section of the CAFR and precedes the Management Discussion and Analysis (MD&A) and basic financial statements. The goal of the independent audit is to provide reasonable assurance that the financial statements of the State for the fiscal year ended June 30,

The Honorable Michael J. Dunleavy, Governor Members of the Legislature Citizens of the State of Alaska

2018, are free of material misstatement. The audit involved examining, on a test basis, evidence supporting the amounts and disclosures in the CAFR, assessing the accounting principles used, and evaluating the overall financial statement presentation.

In addition to the annual audit of the State's CAFR, the State is required to undergo an annual single audit in conformity with the provisions of the Single Audit Act Amendments of 1996 and the U.S. Office of Management and Budget's Uniform Grant Guidance 2 CFR Part 200. Information related to this single audit, including a schedule of expenditures of federal awards, the auditor's reports on internal controls and compliance with applicable laws and regulations, and a schedule of findings and questioned costs will be published at a later date under separate cover by the Division of Legislative Audit.

Management's Discussion and Analysis

Governmental Accounting Standards Board Statement No. 34 requires that management provide a narrative introduction, overview, and analysis of the State's financial activities. This transmittal letter is intended to complement the MD&A and should be read in conjunction with it. The MD&A can be found immediately following the independent auditor's report.

PROFILE OF THE STATE OF ALASKA

The State of Alaska was the 49th state admitted into the Union in 1959. The Alaska Constitution was adopted by the Constitutional Convention February 5, 1956, ratified by the people of Alaska April 24, 1956, and became operative with the formal proclamation of statehood January 3, 1959.

There are three branches of government: legislative, executive, and judicial. The legislative power of the State is vested in a legislature consisting of a Senate with a membership of 20 and a House of Representatives with a membership of 40. The executive power of the State is vested in the governor. The judicial power of the State is vested in a supreme court, a superior court, and the courts established by the legislature. The jurisdiction of courts and judicial districts are prescribed by law. The courts constitute a unified judicial system for operation and administration.

The State of Alaska reporting entity reflected in this CAFR, which is described more fully in Note 1 to the basic financial statements, conforms with the requirements of Governmental Accounting Standards Board Statement No. 14, *The Financial Reporting Entity*. These criteria include financial accountability, fiscal dependency, and legal standing. The concept underlying the definition of the financial reporting entity is that elected officials are accountable to their constituents. The financial statements should allow users to distinguish between the primary government (the State) and its component units, with the emphasis being on the primary government. Consequently, this transmittal letter, the MD&A, and the financial statements focus on the State and its activities. Although information pertaining to the discretely presented component units is provided, their separately issued financial statements should be read to obtain a complete overview of their financial position.

The State provides a range of services including education, health and human services, transportation, law enforcement, judicial, public safety, community and economic development, public improvements, and general administrative services.



ALASKA STATE LEGISLATURE

LEGISLATIVE BUDGET AND AUDIT COMMITTEE Division of Legislative Audit



P.O. Box 113300 Juneau, AK 99811-3300 (907) 465-3830 FAX (907) 465-2347

legaudit@akleg.gov

April 10, 2019

Honorable Members of the Alaska State Legislature

The Honorable Michael J. Dunleavy Governor State of Alaska

The Honorable Daniel R. Levinson
Inspector General
Office of the Inspector General
U.S. Department of Health and Human Services

We are pleased to transmit the Single Audit of the State of Alaska for the Fiscal Year Ended June 30, 2018. The audit was conducted in accordance with auditing standards generally accepted in the United States of America, *Government Auditing Standards* issued by the Comptroller General of the United States, and complies with the United States Office of Management and Budget's Uniform Guidance.

The report includes an opinion on the basic financial statements of the State of Alaska for FY 18, findings and recommendations on financial and compliance matters, required auditor's reports on internal controls and compliance, and the Schedule of Expenditures of Federal Awards.

The findings and recommendations included in this report are organized by department and include prior financial and compliance findings not fully corrected by the departments. Our FY 17 single audit contained 78 findings; this report presents a total of 74 findings, 28 of which were presented, at least in part, last year. With your active support and encouragement, we hope to see improvement in the implementation of corrective action for these findings by the State agencies.

We would like to acknowledge the professional assistance and cooperation of the Department of Administration's Division of Finance. The division has a strong professional commitment

-2-

April 10, 2019

Members of the Legislature Governor Dunleavy Inspector General Levinson

to excellence in financial accounting and reporting for the State of Alaska. Its continued efforts toward resolving statewide accounting and reporting concerns are commendable.

The dedicated staff of the Division of Legislative Audit remains committed to improving the financial accountability of the State of Alaska. Your active involvement is critical to improving that accountability. We are available to assist you in that effort.

Kris Curtis, CPA, CISA Legislative Auditor

TABLE OF CONTENTS

(continued)

	Pag	ge
ECTION III – INTERNAL CONTROL AND COMPLIANCE REPORTS AND OTHER INFORMATION		
Independent Auditor's Report on Internal Control over Financial Reporting and on Compliance and Other Matters Based on an		
Audit of the Financial Statements Performed in	**	ř 1
Accordance with Government Auditing Standards	11	1 – 1
Independent Auditor's Report on Compliance for Each Major Federal Program and Report on Internal Control over Compliance		
Required by the <i>Uniform Guidance</i>	II	I – 5
Schedule of Expenditures of Federal Awards by Federal Agency	II	I – 11
Notes to the Schedule of Expenditures of Federal Awards	II	1 – 35
Summary Schedule of Prior Audit Findings	II	I – 39
ECTION IV - CORRECTIVE ACTION PLAN		
Agency Responses	IV	/ - 1
Legislative Auditor's Additional Comments	IV	/ – 95
ECTION V - APPENDICES		
Schedule of Expenditures of Federal Awards by State Agency	V	- 1
Abbraviations	3.7	20

SCHEDULE OF EXPENDITURES OF FEDERAL AWARDS

For the Fiscal Year Ended June 30, 2018

By Federal Agency

Prepared by DOF

CFDA Number	Pass-Through Organization	Grant or Other Identifying Number	Federal Expenditures	Passed through to Subrecipients
			184,162	
16.RD		G00006407	14,490	
			526,512	7,203
		_		
16.017			184,070	156,217
			169,166	149,67
				226,15
16.543	Municipality of Anchorage, Police Department	2010-MC-CX-K031 & 2013-MC FX-K011		
16.554				
16.575				3,639,96
16.585			77,424	
16.588			986,734	238,31
16.590			33,243	33,24
16.593			64,559	
16.738			825,865	312,19
16.741			195,450	
16.742			10,814	
16.751			44,684	
16.754			70,693	
16.812			5,128	
16.813			499,441	
16.827	Crime and Justice Institute at Community Resources for Justice	2015-ZB-BX-K002	97,432	
16.828			119,512	
16.833			167.457	
16.922				
		=	10,453,168	4,762,968
			7,995,123	
17.801				
		_	625,286	
		-	625,286 8,620,409	
		_		
17.258		-		
17.258 17.259		-	8,620,409 2,530,407	1,418,81
		-	8,620,409	1,418,817
17.259		=	8,620,409 2,530,407 2,414,121	
17.259 17.278			2,530,407 2,414,121 3,705,464 8,649,992	
17.259		=	8,620,409 2,530,407 2,414,121 3,705,464 8,649,992 578,117	
17.259 17.278 17.002 17.005			8,620,409 2,530,407 2,414,121 3,705,464 8,649,992 578,117 60,388	
17.259 17.278 17.002 17.005 17.225		=	8,620,409 2,530,407 2,414,121 3,705,464 8,649,992 578,117 60,388 152,424,333	1,418,81
17.259 17.278 17.002 17.005 17.225 17.235		=	8,620,409 2,530,407 2,414,121 3,705,464 8,649,992 578,117 60,388 152,424,333 1,632,247	1,418,81
17.259 17.278 17.002 17.005 17.225 17.235 17.245	Workforce Development Office	AH-10857-00-60	8,620,409 2,530,407 2,414,121 3,705,464 8,649,992 578,117 60,388 152,424,333 1,632,247 39,335	1,418,81
17.259 17.278 17.002 17.005 17.225 17.235 17.245 17.249	Workforce Development Office	AH-10857-00-60	8,620,409 2,530,407 2,414,121 3,705,464 8,649,992 578,117 60,388 152,424,333 1,632,247 39,335 780	1,418,81
17.259 17.278 17.002 17.005 17.225 17.235 17.245 17.249 17.261	Workforce Development Office	AH-10857-00-60	8,620,409 2,530,407 2,414,121 3,705,464 8,649,992 578,117 60,388 152,424,333 1,632,247 39,335 780 279,869	1,418,813 469,383
17.259 17.278 17.002 17.005 17.225 17.235 17.245 17.249 17.261 17.268	Workforce Development Office	AH-10857-00-60	8,620,409 2,530,407 2,414,121 3,705,464 8,649,992 578,117 60,388 152,424,333 1,632,247 39,335 780 279,869 610,532	1,418,812 469,385
17.259 17.278 17.002 17.005 17.225 17.235 17.245 17.249 17.261	Workforce Development Office	AH-10857-00-60	8,620,409 2,530,407 2,414,121 3,705,464 8,649,992 578,117 60,388 152,424,333 1,632,247 39,335 780 279,869	1,418,812 1,418,812 469,385
	16.RD 16.017 16.021 16.540 16.543 16.554 16.575 16.576 16.582 16.588 16.590 16.593 16.741 16.742 16.751 16.754 16.812 16.813 16.827	16.RD 16.017 16.021 16.540 16.543 Municipality of Anchorage, Police Department 16.554 16.575 16.576 16.582 16.588 16.590 16.593 16.738 16.741 16.742 16.751 16.754 16.812 16.813 16.827 Crime and Justice Institute at Community Resources for Justice 16.828 16.833 16.922	16.RD G00006407 16.017 16.021 16.540 16.543 Municipality of Anchorage, Police Department FX-K011 16.554 16.575 16.576 16.582 16.588 16.590 16.738 16.741 16.742 16.751 16.754 16.813 16.827 Crime and Justice Institute at Community Resources for Justice 16.828 16.833 16.922	Number Pass-Through Organization Identifying Number Expenditures 184,162 184,162 14,490 526,512 184,070 184,070 16.021 16.540 409,205 16.543 Municipality of Anchorage, Police Department 2010-MC-CX-K031 & 2013-MC FX-K011 671,315 3,855,995 16.576 33,855,995 16.582 53,773 16.585 77,424 16.588 986,734 16.590 33,243 16.590 33,243 16.591 16.741 16.751 44,684 16.751 16.742 10,814 16.751 16.812 16.813 16.827 Crime and Justice Institute at Community Resources for Justice 16.828 119,512 16.833 167,457 723,804 10,453,168 10,45

SCHEDULE OF EXPENDITURES OF FEDERAL AWARDS

For the Fiscal Year Ended June 30, 2018

By Federal Agency
Prepared by DOF

Federal Program Title	CFDA	Pass-Through Organization	Grant or Other	Federal	Passed through to
	Number		Identifying Number	Expenditures	Subrecipients
WIOA National Dislocated Worker Grants / WIA National Emergency Grants	17.277			1,259,461	325,863
WIOA Dislocated Worker National Reserve Technical Assistance and Training	17.281			70,768	19,346
Trade Adjustment Assistance Community College and Career Training {TAACCCT} Grants	17.282			2,115,912	
Apprenticeship USA Grants	17.285			579,797	342,800
Occupational Safety and Health State Program	17.503			1,446,351	
Consultation Agreements	17.504			641,935	
Mine Health and Safety Grants	17.600			131,494	
Total for U.S. Department of Labor				179,558,136	2,813,629
U.S. Department of Transportation					
Federal Transit Cluster					
Federal Transit Capital Investment Grants	20.500	Federal Transit Administration	AK-55-0003	341,820	0.0088862.032
Federal Transit Capital Investment Grants	20.500			(875,282)	169,645
				(533,462)	169,645
Federal Transit Formula Grants	20.507			31,212,716	
State of Good Repair Grants Program	20.525			20,247,357	
Bus and Bus Facilities Formula Program	20.526			31,610	31,212
Total for Federal Transit Cluster				50,958,221	200,857
Highway Planning and Construction Cluster					
Highway Planning and Construction	20.205			515,903,005	4,856,194
Recreation Trails Program	20.219			965,637	337,952
Federal Lands Access Program	20.224			443,971	V. N. S.
Total for Highway Planning and Construction Cluster				517,312,613	5,194,146
Highway Safety Cluster					
State and Community Highway Safety	20.600			1,036,358	503,456
State Traffic Safety Information System Improvement Grants	20.610			34,738	- 3
Incentive Grant Program to Increase Motorcyclist Safety	20.612			40,191	
Child Safety and Child Booster Seats Incentive Grants	20.613			1,738	1,714
National Priority Safety Programs	20.616			1,657,919	845,037
Total for Highway Safety Cluster				2,770,944	1,350,207
Research and Development Cluster					
Highway Research and Development Program	20.200			204,182	
University Transportation Centers Program	20.701	University of Washington	BPO#3882	186,121	
University Transportation Centers Program	20.701	University of Washington	UWSC10217 BPO28344	55,822	
University Transportation Centers Program	20.701			1,333,472	820,579
				1,575,415	820,579
Pipeline Safety Research Competitive Academic Agreement Program (CAAP)	20.724			38,251	
Total for Research and Development Cluster				1,817,848	820,579
Transit Services Programs Cluster					
Enhanced Mobility of Seniors and Individuals with Disabilities	20.513			354,392	337,400
Total for Transit Services Programs Cluster				354,392	337,400
Airport Improvement Program	20.106			149,847,050	
Air Transportation Centers of Excellence	20.109			23,667	
Highway Research and Development Program	20.200			384,014	
Highway Training and Education	20.215			E09 271	
riigiiway Iraining and Education	5-0-1-0-0			508,221	

The notes to the Schedule of Expenditures of Federal Awards are an integral part of this schedule.

SCHEDULE OF EXPENDITURES OF FEDERAL AWARDS

For the Fiscal Year Ended June 30, 2018

By Federal Agency

Prepared by DOF					
Federal Program Title	CFDA Number	Pass-Through Organization	Grant or Other Identifying Number	Federal Expenditures	Passed through to Subrecipients
Electricity Delivery and Energy Reliability, Research, Development and	81.122			24,000	24,000
Analysis	04 426			40.505	
Long-Term Surveillance and Maintenance	81.136			40,505 3,960,480	1,173,969
Total for U.S. Department of Energy				3,960,480	1,173,909
U.S. Department of Education					
Special Education Cluster (IDEA) Special Education Grants to States	84.027			37,178,103	35,456,659
Special Education Preschool Grants	84.173			1,122,572	1,008,416
Total for Special Education Cluster (IDEA)				38,300,675	36,465,075
Student Financial Assistance Programs Cluster					
Federal Supplemental Educational Opportunity Grants	84.007			582,892	
Federal Work-Study Program	84.033 84.063			331,977	
Federal Pell Grant Program Federal Direct Student Loans	84.268			22,553,264 51,420,879	
Teacher Education Assistance for College and Higher Education Grants (TEACH Grants)	84.379			202,237	
Total for Student Financial Assistance Programs Cluster				75,091,249	
TRIO Cluster					
TRIO Student Support Services	84.042			490,860	
TRIO Upward Bound	84.047			311,077	10,000
Total for TRIO Cluster				801,937	10,000
Adult Education - Basic Grants to States	84.002			1,214,577	689,826
Title I Grants to Local Educational Agencies	84.010			43,615,240	42,700,720
Migrant Education State Grant Program	84.011			9,453,387	8,809,115
Title I State Agency Program for Neglected and Delinquent Children and Youth	84.013			374,436	372,944
Higher Education Institutional Aid	84.031			8,413,713	
Impact Aid Career and Technical Education — Basic Grants to States	84.041 84.048			39,810,181 4,377,143	3,291,552
Indian Education Grants to Local Educational Agencies	84.060			180,826	3,231,332
Rehabilitation Services Vocational Rehabilitation Grants to States	84.126			10,647,963	
Migrant Education Coordination Program	84.144			11,407	7,127
Rehabilitation Services Client Assistance Program	84.161			131,917	
Rehabilitation Services Independent Living Services for Older Individuals Who are Blind	84.177			223,102	218,900
Special Education-Grants for Infants and Families	84.181			2,266,819	1,691,146
Supported Employment Services for Individuals with the Most Significant Disabilities	84.187			104,433	
Education for Homeless Children and Youth	84.196			243,027	207,595
Twenty-First Century Community Learning Centers	84.287			5,910,804	5,752,639
Alaska Native Educational Programs	84.356	INUIT Circumpolar Conference	ICC-AK AMEND 2	13,675	
Alaska Native Educational Programs	84.356	Lower Kuskokwim School District	S356A150067	21,250	
Alaska Native Educational Programs	84.356			3,069,731	171,615
				3,104,656	171,615
Rural Education	84.358			80,632	58,569
English Language Acquisition State Grants	84.365	Kuspuk School District	Agreement DTD 1.18.18	30,899	
English Language Acquisition State Grants	84.365			1,420,853	1,093,479
				1,451,752	1,093,479
Mathematics and Science Partnerships	84.366			462,252	427,239

SCHEDULE OF EXPENDITURES OF FEDERAL AWARDS

For the Fiscal Year Ended June 30, 2018

By Federal Agency

Prepared by DOF

Federal Program Title	CFDA Number	Pass-Through Organization	Grant or Other Identifying Number	Federal Expenditures	Passed through to Subrecipients
Supporting Effective Instruction State Grants (formerly Improving Teacher Quality State Grants)	84.367	•		10,710,497	10,396,042
Grants for State Assessments and Related Activities	84.369			3,962,305	
School Improvement Grants	84.377			1,587,882	1,572,137
Strengthening Minority-Serving Institutions	84.382			266,556	74500.00500000
Education Innovation and Research (formerly Investing in Innovation (13) Fund)	84.411			253,077	180,002
Student Support and Academic Enrichment Program	84.424			907,072	863,480
Federal Family Education Loans (Lenders)	84.032L			70,486,651	
Indian Education — Special Programs for Indian Children	84.299A	Kodiak Island Borough School District	S299A160045	26,000	
2016-2017 SEED Invitational Leadership Institute Grant	84.U01	National Writing Project Corporation	12-AK07-SEED2016-ILI	8,405	
FY17 Summer Speech and Language Program	84.U02		ADN #0570083	2,240	
FY18 AK Title IV YMHFA Training	84.U03		ADN# 0580070	16,957	
FY 2018 Private Student Loans	84.U04		G00011522	79,794	
TPPSSEvaluation of the ESEA Title VII, Indian Education LEA Grants Program CAEPR portion	84.U05	SRI International	PO7963	20,280	
Total for U.S. Department of Education				334,599,844	114,979,202
National Archives and Records Administration					
National Historical Publications and Records Grants	89.003			12,575	
Total for National Archives and Records Administration				12,575	-
Denali Commission Research and Development Cluster					
Denali Commission Program	90.100			260,660	
Total for Research and Development Cluster				260,660	(+)
Denali Commission Program	90.100			2,819,741	1,191,167
Total for Denali Commission				3,080,401	1,191,167
Election Assistance Commission					
Help America Vote Act Requirements Payments	90.401			545,970	
Total for Election Assistance Commission				545,970	/#:
U.S. Department of Health and Human Services					
Aging Cluster Special Programs for the Aging, Title III, Part B, Grants for Supportive	93.044			1,840,327	1,545,896
Services and Senior Centers Special Programs for the Aging, Title III, Part C, Nutrition Services	93.045			3,076,383	2,685,321
Nutrition Services Incentive Program	93.053			568,281	
Total for Aging Cluster				5,484,991	4,231,217
		Control to the Technic Control	novemen.	925427928 \$700 h	
Child Care and Development Fund (CCDF) Cluster		Cook Inlet Tribal Council	90YE0195	23,741	
Child Care and Development Block Grant	93.575			and the second s	
	93.575 93.575			17,378,440	607,104
Child Care and Development Block Grant				17,378,440 17,402,181 1,249,704	607,104
Child Care and Development Block Grant Child Care and Development Block Grant	93.575			17,402,181	

SCHEDULE OF EXPENDITURES OF FEDERAL AWARDS

For the Fiscal Year Ended June 30, 2018

By Federal Agency					
Prepared by DOF					
Federal Program Title	CFDA Number	Pass-Through Organization	Grant or Other Identifying Number	Federal Expenditures	Passed through to Subrecipients
Tribal Self-Governance Program: IHS Compacts/Funding Agreements	93.210	AK Native Tribal Health Consortium	MOU 05/09/2006-W47034	282,533	
Tribal Self-Governance Program: IHS Compacts/Funding Agreements	93.210	AK Native Tribal Health Consortium	MOU 05/09/2006-W47039	323,355	
Tribal Self-Governance Program: IHS Compacts/Funding Agreements	93.210	AK Native Tribal Health Consortium	MOU 05/09/2006-W47040	1,499,173	
Tribal Self-Governance Program: IHS Compacts/Funding Agreements	93.210	AK Native Tribal Health Consortium	MOU 05/09/2006-W47041	10,393	
Tribal Self-Governance Program: IHS Compacts/Funding Agreements	93.210	AK Native Tribal Health Consortium	MOU 05/09/2006-W47042	67,458	
Tribal Self-Governance Program: IHS Compacts/Funding Agreements	93.210	AK Native Tribal Health Consortium	MOU 05/09/2006-W47043	4,579 7,647,419	
Facility Manager Condens	93.217				200 750
Family Planning Services	93.217			511,219	288,750
Traumatic Brain Injury State Demonstration Grant Program				234,125	170,106
State Capacity Building	93.240			278,941	74 400
State Rural Hospital Flexibility Program	93.241			801,069	74,488
Substance Abuse and Mental Health Services Projects of Regional and National Significance	93.243	Anchorage Community Mental Health Services	Contract DTD 2/15/17,11/6/17	28,214	
Substance Abuse and Mental Health Services Projects of Regional and National Significance	93.243	Veteran's Path	ALF DTD 4/5/18 \$30,000	13,454	
Substance Abuse and Mental Health Services Projects of Regional and National Significance	93.243			6,240,734	2,893,310
				6,282,402	2,893,310
Universal Newborn Hearing Screening	93.251			258,411	35,000
Immunization Cooperative Agreements (Admin Costs)	93.268			1,206,143	
Immunization Cooperative Agreements (Immunizations)	93.268			9,242,905	
Viral Hepatitis Prevention and Control	93.270			135,019	
Centers for Disease Control and Prevention Investigations and Technical Assistance	93.283			159,839	
Small Rural Hospital Improvement Grant Program	93.301			101,223	
PPHF 2018: Office of Smoking and Health-National State-Based Tobacco Control Programs-Financed in part by 2018 Prevention and Public Health funds (PPHF)	93.305			720,029	
Early Hearing Detection and Intervention Information System (EHDI-IS) Surveillance Program	93.314			189,796	
Epidemiology and Laboratory Capacity for Infectious Diseases (ELC)	93.323			1,504,848	
State Health Insurance Assistance Program	93.324			199,928	66,505
Behavioral Risk Factor Surveillance System	93.336			258,617	00,303
ACL Independent Living State Grants	93.369			264,884	264,884
1332 State Innovation Waivers	93.423			26,138,648	26,138,648
ACL Assistive Technology	93.464			442,253	437,200
Public Health Training Centers Program	93.516	University of Washington	UWSC8209	43,434	437,200
The Affordable Care Act: Building Epidemiology, Laboratory, and Health Information Systems Capacity in the Epidemiology and Laboratory Capacity for Infectious Disease (ELC) and Emerging Infections Program (EIP) Cooperative Agreement; PPHF	93.521			937,536	
PPHF Capacity Building Assistance to Strengthen Public Health Immunization Infrastructure and Performance financed in part by Prevention and Public Health Funds	93.539			680,458	
Promoting Safe and Stable Families	93.556			648,323	509,052
Child Support Enforcement	93.563			17,874,754	
Low-Income Home Energy Assistance	93.568			10,436,437	738,276
Community Services Block Grant	93.569			2,620,067	2,511,213
State Court Improvement Program	93.586			247,449	
Community-Based Child Abuse Prevention Grants	93.590			465,360	405,990
Grants to States for Access and Visitation Programs	93.597			104,657	
Chafee Education and Training Vouchers Program (ETV)	93.599			229,075	
Head Start	93.600			189,836	
Adoption and Legal Guardianship Incentive Payments	93.603			296,404	
Developmental Disabilities Basic Support and Advocacy Grants	93 630			677 746	

Developmental Disabilities Basic Support and Advocacy Grants

677,346

93.630

SCHEDULE OF EXPENDITURES OF FEDERAL AWARDS

For the Fiscal Year Ended June 30, 2018

By Federal Agency

Prepared by DOF

Federal Program Title	CFDA Number	Pass-Through Organization	Grant or Other Identifying Number	Federal Expenditures	Passed through to Subrecipients
Maternal and Child Health Services Block Grant to the States	93.994			669,970	21,000
FDA Food Inspections	93.U01		HHSF223201310149C	803,999	
Total for U.S. Department of Health and Human Services				1,797,865,393	50,178,305
Corporation for National and Community Service				727724	
State Commissions	94.003			178,352	5,182
AmeriCorps	94.006			762,744	687,741
Training and Technical Assistance	94.009			84,822	
Volunteers in Service to America	94.013			21,681	
Total for Corporation for National and Community Service				1,047,599	692,923
Social Security Administration Disability Insurance/SSI Cluster					
Social Security Disability Insurance	96.001			4,625,132	
Supplemental Security Income	96.006			887,261	
Total for Disability Insurance/SSI Cluster	30.000			5,512,393	- 22
Total for Disability Insurance/551 Cluster				3,312,393	
Social Security - Work Incentives Planning and Assistance Program	96.008			148,851	
Incentive Payment Agreement (IPMOU) between SSA and DOC	96.U01		IPMOU	52,000	
Total for Social Security Administration				5,713,244	(2)
U.S. Department of Homeland Security Research and Development Cluster Centers for Homeland Security	97.061			2,939,435	1,298,368
Total for Research and Development Cluster	37.001			2,939,435	1,298,368
Total for nescaret and percophicit daster				2,535,435	1,250,500
Boating Safety Financial Assistance	97.012			637,252	
Community Assistance Program State Support Services Element (CAP- SSSE)	97.023			124,047	12,340
Disaster Grants - Public Assistance (Presidentially Declared Disasters)	97.036			17,747,907	9,254,742
Hazard Mitigation Grant	97.039			360,893	257,407
National Dam Safety Program	97.041			43,643	
Emergency Management Performance Grants	97.042			3,217,563	882,982
State Fire Training Systems Grants	97.043			20,816	
Assistance to Firefighters Grant	97.044			9,546	
Cooperating Technical Partners	97.045			193,232	
Pre-Disaster Mitigation	97.047			1,539,259	
Homeland Security Grant Program	97.067			4,529,529	3,472,672
U.S. Coast Guard Oversight - Juneau/Kodiak	97.U01		HSCG8716PPXA7V5	70,236	
Misc. Homeland Security - M/V Selendang Oil Spill Response	97.U02		FPN105003	2,163	
Coast Guard	97.U03		HSCG89-16-9-0053	278,896	
Total for U.S. Department of Homeland Security				31,714,417	15,178,511
TOTAL EXPENDITURES OF FEDERAL AWARDS:	ľ			4,308,548,491	328,555,802
	. (.,,0,2-10,1324	,,



SCHEDULE OF EXPENDITURES OF FEDERAL AWARDS

For the Fiscal Year Ended June 30, 2018
By State Agency

	Federal	CFDA	Grant or Other		Federal	Provided to
Federal Program Title	Agency	Number	Identifying Number	Cluster	Expenditures	Subrecipients
Capacity Building Assistance to Strengthen Public	USDHHS	93.733			320,999	
Health Immunization Infrastructure and Performance – financed in part by the Prevention and Public Health Fund (PPHF)						
State Public Health Approaches for Ensuring Quitline Capacity Funded in part by Prevention and	USDHHS	93.735			49,841	
Public Health Funds (PPHF) State and Local Public Health Actions to Prevent Obesity, Diabetes, Heart Disease and Stroke	USDHHS	93.757			470,856	
(PPHF) Preventive Health and Health Services Block Grant	USDHHS	93.758			401,610	
funded solely with Prevention and Public Health Funds (PPHF)					5 (50 2)	
Children's Health Insurance Program	USDHHS	93.767			29,793,349	
Medicare Hospital Insurance	USDHHS	93.773			776,470	
State Survey and Certification of Health Care Providers and Suppliers (Title XVIII) Medicare	USDHHS	93.777		MC	538,975	
Medical Assistance Program	USDHHS	93.778		MC	1,499,094,791	
Opioid STR	USDHHS	93.788			1,313,823	674,261
Domestic Ebola Supplement to the Epidemiology and Laboratory Capacity for Infectious Diseases (ELC)	USDHHS	93.815			234,007	
Hospital Preparedness Program (HPP) and Ebola Preparedness and Response Activities	USDHHS	93.817			21,979	
Maternal, Infant and Early Childhood Home Visiting Grant Program	USDHHS	93.870		MIEC	304,349	
Assistance for Oral Disease Prevention and Control	USDHHS	93.875			197,301	
National Bioterrorism Hospital Preparedness Program	USDHHS	93.889			44,017	
Cancer Prevention and Control Programs for State, Territorial and Tribal Organizations	USDHHS	93.898			2,999,999	
Grants to States for Operation of Offices of Rural Health	USDHHS	93.913			206,032	
HIV Care Formula Grants	USDHHS	93.917			1,177,086	526,616
HIV Prevention Activities Health Department Based	USDHHS	93.940			854,208	247,103
Human Immunodeficiency Virus (HIV)/Acquired Immunodeficiency Virus Syndrome (AIDS) Surveillance	USDHHS	93.944			90,599	
Assistance Programs for Chronic Disease Prevention and Control	USDHHS	93.945			406,625	
Cooperative Agreements to Support State-Based Safe Motherhood and Infant Health Initiative Programs	USDHHS	93.946			183,757	
Block Grants for Community Mental Health Services	USDHHS	93.958			771,167	695,046
Block Grants for Prevention and Treatment of Substance Abuse	USDHHS	93.959			5,502,341	4,029,642
Sexually Transmitted Diseases (STD) Prevention and Control Grants	USDHHS	93.977			302,402	
Maternal and Child Health Services Block Grant to the States	USDHHS	93.994			669,970	21,000
Total for Department of Health and Social Servi	ces				1,944,302,175	26,159,663
Department of Labor and Workforce Developmen						
Labor Force Statistics	USDOL	17.002	LFSTAT		578,117	
Compensation and Working Conditions	USDOL	17.005	BLSOSH		60,388	

SCHEDULE OF EXPENDITURES OF FEDERAL AWARDS For the Fiscal Year Ended June 30, 2018 By State Agency

	Federal	CFDA	Grant or Other		Federal	Provided to
Federal Program Title	Agency	Number	Identifying Number	Cluster	Expenditures	Subrecipients
Employment Service/Wagner-Peyser Funded Activities	USDOL	17.207	DEI0ES	ESC	1,369,816	
Employment Service/Wagner-Peyser Funded Activities	USDOL	17.207	ONESTP	ESC	253,896	
Employment Service/Wagner-Peyser Funded Activities	USDOL	17.207	WAGPEY	ESC	6,371,411	
Unemployment Insurance	USDOL	17.225	EUC000		269	
Unemployment Insurance	USDOL	17.225	REEMPL		325,980	
Unemployment Insurance	USDOL	17.225	UI Trust Fund		129,386,572	
Unemployment Insurance	USDOL	17.225	UI0000, IPO 180000685		22,551,058	
Unemployment Insurance	USDOL	17.225	UISBRD		160,454	
Senior Community Service Employment Program	USDOL	17.235	SCSEP0		1,632,247	469,385
Trade Adjustment Assistance	USDOL	17.245	TAA000		39,335	
WIOA Adult Program	USDOL	17.258	WIOAAD	WIAC	2,530,407	
WIOA Youth Activities	USDOL	17.259	WIOAYO, IPO2 180000027, IPO2 180000037	WIAC	2,414,121	1,418,812
WIOA Pilots, Demonstrations, and Research Projects	USDOL	17.261	WIAPDR		279,869	
H-1B Job Training Grants	USDOL	17,268	WIAAME, IPO 180000975		610,532	237,423
Reentry Employment Opportunities	USDOL	17.270	REO000		278,896	
Work Opportunity Tax Credit Program (WOTC)	USDOL	17.271	WOTC00		34,232	
Temporary Labor Certification for Foreign Workers	USDOL	17.273	LABCER		103,288	
WIOA National Dislocated Worker Grants / WIA National Emergency Grants	USDOL	17.277	WIANEG, RS775509		1,104,329	325,863
WIOA Dislocated Worker Formula Grants	USDOL	17.278	WIOADW	WIAC	3,705,464	
WIOA Dislocated Worker National Reserve Technical Assistance and Training	USDOL	17.281	WIATAT		70,768	19,346
Apprenticeship USA Grants	USDOL	17.285	APPUSA		579,797	342,800
Occupational Safety and Health State Program	USDOL	17.503	23G001, IPO 180001056, IPO 180000512, IPO 180000458		1,446,351	
Consultation Agreements	USDOL	17.504	21D001		641,935	
Disabled Veterans' Outreach Program (DVOP)	USDOL	17.801	DVOP00 & LVER00	ESC	625,286	
Adult Education - Basic Grants to States	USDOE	84.002	ABE000, IPO2 180000030, PO3 180000337, PO3 180000336, PO3 180000459, PO3 180000460, PO3 180000458		1,040,206	689,826
Federal Pell Grant Program	USDOE	84.063	PELLGR	SFAC	366,779	
Rehabilitation Services Vocational Rehabilitation Grants to States	USDOE	84.126	BASSUP, IPO 180000974, IPO 180000514, IPO2 180000026, GAE 180005023		10,641,631	
Rehabilitation Services Independent Living Services for Older Individuals Who are Blind	USDOE	84.177	ILOBLN		223,102	218,900
Supported Employment Services for Individuals with the Most Significant Disabilities	USDOE	84.187	SUPEMP		104,433	
Federal Direct Student Loans	USDOE	84.268	DIRLON	SFAC	190,539	
Denali Commission Program	DC	90.100	DENALI		14,368	
ACL Assistive Technology	USDHHS	93.464	ASTECH		442,253	437,200
Social Security Disability Insurance	SSA	96.001	SSDINS	DISSIC	4,625,132	

SCHEDULE OF EXPENDITURES OF FEDERAL AWARDS

For the Fiscal Year Ended June 30, 2018
By State Agency

Federal Program Title	Federal	CFDA	Grant or Other	Cluster	Federal	Provided to
Supplemental Security Income	SSA SSA	Number 96,006	Identifying Number SSIREI	DISSIC	Expenditures 887,261	Subrecipients
Social Security - Work Incentives Planning and	SSA	96.008	TKT2WK	Diooio	54,037	
Assistance Program	00/1	00.000			01,001	
Total for Department of Labor and Workforce D	evelopment	l l			195,744,559	4,159,555
Department of Military and Veterans' Affairs						
Meteorologic and Hydrologic Modernization	USDOC	11,467	20NOAA		445,017	56,000
Development	00000	, ,, ,,,	201101.01		110,011	00,000
National Guard Military Operations and Maintenance	USDOD	12.401	SRM		13,669,314	
(O&M) Projects						
National Guard ChalleNGe Program	USDOD	12.404	50AMYA		4,819,091	
Interagency Hazardous Materials Public Sector	USDOT	20.703	20HMEP		157,012	
Training and Planning Grants	110014	04.005	CTDANC		405.000	400.070
Veterans Transportation Project	USDVA	64.035	6TRANS		185,830	160,972
Contract	USDVA DC	64.U01	V101 (223C) P-5801		110,302	
Denali Commission Program Disaster Grants - Public Assistance (Presidentially	USDHS	90,100 97,036	2DCCR2016 DRF - PA		218,794 17,137,271	9,254,742
Declared Disasters)	OGDITO	37.000	DIM - I A		17,137,271	3,234,142
Hazard Mitigation Grant	USDHS	97.039	DRF - HM		360,893	257,407
Emergency Management Performance Grants	USDHS	97.042	20EMPG		3,217,563	882,982
Cooperating Technical Partners	USDHS	97.045	20NCTP		13,496	
Pre-Disaster Mitigation	USDHS	97.047	200PDM		1,062,420	
Homeland Security Grant Program	USDHS	97.067	20SHSP		4,529,529	3,472,672
Coast Guard	USDHS	97.U03	HSCG89-16-9-0053		278,896	
Total for Department of Military and Veterans' A	ffairs				46,205,428	14,084,775
Department of Natural Resources						
Plant and Animal Disease, Pest Control, and Animal	USDA	10.025	16-8502-0606-CA		138,194	
Care	3337	10.020	70 0002 0000 071		100,104	
Inspection Grading and Standardization	USDA	10.162			1,070	
Market Protection and Promotion	USDA	10.163			133	
Specialty Crop Block Grant Program - Farm Bill	USDA	10.170			224,305	20,255
Organic Certification Cost Share Programs	USDA	10.171	15NOCCSAK0002		8,812	
Farm to School Grant Program	USDA	10.575	USDA-FNS-F2S-2017		42,243	5,055
Cooperative Forestry Assistance	USDA	10.664			2,750,056	366,489
Schools and Roads - Grants to States	USDA	10.665	12-DG-11100420-010	FSRC	16,217	
F	1100 4	10.070				
Forest Legacy Program	USDA	10,676			2,971	
Forest Health Protection	USDA	10.680 10.691			62,225	
Good Neighbor Authority Plant Materials for Conservation	USDA USDA	10.905			47,312	
Young Growth SE	USDA	10.903	15CS11100106809		71,785 1,448,343	
16 USFS Fire Suppression (AKDF070002)	USDA	10.U08	15-FI-11100100-016		175,000	
17 USFS Fire Suppression (AKDF070002)	USDA	10.U09	15-FI-11100100-016		14,484,576	
18 USFS Fire Suppression	USDA	10.U10	15-FI-11100100-016		88,996	
Hotshot Crew	USDA	10.U11	15-FI-11100100-016		103,939	
Pioneer Peak	USDA	10.U12	17-FI-11100100-005		25,272	
16 FIA Inventory	USDA	10.U13	2016JV11261919028		1,218,390	
Cultural and Paleontological Resources	USDOI	15.224			72,059	
Management	100000000	174/12/4-11/				
Fish, Wildlife and Plant Conservation Resource	USDOI	15.231			49,425	
Management Pagulation of Surface Coal Mining and Surface	Hebot	45.000			nne ve	
Regulation of Surface Coal Mining and Surface Effects of Underground Coal Mining	USDOI	15.250			283,440	
Abandoned Mine Land Reclamation (AMLR)	USDOI	15.252			E 227 700	
Federal Oil and Gas Royalty Management State and		15.427			5,337,762 102,461	
Tribal Coordination	30001	10,721			102,401	
Fish and Wildlife Management Assistance	USDOI	15.608			14,996	
en rezerte en en eller i la transferen i sen eller i transferen i della					1000M1800080	



Time & Attendance Report ALASKA DEPARTMENT OF Labor & Workforce Development (07) June 30, 2018 Pay Period Ending: Document ID: Home Department: 07 Alt. Workweek: No Employee Name: Certified By: Home Unit: ZA68 Overtime Eligible: Yes Employee ID: Bargaining Unit: GG Date: Status: Full Time (FR) Partial Week hrs FWD: Reg Pay (100) Leave Taken (165/172) Holiday (105) Sat Sun Mon Tue Wed Thu Sat Sun Mon Tue Wed Thu Fri HOURS 06/19 06/20 06/21 06/22 06/23 06/24 06/25 06/27 06/28 06/29 06/30 6/16 06/17 06/18 06/26 WORKED Standard Start / Stop Times Start Stop Start Stop Start Step Total LDP Fri Wed Thu Sat Sat Sun Mon Tue Wed Thu Fri Sat Sun Mon Tue Override / TOTAL Event 06/28 06/29 6/16 06/17 06/18 06/19 06/20 06/21 06/22 06/23 06/24 06/25 06/26 06/27 06/30 Ref# HOURS Code LDP Code Description 32:00 2:00 7:30 7:30 18R9B 7:30 7:30 100 18 Student/Grad 18 WDQI IMP/TST 18WDQ 100 26:00 1:30 5:00 7:30 4:30 7:30 18R5E 100 18 ODB Admin 2:30 6:30 4:00 18R1A 100 18 Pub Office LDF 18R1A Pub Office represents indirect charges 100 105 REG HOLIDAY 3:00 7:30 10:30 LV PER 165 165SK LV PER SICK 949 FURLOUGH 75:00 7:30 7:30 7:30 7:30 7:30 7:30 7:30 7:30 7:30 7:30 TOTAL 959 COMP TIME

Note: 944 FLEX TIME will get entered to a LEAV document based on the Flex tracking Sheets submitted to DOP Payroll. It does not get entered on a Timesheet (TIMEI / TADI) in IRIS HRM.

we centry that the time and hours of work recorded a			
Employee Signature:		Date: _	Comments:
Supervisor Signature:	_	Date:	
	20 32220 2 2 2 2	razary nay no dalora sa maneraryo yearn n	

Final determination of pay type and rate of compensation will be made by the Department of Administration

Revision Date 11/1/2016



ALASKA DEPARTMENT OF
LABOR AND WORKFORCE DEVELOPMENT

FY2020 ICRP

APPENDIX C FY2018 AND FY2020 LEASES



ALASKA DEPARTMENT OF LABOR AND WORKFORCE DEVELOPMENT FY2020 INDIRECT COST RATE PROPOSAL

STATE PAID LEASES FOR INDIRECT SERVICES ACTUAL DEPARTMENT EXPENDITURES FOR THE FISCAL YEAR ENDED JUNE 30, 2018

DESCRIPTION	STATE TOTAL COSTS	СН	AID BY ARGING MPONENT	ОТН	AID WITH IER STATE FUNDS	DIRECT COSTS	IN	PT-WIDE DIRECT COSTS
Anchorage Leased Space								
Commissioner's Office	\$ 28,742	\$	-	\$	28,742	\$ 12,747	\$	15,995
Management Services	113,847		33,148		80,699			80,699
Total Juneau Space	 142,589		33,148		109,441	12,747		96,694
Juneau Leased Space								
Commissioner's Office	111,823		-		111,823	49,592		62,231
Management Services	311,736		90,767		220,969			220,969
Total Juneau Space	423,559		90,767		332,792	49,592		283,200
Total Costs	\$ 566,148	\$	123,915	\$	442,233	\$ 62,338	\$	379,895

ALASKA DEPARTMENT OF LABOR AND WORKFORCE DEVELOPMENT FY2020 INDIRECT COST RATE PROPOSAL

STATE PAID LEASES FOR INDIRECT SERVICES BUDGETED DEPARTMENT EXPENDITURES FOR THE FISCAL YEAR ENDING JUNE 30, 2020

DESCRIPTION	DOA TOTAL COSTS	PAID BY CHARGING COMPONENT	ОТН	AID WITH HER STATE FUNDS	_	DIRECT COSTS	IN	PT-WIDE IDIRECT COSTS
Anchorage Leased Space								
Commissioner's Office	\$ 30,088		\$	30,088		12,537	\$	17,551
Management Services	118,722			118,722				118,722
Total Juneau Space	 148,810		_	148,810		12,537		136,273
Juneau Leased Space								
Commissioner's Office	60,107			60,107		25,045		35,062
Management Services	201,776			201,776				201,776
Total Juneau Space	261,883	-	_	261,883		25,045		236,838
Total Costs	\$ 410,693	\$ -	\$	410,693	\$	37,581	\$	373,112

ALASKA DEPARTMENT OF
LABOR AND WORKFORCE DEVELOPMENT

FY2020 ICRP

APPENDIX D FY2018 LEGISLATIVE AUDIT



MEMORANDUM

State of Alaska

Division of Legislative Audit
Phone: (907) 465-3830; Fax: (907) 465-2347

To: Rachel Paguio, Accountant V

Division of Administrative Services

Department of Labor and Workforce

Development

Date: September 11, 2018

Telephone: 465-3830

-

From: Kris Curtis Legislative Auditor

Subject: Memorandum Billing for

FY 18 Single Audit

Services

The purpose of this memorandum is to provide each agency a breakdown of the costs of Single Audit services provided by the Division of Legislative Audit to that department. This breakdown will allow each agency to maximize federal or other funding participation for these costs. Audit costs are not included in the statewide cost allocation plan; therefore, it is up to each agency to direct bill these costs to their programs or elect to incorporate them into the department's indirect cost plan. No additional payments to the Division of Legislative Audit are required.

Department of Labor and Workforce Development Single Audit costs are as follows:

Audit Project	Previously Billed	Informational Billing (Memo)	Total Audit Costs FY 18		
Statewide Single Audit - FY 17	\$ 25,302.00	\$ 113,148.00	\$ 138,450.00		
Statewide Single Audit - FY 18	6,382.00	26,914.00	33,296.00		
Total Audit Costs	\$ 31,684.00	\$ 140,062.00	\$ 171,746.00		

Title 2 CFR 200.425 states that a reasonably proportionate share of the costs of audits required by, and performed in accordance with, the Single Audit Act Amendments of 1996 (31 U.S.C. 7501-7507) are allowable.

The amounts identified as memo billings are audit costs that the departments may seek additional reimbursement as discussed above. These additional FY 18 audit costs must be treated in the same manner as the previously billed audit costs to ensure consistent treatment.

A direct billing approach will require additional information to ensure a proper allocation of costs to all programs that benefit from these services.

Please contact Mark Lundahl (mark.lundahl@akleg.gov or 465-3830) for the additional information.





FY2020 ICRP

APPENDIX E
FY2018 ADMINISTRATIVE SYSTEMS (IRIS/AKPAY/ALDER) **UNBILLED**





Department of Administration

DIVISION OF FINANCE Director's Office

P.O. Box 110204 333 Willoughby Avenue, 10th Floor Juneau, Alaska 99801 Main: 907.465.2240

> Direct: 907.465.XXXX Fax: 907.465.2169 www.doa.alaska.gov/dof

Memorandum

To:

Administrative Services Directors

From:

Kelly O'Sullivan

Chief Accountant and Finance Officer

Date:

October 8th, 2018

Subject:

Fiscal Year 2018 Memo Billing for Statewide Administrative Systems

This memo informs you of the amount of IRIS FIN/PROC (financial and procurement), IRIS HRM (payroll), ALDER (data warehouse), and Division of Finance (DOF) Payroll Services chargeback not billed, but allowable and allocable to your department under the fiscal year 2018 Statewide Cost Allocation Plan (SWCAP). This memo billing methodology has been approved by our federal cost negotiators at the U.S. Department of Health and Human Services. You do not have to pay this unbilled amount.

The amount is being provided to you in "memo billing" form for your department to maximize federal or other funding participation in these allowable costs. Depending on your departmental cost allocation plan, these memo billing expenditures may be used as either direct or indirect costs. The memo billing methodology in Section II of the fiscal year 2018 SWCAP for these costs was transaction line count for IRIS FIN/PROC, position counts for IRIS HRM and DOF Payroll Services, and active users for ALDER.

For federal or other funding participation, these memo billing expenditures are essentially the same as the IRIS, ALDER, and DOF Payroll Services chargeback you actually paid. They are allowable costs that can be allocated across your funding sources. They may be billed, or used as match, or used to replace expenditures that are disallowed by the federal government as a result of the audit process. One caveat of the OMB Uniform Guidance is that like costs receive like treatment, so the memo billing expenditures must be charged in the same method as the IRIS FIN/PROC, IRIS HRM, ALDER, and DOF Payroll Services chargeback you paid for fiscal year 2018.

The following table shows the amount of IRIS FIN/PROC, IRIS HRM, ALDER, and DOF Payroll Services chargeback allocable, previously billed, and the memo billing amount for each agency in fiscal year 2018. This is the fifth year that amortization of ALDER development costs is included in the SWCAP and will continue through fiscal year 2021. This is the first year that DOF Payroll Services has been included.

If you have questions about this information, please contact me.

Memo Billing for FY 2018 - IRIS FIN/ PROC

Dept	Pept IRIS Tra		Tota	Total Allocable		Previously Billed for FY18			no Billing
01 -	Office of the Governor	51,236	\$	10,514	\$	9,565		\$	949
02 -	Administration	983,120	\$	201,739	\$	196,161		\$	5,578
03 -	Law	111,753	\$	22,932	\$	32,559		\$	(9,627)
04 -	Revenue	573,390	\$	117,661	\$	127,378		\$	(9,717)
05 -	Education & Early Development	329,896	\$	67,695	\$	88,532		\$	(20,837)
06 -	Health & Social Services	2,842,277	\$	583,246	\$	497,487		\$	85,759
07 -	Labor & Workforce Development	417,137	\$	85,598	\$	86,573		\$	(975)
08 -	Commerce & Econ Development	318,073	\$	65,270	\$	48,438		\$	16,832
09 -	Military & Veterans Affairs	405,605	\$	83,231	\$	66,573		\$	16,658
10 -	Natural Resources	628,565	\$	128,983	\$	100,660		\$	28,323
11 -	Fish and Game	945,745	\$	194,070	\$	162,398		\$	31,672
12 -	Public Safety	266,727	\$	54,733	\$	58,907		\$	(4,174)
18 -	Environmental Conservation	594,539	\$	122,001	\$	116,676		\$	5,325
20 -	Corrections	346,101	\$	71,021	\$	67,565		\$	3,456
25 -	Transportation & Public Facilities	5,241,479	\$	1,075,574	\$	1,054,754		\$	20,820
31/33 -	Legislature	116,304	\$	23,866	\$	27,604		\$	(3,738)
41 -	Alaska Court System	319,088	\$	62,869	\$	52,864		\$	10,005
	Totals	14,491,035	\$	2,971,003	\$	2,794,694	\$	170	5,309

Memo Billing for FY 2018 - IRIS HRM

Dept IRIS HRM P		Position Count	Tota	l Allocable	eviously illed for FY18	M	emo Billing
01 -	Office of the Governor	153	\$	2,957	\$ 1,863	\$	1,094
02 -	Administration	1,182	\$	22,843	\$ 12,787	\$	10,056
03 -	Law	503	\$	9,721	\$ 6,381	\$	3,340
04 -	Revenue	513	\$	9,914	\$ 6,276	\$	3,638
05 -	Education & Early Development	298	\$	5,759	\$ 3,878	\$	1,881
06 -	Health & Social Services	3,541	\$	68,435	\$ 42,142	\$	26,293
07	Labor & Workforce Development	775	\$	14,978	\$ 9,351	\$	5,627
08 -	Commerce & Econ Development	517	\$	9,992	\$ 6,265	\$	3,727
09 -	Military & Veterans Affairs	272	\$	5,257	\$ 3,202	\$	2,055
10 -	Natural Resources	907	\$	17,529	\$ 11,819	\$	5,710
11 -	Fish and Game	1,501	\$	29,009	\$ 18,736	9	10,273
12 -	Public Safety	842	\$	16,273	\$ 9,805	\$	6,468
18 -	Environmental Conservation	489	\$	9,451	\$ 5,974	\$	3,477
20 -	Corrections	1,899	\$	36,701	\$ 22,171	9	14,530
25 -	Transportation & Public Facilities	3,433	\$	66,348	\$ 43,027	9	23,321
31/33 -	Legislature	543	\$	10,494	\$ 6,358	\$	4,136
41 -	Alaska Court System	781	\$	15,094	\$ 9,618	\$	5,476
	Totals	18,149	\$	350,755	\$ 219,653	\$	131,102

Memo Billing for FY 2018 - ALDER

Dept	ALDER	ALDER User Count Total Alloca		l Allocable	eviously illed for FY18]	Mem	o Billing
01 -	Office of the Governor	13	\$	8,616	\$ 5,301		\$	3,315
02 -	Administration	180	\$	119,296	\$ 106,009		\$	13,287
03 -	Law	13	\$	8,616	\$ 4,893		\$	3,723
04 -	Revenue	41	\$	27,173	\$ 18,348		\$	8,825
05 -	Education & Early Development	42	\$	27,836	\$ 15,494		\$	12,342
06 -	Health & Social Services	147	\$	97,425	\$ 68,499		\$	28,926
07 -	Labor & Workforce Development	41	\$	27,173	\$ 17,533		\$	9,640
08 -	Commerce & Econ Development	32	\$	21,208	\$ 15,086		\$	6,122
09 -	Military & Veterans Affairs	36	\$	23,859	\$ 10,601		\$	13,258
10 -	Natural Resources	96	\$	63,625	\$ 41,589		\$	22,036
11 -	Fish and Game	100	\$	66,276	\$ 41,997		\$	24,279
12 -	Public Safety	53	\$	35,126	\$ 24,464		\$	10,662
18 -	Environmental Conservation	49	\$	32,475	\$ 19,163		\$	13,312
20 -	Corrections	39	\$	25,848	\$ 13,047		\$	12,801
25 -	Transportation & Public Facilities	320	\$	212,082	\$ 117,835		\$	94,247
31/33 -	Legislature	44		29,161	\$ 15,902		\$	13,259
41 -	Alaska Court System	14		9,279	\$ 5,301		\$	3,978
	Totals	1,260	\$	835,074	\$ 541,062	\$	294	,012

Memo Billing for FY 2018 - DOF Payroll Services

Dept # Dept. Po		Position Count	Tota	l Allocable	Bille	iously ed for Y18	Me	mo Billing
01 -	Office of the Governor	153	\$	7,997	\$	-	\$	7,997
02 -	Administration	1182	\$	61,782	\$	2	\$	61,782
03 -	Law	503	\$	26,292	\$	п	\$	26,292
04 -	Revenue	513	\$.	26,815	\$	*	\$	26,815
05 -	Education & Early Development	298	\$	15,577	\$		\$	15,577
06 -	Health & Social Services	3541	\$	185,089	\$	*	\$	185,089
07 -	Labor & Workforce Development	775	\$	40,510	\$	을	\$	40,510
08 -	Commerce & Econ Development	517	\$	27,024	\$	*	\$	27,024
09 -	Military & Veterans Affairs	272	\$	14,218	\$		\$	14,218
10 -	Natural Resources	907	\$	47,409	\$	=	\$	47,409
11 -	Fish and Game	1501	\$	78,458	\$		\$	78,458
12 -	Public Safety	842	\$	44,012	\$	=	\$	44,012
18 -	Environmental Conservation	489	\$	25,560	\$	-	\$	25,560
20 -	Corrections	1899	\$	99,261	\$		\$	99,261
25 -	Transportation & Public Facilities	3433	\$	179,444	\$	*	\$	179,444
31/33 -	Legislature	543	\$	28,383	\$	3	\$	28,383
41 -	Alaska Court System	781	\$	40,823	\$	8	\$	40,823
	Totals	18,149	\$	948,654	\$	=	\$ 94	18,654

Total Memo Billing for FY 2018 IRIS FIN/PROC, IRIS HRM, ALDER, & DOF Payroll Services

Dept	Agency	Tota	al Allocable	reviously ed for FY18	Memo Billing		
01 -	Office of the Governor	\$	30,084	\$ 16,729	\$	13,355	
02 -	Administration	\$	405,660	\$ 314,957	\$	90,703	
03 -	Law	\$	67,561	\$ 43,833	\$	23,728	
04 -	Revenue	\$	181,563	\$ 152,002	\$	29,561	
05 -	Education & Early Development	\$	116,867	\$ 107,904	\$	8,963	
06 -	Health & Social Services	\$	934,195	\$ 608,128	\$	326,067	
07 -	Labor & Workforce Development	\$	168,259	\$ 113,457	\$	54,802	
08 -	Commerce & Econ Development	\$	123,494	\$ 69,789	\$	53,705	
09 -	Military & Veterans Affairs	\$	126,565	\$ 80,376	\$	46,189	
10 -	Natural Resources	\$	257,546	\$ 154,068	\$	103,478	
11 -	Fish and Game	\$	367,813	\$ 223,131	\$	144,682	
12 -	Public Safety	\$	150,144	\$ 93,176	\$	56,968	
18 -	Environmental Conservation	\$	189,487	\$ 141,813	\$	47,674	
20 -	Corrections	\$	232,831	\$ 102,783	\$	130,048	
25 -	Transportation & Public Facilities	\$	1,533,448	\$ 1,215,616	\$	317,832	
31/33 -	Legislature	\$	91,904	\$ 49,864	\$	42,040	
Wi	Alaska Court System	\$	128,065	\$ 67,783	\$	60,282	
	Totals	\$	5,105,486	\$ 3,555,409	\$:	1,550,077	



FY2020 ICRP

APPENDIX F

FY2017 STATEWIDE COST ALLOCATION PLAN AGREEMENT



STATE OF ALASKA

A Cost Allocation Plan for the State of Alaska FY 2017 Statewide Cost Plan Fiscal Year Ended June 30, 2017



Prepared by the DEPARTMENT OF ADMINISTRATION DIVISION OF FINANCE



THE STATE OF ALASKA

FY 2017 STATE-WIDE COST ALLOCATION PLAN

Based on Actual Expenditures For The Fiscal Year Ended June 30, 2015

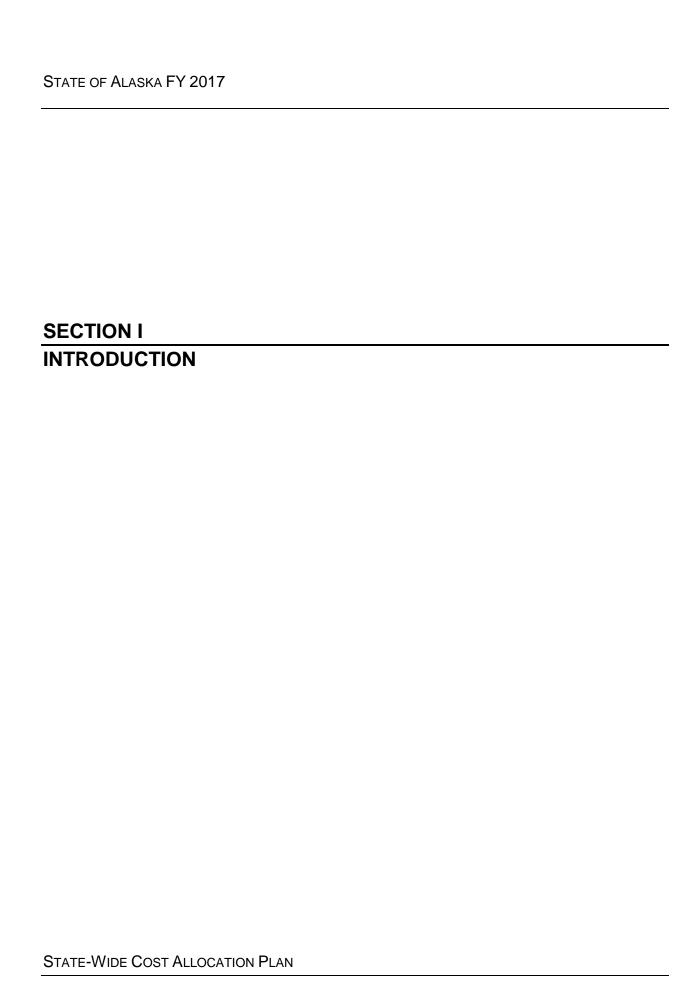
Revised December 6, 2016

TABLE OF CONTENTS

Section

- I. Introduction
- II. Certification by an Agency Official
- **III.** Organization Chart
- **IV.** Cost Allocation Agreement
- V. FY 2017 Fixed Costs

The enclosed report is a Summary of the Statewide Cost Allocation Plan for the Fiscal Year 2017. Detailed Plans are on file in the Division of Finance and the Alaska State Library.



INTRODUCTION

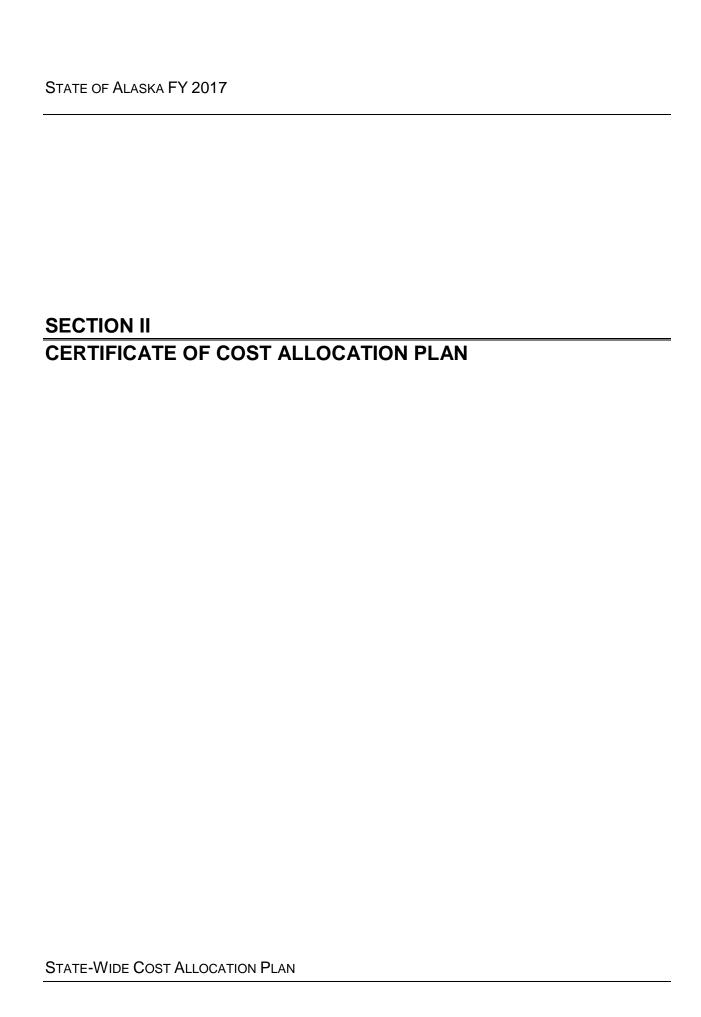
The State-wide Cost Allocation Plan (SWCAP) for indirect services provided by central services agencies of the State of Alaska for fiscal year 2017 is based on actual data incurred during the fiscal year ended June 30, 2015 (FY 2015). The Plan was prepared by MAXIMUS, Inc. at the request of the Department of Administration, State of Alaska.

The U.S. Office of Management and Budget issued OMB Circular A-87 (2 CFR Part 225), which defines allowable expenditures for Federal grants. The Circular establishes procedures for recovering both direct and indirect costs of programs. The Circular requires that a state wishing to claim indirect costs as charges against Federal grants, prepare an annual SWCAP and submit the Plan for approval to a designated Federal department for review and approval.

This SWCAP, based on actual data incurred during the fiscal year ended June 30, 2015, should be fixed and used on all indirect cost proposals for Federal programs during the State's fiscal year ending June 30, 2017 (FY 2017).

The SWCAP is formatted as follows:

Certificate of Cost Allocation Plan - a certification by an authorized official that the SWCAP has been prepared in accordance with applicable policies and procedures of OMB Circular A-87 (2 CFR Part 225).
Organization Chart - a current State of Alaska organization chart.
Cost Allocation Agreement – agreement signed by federal cognizant agency (DHHS) and the State of Alaska.
FY 2017 Fixed Costs - schedule which summarizes fixed costs for each State agency.





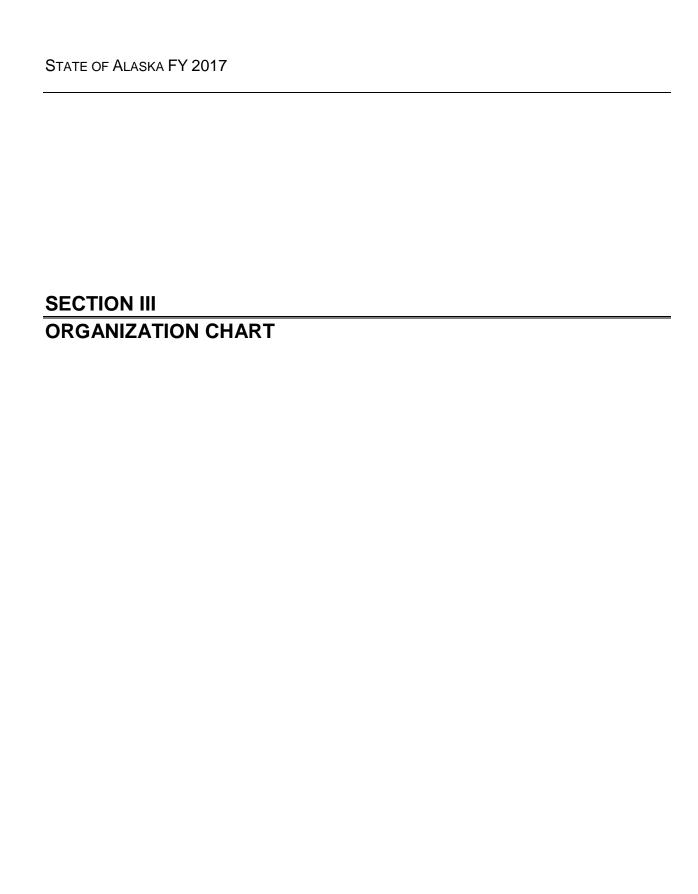
STATE OF ALASKA STATEWIDE COST ALLOCATION PLAN CERTIFICATE OF COST ALLOCATION PLAN

This is to certify that I have reviewed the cost allocation plan submitted herewith and to the best of my knowledge and belief:

- (1) All costs included in the FY 2017 Statewide Cost Allocation Plan to establish cost allocations or billings for the fiscal year beginning July 1, 2016 and ending June 30, 2017 are allowable in accordance with the requirements of OMB 2 CFR Part 200, "Uniform Administrative Requirements, Cost Principles, and Audit Requirements for Federal Awards," and the Federal award(s) to which they apply. Unallowable costs have been adjusted for in allocating costs as indicated in the cost allocation plan.
- (2) All costs included in this proposal are properly allocable to Federal awards on the basis of a beneficial or causal relationship between the expenses incurred and the awards to which they are allocated in accordance with applicable requirements. Further, the same costs that have been treated as indirect costs have not been claimed as direct costs. Similar types of costs have been accounted for consistently.

I declare that the foregoing is true and correct.

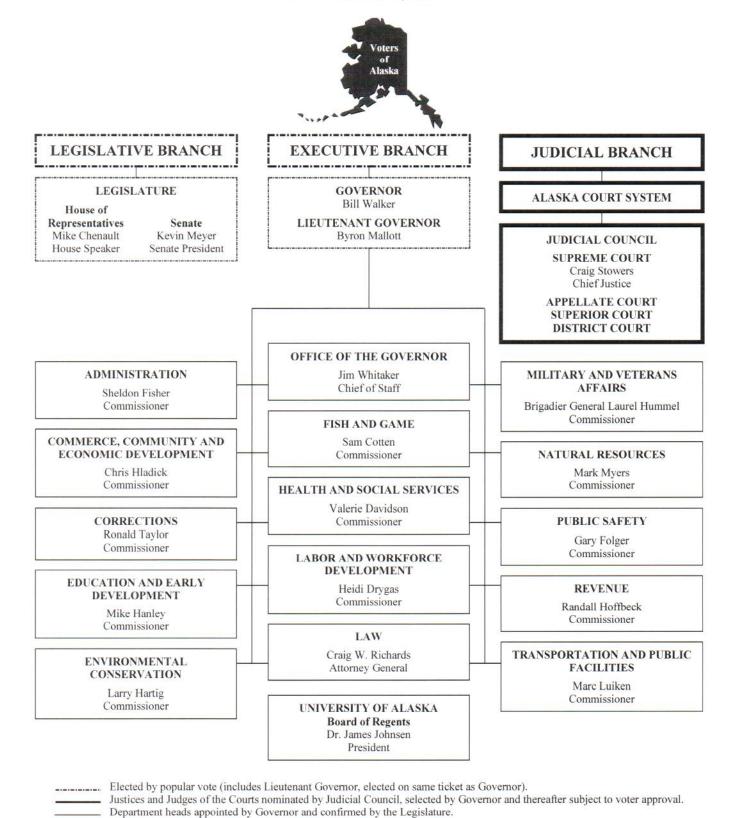
Governmental Unit:	State of Alaska
Signature:	2609
Name of Official:	Scot A. Arehart
Title:	Director, Division of Finance
Date of Execution:	3/31/16



STATE-WIDE COST ALLOCATION PLAN

STATE OF ALASKA ORGANIZATION CHART

As of June 30, 2015



xvi

FUNCTIONS OF STATE DEPARTMENTS

OFFICE OF THE GOVERNOR

The Governor is the Chief Executive of the State. The Office of the Governor has the overall responsibility for coordinating the activities of state agencies to ensure that all programs are consistent with the Governor's policy and objectives.

ADMINISTRATION

The Department of Administration centralizes services to provide more efficient, cost-effective support to state agencies and Alaskans. Services to state agencies include: Labor Relations and Personnel, Finance (payroll, accounting, and disbursements), General Services (purchasing, surplus property, mail, managing public buildings, and leases), Risk Management, Enterprise Technology Services (telecommunications and computer services), and Retirement and Benefits (public employers, public employees, and retirees).

The department also provides services to the public through the: Division of Motor Vehicles, Division of Retirement and Benefits, Office of Public Advocacy, Public Defender Agency, Alaska Public Offices Commission, Alaska Oil and Gas Conservation Commission, Alaska Public Broadcasting Commission, Office of Administrative Hearings, and Violent Crimes Compensation Board.

COMMERCE, COMMUNITY, AND ECONOMIC DEVELOPMENT

The Department of Commerce, Community, and Economic Development promotes economic development, strengthens communities, and provides consumer protections. To accomplish these, the department implements programs for sustainable business growth and reduced energy costs, regulates and enforces to provide a stable business climate, and provides technical and financial assistance and volunteerism outreach opportunities for communities.

The department consists of core agencies including: Division of Banking and Securities: Division of Corporations, Business, and Professional Licensing; Division of Community and Regional Affairs; Division of Insurance; and the Division of Economic Development. Various corporate agencies are also part of the department, including: Alaska Industrial Development and Export Authority, Alaska Energy Authority, Alaska Railroad Corporation, Alaska Gasline Development Corporation, Alaska Seafood Marketing Institute, Regulatory Commission of Alaska, Alcoholic Beverage Control Board, and the Serve Alaska Commission.

CORRECTIONS

The Department of Corrections is responsible for public safety through the incarceration and supervision of offenders. The department operates 12 correctional facilities and jails that provide secure confinement and appropriate rehabilitation programs for felons and misdemeanants; community residential centers; supervision and case management of probationers and parolees in the community; and oversight of 15 small community jails. Also included in the department is the Alaska Board of Parole, a quasi-judicial board that makes all parole related decisions.

EDUCATION AND EARLY DEVELOPMENT

The Department of Education and Early Development is responsible for Alaska's system of public education. The State Board of Education and Early Development is the executive board of the department. The board develops educational policy, promulgates regulations governing education, appoints the commissioner of Education and Early Development with the Governor's approval, and is the channel of communication between state government and the public for educational matters. Education policies are determined by the board and administered by the commissioner through department divisions. Programs administered include: public school funding, teacher certification, and student assess-The department also operates Mt. Edgecumbe High School, the state's secondary boarding school program. The department administers the state libraries, archives, museum services, and provides grants to the arts community. Other state entities associated with the department for administrative purposes are the Alaska Commission on Postsecondary Education and the Alaska Student Loan Corporation.

ENVIRONMENTAL CONSERVATION

The Department of Environmental Conservation is the state's regulatory agency responsible for protection of the environment and protection of citizens from unsafe sanitary practices.

To accomplish these results, the department develops and enforces standards for protection of the environment and the abatement of pollution to air, land, and water; and controls sanitary practices related to food, drinking water, and solid waste. Services to communities include financial and technical assistance for upgrading water, sewage, and solid waste; assistance meeting health-based standards for air quality; and positioning oil spill response equipment for preparedness and cleanup of oil and hazardous substance releases.

Through partnerships with Alaska citizens, businesses, and communities, the department works to safely manage and reduce pollution and hazards to the environment and human health.

FISH AND GAME

The Department of Fish and Game's mission is to protect, maintain, and improve the fish, game, and aquatic plant resources of the state, and manage their use and development in the best interest of the economy and well-being of the people of the state, consistent with the sustained yield principle in the Alaska Constitution. The commissioner and the department conduct management and research functions necessary to support this mission.

The Boards of Fisheries and Game are responsible for adopting regulations to conserve and develop the state's fish and wildlife resources. The Commercial Fisheries Entry Commission is a quasi-judicial agency that promotes resource conservation and sustained yield management by regulating entry into Alaska's commercial fisheries. The department also includes the Exxon Valdez Oil Spill Trustee Council, which oversees restoration of the injured ecosystem through the use of the \$900 million civil settlement.

HEALTH AND SOCIAL SERVICES

The Department of Health and Social Services' mission is to promote and protect the health and well-being of Alaskans. The department and its eight divisions focus on three priority areas: health and wellness across the lifespan; health care access, delivery, and value; and safe and responsible individuals, families, and communities. Within these three priority areas, the department's seven core services are to: protect and promote the health of Alaskans; provide quality of life in a safe living environment for Alaskans; manage health care coverage for Alaskans; need; facilitate access to affordable health care for Alaskans; strengthen Alaska families; protect vulnerable Alaskans; and promote personal responsibility and accountable decisions by Alaskans. Each of its eight divisions shares a department-wide service philosophy of delivering the right care to the right person at the right time for the right price.

The department's primary functions include: administering Medicaid services for low-income and disabled Alaskans through the Division of Health Care Services; operation of the Alaska Veterans and Pioneers Homes; support services for seniors, providing support to disabled Alaskans and vulnerable adults through the Division of Senior and Disabilities Services; providing child protection and family preservation programs through the Office of Children's Services; operating youth detention facilities, including helping offenders transition back into their communities, through the Division of Juvenile Justice; and offering basic financial assistance, with an emphasis on self-sufficiency, to Alaskans in need through the Division of Public Assistance.

The department is committed to prevention of illness, health promotion and protection, and emergency preparedness through the Division of Public Health, and the Division of Behavioral Health oversees community-based mental health and substance abuse services across the continuum of care (prevention, early intervention, treatment, and recovery programs), including operation of the Alaska Psychiatric Institute.

LABOR AND WORKFORCE <u>DEVELOPMENT</u>

The Department of Labor and Workforce Development is responsible for advancing opportunities for employment and ensuring that employers provide safe and legal working conditions. The department offers employment services, unemployment insurance, adult basic education, job training, workers' compensation adjudication and rehabilitation services, the Fishermen's and Second Injury Funds, and vocational rehabilitation for people with disabilities. In addition, the department enforces laws and regulations assuring occupational safety and health, performs mechanical inspections, and administers state wage and hour laws; serves as the labor relations agency for public employment in the state; and collects, analyzes, and releases labor market and population statistics. Also included in the department are the Alaska Workforce Investment Board, the Workers' Compensation Appeals Commission, and the Alaska Vocational Technical Center.

LAW

The Department of Law is responsible for ensuring safe communities in part through the prosecution and conviction of criminal offenders. The department files both misdemeanor and felony charges; serves as legal advisor to grand juries; and represents the state in all phases of criminal trial and appellate proceedings. It provides legal assistance to state and local law enforcement, the

Department of Corrections, and the Division of Juvenile Justice. It also works in partnership with executive, legislative, and judicial agencies by providing legal advice and representing the state in all actions in which it is a party. Such actions include protecting Alaska's children and youth by handling child abuse, neglect, and delinquency cases expeditiously; resolving questions of state versus federal control of natural resources; ensuring that the state receives its correct share of oil and gas taxes and royalties; collecting money owed to the state by businesses and individuals for child support, fines, and other unpaid obligations; and defending the state against claims for personal injury and other damages.

MILITARY AND VETERANS AFFAIRS

The mission of the Department of Military and Veterans' Affairs is to provide forces to accomplish military missions in the state and around the world; provide homeland security and defense; emergency response; veterans' services; and youth military-style training and education. The commissioner serves as the Adjutant General of the State of Alaska and has command over the approximately 4,000 Army and Air guardsmen of the Alaska National Guard, as well as overseeing these entities which serve the mission of the department as follows:

Alaska Air Guard - recruit, train, equip, and maintain America's finest airmen to support State of Alaska emergency operations and daily homeland security and defense missions, provide rescue forces on continual alert, protect life and property for the citizens of Alaska, and support worldwide contingency operations.

Alaska Army Guard - organize, staff, equip, and train quality units to conduct tactical and stability support operations for State of Alaska emergency missions and U.S. Army requirements.

Facilities Maintenance/Management – provide, maintain, and operate safe, secure, high quality facilities, training areas, and ranges for the Alaska Army National Guard on a cost effective basis which meet or exceed unit mission requirements, environmental compliance standards, and energy efficiencies.

Alaska State Defense Force – volunteer organization whose primary role is to augment and support the Alaska National Guard. Alaska Naval Militia – maintain relationship with the United States Navy Reserve to secure Naval Militia response capability in Alaska

Homeland Security and Emergency Management - protect lives and property from terrorism and all other hazards and provide rapid recovery from all disaster events.

Alaska Military Youth Academy - help reclaim the lives of at-risk youth and produce program graduates with the values, skills, education, and self-discipline to succeed as adults.

Veterans' Services - develop and sustain a comprehensive statewide veterans' advocacy program and administer state veterans' programs.

Alaska Aerospace Corporation - promote aerospace related economic growth and development and strengthen Alaska's technological infrastructure.

NATURAL RESOURCES

The Department of Natural Resources manages the majority of state-owned land, water, and natural resources, except fish and game. These resources include approximately 100 million acres of uplands; 60 million acres of tidelands, shore lands, and submerged lands; and 40,000 miles of coastline. Strategic missions include: responsibly develop Alaska's resources by making them available for maximum use and benefit consistent with the public interest; foster responsible commercial development and use of

state land and natural resources consistent with the public interest, for long-term wealth and employment; mitigate threats to the public from natural hazards by providing comprehensive fire protection services on state, private, and municipal lands, and through identifying significant geological hazards; provide access to state lands for public and private use, settlement, and recreation; ensure sufficient data acquisition and assessment of land and resources to foster responsible resource development; and promote and encourage an agriculture industry within the state.

The department serves the state from offices located in 30 Alaskan communities, and encompasses the divisions of Agriculture; Forestry; Geological and Geophysical Surveys; Mining, Land, and Water; Oil & Gas; Parks and Outdoor Recreation; and Support Services; as well as the North Slope Gas Commercialization Office; the Office of Project Management and Permitting; the Mental Health Trust Land Office; the State Pipeline Coordinator's Office; the Citizens Advisory Commission on Federal Areas; the Natural Resources Conservation and Development Board; and the Seismic Hazards Safety Commission.

The department is responsible for managing the resources and revenues associated with the two largest oil and gas fields in North America and over 5 million acres of oil and gas leases; a park system that contains one-third of the nation's state park lands; 40% of the nation's fresh water; fire suppression management for over 134 million acres; forest resource management in three state forests totaling over 2 million acres; mineral management involving over 34,000 mining claims and leases encompassing approximately 3 million acres; agricultural programs that promote, assist, provide technical assistance and lending services to over 700 farms; a comprehensive archive of indigenous plant materials; and a geologic sample archive representing more than 13 million feet of oil and gas exploration and production drilling, and 260,000 feet of mineral exploration core drilling throughout the state.

PUBLIC SAFETY

The Department of Public Safety is responsible for the enforcement of state laws including criminal and fish and wildlife protection laws, fire and life safety, search and rescue, and highway safety laws; maintaining Alaska's central repository of criminal history record information and automated fingerprint identification system; providing forensic crime laboratory services to law enforcement statewide; certifying police proficiency; providing basic police academy and specialized training to municipal and state law enforcement agencies; certifying fire service personnel; oversight of the Village Public Safety Officer program; and assisting victims of domestic violence and sexual assault.

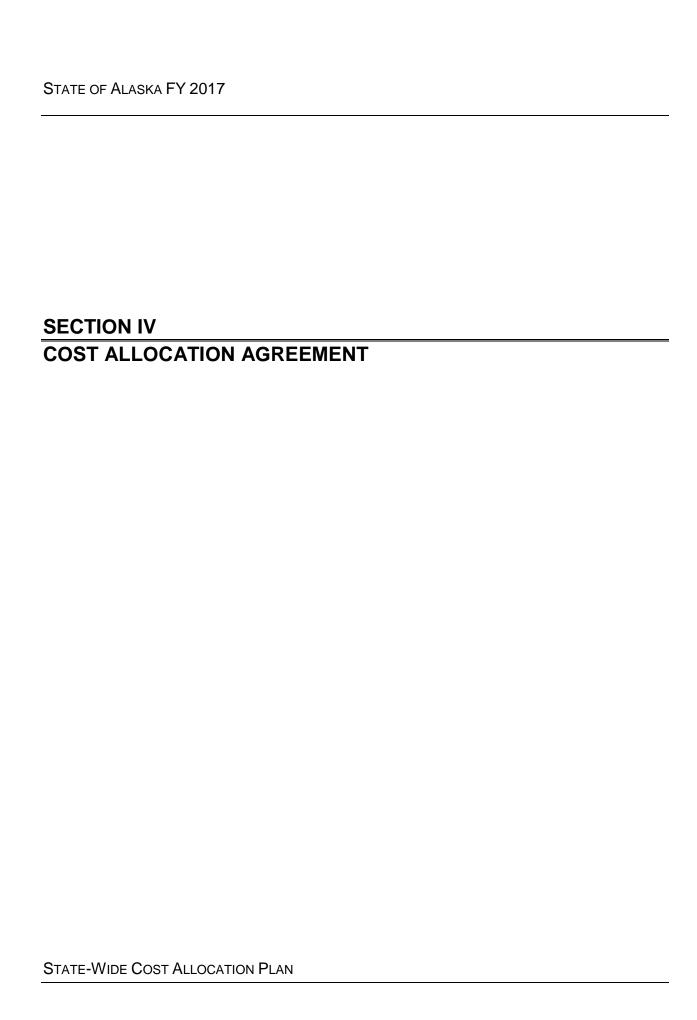
REVENUE

The Department of Revenue administers and enforces tax and charitable gaming laws; collects, invests, and manages state funds and public employee pension trust funds; administers the Permanent Fund Dividend, Shared Taxes and Child Support Services programs; administers licensing programs mandated by statute; issues state general obligation, revenue and lease debt, and authorizes certain agency debt. Other state entities associated with the department for administrative purposes are: Alaska Permanent Fund Corporation, Alaska Housing Finance Corporation, Alaska Housing Capital Corporation, Alaska Municipal Bond Bank Authority, Alaska Mental Health Trust Authority, Alaska Retirement

Management Board, Northern Tobacco Securitization Corporation, and the State Bond Committee.

TRANSPORTATION AND PUBLIC FACILITIES

The Department of Transportation and Public Facilities is responsible for the planning, research, design, construction, maintenance, operation, and protection of all state transportation systems and many public facilities. This includes 249 state-owned airports and seaplane bases, 5,619 miles of state roads, 720 buildings ranging from maintenance shops to state office complexes, and 25 harbor facilities. In addition, the department owns and operates the Alaska Marine Highway System, serving 35 Alaskan communities, Bellingham, WA, and Prince Rupert, BC with a fleet of 11 ships. The department also owns and operates the State Equipment Fleet, which provides full maintenance support and replacement activities of approximately 8,000 light- and heavy-duty vehicles and attachments for state departments, agencies, and offices



Program Support Center Financial Management Portfolio Cost Allocation Services

90 7th Street, Suite 4-600 San Francisco, CA 94103-6705 PHONE: (415) 437-7820 FAX: (415) 437-7823

EMAIL: CAS-SF@psc.hhs.gov

February 27, 2018

Kelly O'Sullivan, Chief Accountant and Finance Officer Office of Governor 333 Willoughby Ave., 10th Floor State Office Building P.O. Box 110204 Juneau, Alaska 99811-0204

Dear Ms. O'Sullivan:

The negotiation agreement approving the central services cost allocation plan for the fiscal year ending 06/30/17 is enclosed. This agreement reflects an understanding reached between your organization and a member of my staff concerning the central service costs that may be included as indirect costs in your departments and agencies that have Federal grants and/or contracts.

Please have the agreement signed by an authorized representative of your organization and return within ten business days of receipt. The signed agreement can be sent to me by email or fax, while retaining the copy for your files. Only when the signed agreement is returned, will we then reproduce and distribute the agreement to the appropriate awarding organizations of the Federal Government for their use.

Our review included the University of Alaska (UA) share of the interest costs incurred by the State to service the Higher Education Facility General Obligation Bonds. Based on the review, it was determined the UA share of the interest costs was \$7,057,134 for the fiscal year ending June 30, 2015. However, during a prior year proposal review, the UA representatives informed us that an adjustment is made to the approved interest amount in order to identify the actual interest cost for a given fiscal year. Since UA includes the interest cost in the facilities and administrative rate proposal, we recommend the Office of Naval Research (cognizant Federal agency) review the adjustment for allowablility.

A cost allocation plan proposal together with supporting information are required to substantiate your claim for central service costs under grants and contracts awarded by the Federal government. Thus, your next proposal based on actual costs for the fiscal year ending 06/30/16, is due in our office by 03/31/18. Please submit your next proposal electronically via email to CAS-SF@psc.hhs.gov.

Sincerely,

Arif Karim, Director Cost Allocation Services

Enclosure

PLEASE SIGN AND RETURN THE NEGOTIATION AGREEMENT BY EMAIL

COST ALLOCATION AGREEMENT STATE AND LOCAL GOVERNMENTS

State of Alaska P.O. Box 11024 Juneau, AK 99811 DATE: February 27, 2018 FILING REF.: The preceding agreement was dated: 12/11/15 G16357

10. Office of Administrative Hearings

13. ALDER Data Warehouse14. ADA Coordination

11. Division of Retirement and Benefits

12. Group Health and Life Benefits Fund

SECTION I: ALLOCATED COSTS

The central service costs listed in Exhibit A, attached, are approved on a fixed basis and may be included as part of the costs of the State/local departments and agencies indicated during your fiscal year ended June 30, 2017 for further allocation to Federal grants, contracts and other agreements performed at those departments and agencies.

SECTION II: BILLED COSTS

In addition to Section I, which provides for services furnished but not billed, the services listed below are furnished and billed to State/local departments and agencies.

A. Dept. of Administration

- 1. Leasing Services Center
- 2. Public Building Fund
- 3. Risk Management
- 4. Information Services
- 5. Central Mail Services
- 6. DOA Finance Payroll
- 7. Integrated Resource Information System (effective 7/1/15)
- 8. E-Travel
- 9. Division of Personnel
- B. Dept. of Education Archives and Record Management Services
- C. Dept. of Law Legal Services
- D. Dept. of Labor and Workforce Development
- 1. Unemployment Compensation Trust Fund
- E. Dept. of Revenue Treasury Division
- F. Dept. of Transportation and Public Facilities
- 1. Building Maintenance Operations
- 2. Highway Equipment Working Capital Fund
- G. Alaska State Legislature Legislative Audit Division

STATE/LOCALITY: State of Alaska


AGREEMENT DATE: February 27, 2018

SECTION III: CONDITIONS

The amounts approved in Section I and the billings for the services listed in Section II are subject to the following conditions:

- A. <u>LIMITATIONS</u>: (1) Charges resulting from this Agreement are subject to any statutory or administrative limitations and apply to a given grant, contract or other agreement only to the extent that funds are available. (2) Such charges represent costs incurred by the State/locality which are legal obligations of the State/locality and are allowable under Title 2 of the Code of Federal Regulations, Part 200 (2 CFR 200). (3) The same costs that are treated as indirect costs are not claimed as direct costs. (4) Similar types of costs are accorded consistent accounting treatment. (5) The information provided by the State/locality which was used to establish this Agreement is not later found to be materially incomplete or inaccurate.
- B. ACCOUNTING CHANGES: This Agreement is based on the accounting system purported by the State/locality to be in effect during the Agreement period. Changes to the method of accounting for costs which affect the amount of reimbursement resulting from use of this Agreement require prior approval of the authorized representative of the Cognizant Agency. Such changes include, but are not limited to, changes in the charging of a particular type of cost from allocated cost to a billed cost. Failure to obtain approval may result in cost disallowances.
- C. FIXED AMOUNTS: If fixed amounts are approved in Section I of this Agreement, they are based on an estimate of the costs for the period covered by the Agreement. When the actual costs for this period are determined, adjustments will be made to the amounts of a future year to compensate for the difference between the costs used to establish the fixed amounts and actual costs.
- D. <u>BILLED COSTS</u>: Charges for the services listed in Section II will be billed in accordance with rates established by the State/locality. These rates will be based on the estimated costs of providing the services. Adjustments for variances between billed costs and the actual allowable costs of providing the services, as defined by 2 CFR 200, will be made in accordance with procedures agreed to between the State/locality and the Cognizant Agency.
- E. <u>USE BY OTHER FEDERAL AGENCIES</u>: This Agreement was executed in accordance with the authority in 2 CFR 200, and should be applied to grants, contracts and other agreements covered by that Circular, subject to any limitations in Paragraph A above. The State/locality may provide copies of the Agreement to other Federal Agencies to give them early notification of the Agreement.

BY THE STATE/LOCALITY BY THE COGNIZANT AGENCY ON BEHALF OF THE FEDERAL GOVERNMENT STATE OF ALASKA DEPARTMENT OF HEALTH AND HUMAN SERVICES (STATE/LOCALIDY) (SIGNATURE) (SIGNATURE) Arif Karim (NAME) Chief Accountant and Financial Officer Director, Cost Allocation Services (TITLE) February 27, 2018 HHS Representative Cora D. Coleman (415) 437-7820 Telephone



ALASKA STATEWIDE COST ALLOCATION PLAN SUMMARY OF FIXED COSTS FOR FISCAL YEAR 2017

Grantee Departments	DOA-Labor Relations	DOA-Finance	DOA-Finance (cr)	DOA-Payroll D	OA-Payroll (cr)	DOA- Accounting	DOA-Credit Card Rebate	DOA-Purchasing	DOA-Purchasing (cr)	DOA-Property Mgmt	Mgmt and Budget	DOE-State Library	DOT-Central Facilities	DOT-Central Facilities (cr)	DOT-Northern Facilities
Governor (1)	\$8,210	\$2,720	\$	(\$4,992)	(\$13,095)	\$23,914	(\$13,329)	\$26,468	(\$25,844)	(\$11,178)	\$60,086	\$89	s	S	(\$44,990)
DOA-Commissioner	424	90		(113)	(437)	697	(533)	507	(464)	(3,305)	517	470			, , ,
DOA-Admin Services	631	226		(1,117)	(1,089)	1,504	(1,153)	919	(1,163)	364	880	1,044			
DOA-Personnel	9,283	2,002		(2,726)	(9,638)	15,335	(11,776)	11,160	(10,284)	27	11,305	8,164			
DOA-Central Mail	495	106		(133)	(507)	811	(623)	589	(542)	173	599	564			
DOA-Leasing	775	166		(212)	(800)	1,276	(979)	928	(851)	231	944	878			
DOA-Telecommunication	3,811	816		(1,041)	(3,921)	6,258	(4,805)	4,573	(4,184)		4,638	4,007	103,126	(83,151)	
DOA-Computer Svcs	4,713	1,026		(1,479)	(4,936)	7,830	(6,014)	5,683	(5,267)	933	5,754	4,955	,	(/	
DOA-Risk Mgmt	353	76		(101)	(363)	578	(446)	422	(387)	(44)	431	373			
DOA-Pub Office Comm	935	200		(255)	(963)	1,536	(1,179)	1,120	(1,027)	58	1,136	1,031			
DOA-Retirement	8,196	1,740		(2,102)	(8,368)	24,060	(10,281)	12,240	(10,217)	4,245	9,953	8,878			
DOA-Admin Hearings	973	226		(453)	(1,089)	1,691	(1,299)	1,201	(1,163)	1/4	1,209	1,270			
DOA-Public Defender	12,444	2,676		(3,543)	(12,868)	20,504	(15,744)	14,942	(13,732)	1,304	15,142	13,551			
DOA-Public Advocacy	9,186	1,904		(1,905)	(9,165)	14,780	(11,352)	10,908	(9,780)	1,736	11,105	9,691			
DOA-Oil.Gas Cons	2,446	486		(296)	(2,340)	3,829	(2,943)	2,870	(2,499)	303	2,933	2,540			
DOA-Motor Vehicle	10,668	2,286		(2,968)	(10,998)	17,541	(13,471)	12,800	(11,737)	4,270	12,976	11,507			(2,099)
DOA-PBF	2,115	434		(383)	(2,088)	3,379	(2,594)	2,503	(2,227)	738	2,552	2,301			(2,099)
DOA-Info Tech Support	652	140		(180)	(670)	1,073	(823)	783	(717)	730	796	678			
DOA-Violent Crime	210	46		(58)	(218)	348	(267)	255	(232)		254				
DOA-Federal Surplus				()	(-10)	3 10	(207)	233	(232)	155	234	219			
DOA-E-Travel	56	26,790		(206)	(145)	182	(141)	97	(155)	123					
DOA-ALDER		31,076	(193,653)		(145)	102	(141)	91	(155)		94	87			
DOA-TAS-ASSET		(9,426)	(175,055)												
DOA-IRIS		1,396,819													
Law (3)	40,577	8,438		(12,638)	(40,599)	72,512	(16.409)	20.760	(25.054)	10.104					
Revenue (4)	40,617	8,174		(11,287)	(39,331)	179,772	(16,408)	39,760	(35,954)	10,136	78,145	18,887			(39,366)
Education (5)	14,472	4,810		(7,705)	(23,149)	38,932	(20,480)	28,756	(26,778)	6,004	162,644	26,627			
Health (DHSS) (6)	251,793	54,564		(68,920)		,	(28,565)	42,131	(38,981)	(96)	62,396	355,626			
Labor (7)	50,639	11,682			(262,478)	451,227	(172,426)	212,421	(207,986)	44,353	22,944	131,321	(96,414)		(46,020)
Commerce (8)	36,717	7,526		(39,013)	(56,200)	89,541	(36,938)	44,823	(45,393)	16,412	97,446	30,057	(23,647)		15,240
Military (9)	20,026	4,254		(12,066)	(36,213)	66,069	(52,849)	43,374	(38,263)	13,333	60,339	23,822			7,561
Natural Resources (10)	60,124			(9,743)	(20,470)	33,502	(12,676)	38,366	(38,214)	11,044	117,242	6,146			
Fish & Game (11)	77,043	15,772		(22,916)	(75,874)	126,877	(84,671)	99,352	(99,605)	32,042	252,664	122,851	32,437	(27,991)	927
Public Safety (12)		19,550		(25,154)	(94,065)	155,140	(136,064)	195,647	(193,419)	107,611	228,071	103,887	(26,918)	(37,543)	(61,994)
	64,665	13,666		(15,882)	(65,746)	102,339	(115,141)	112,061	(118,777)	73,587	70,664	12,581	224,359	(284,417)	25,131
HECWF (16)								41,736	(37,925)						
Environmental (18)	39,821	8,062		(16,387)	(38,787)	58,810	(17,622)	25,389	(32,040)	18,998	208,010	3,362			(20,740)
Corrections (20)	145,916	28,952		(1,152)	(139,292)	222,143	(87,635)	87,477	(84,518)	48,023	94,423	9,964			(16,872)
DOT Central Facilities	4,406	446		4,282	(2,140)	6,946	(3,120)	3,680	(1,840)	1,532	4,300	1,194	(4,606)		
DOT North Facilities	7,642	770		7,418	(3,709)	12,044	(5,410)	6,386	(3,194)	3,782	7,454	2,060			(7,491)
DOT SC Facilities	466	48		454	(228)	736	(332)	392	(196)		454	132			
Transportation (25)	229,598	51,316		(78,205)	(246,891)	456,765	(181,912)	256,405	(236,455)	111,090	289,384	20,176	(24,338)		(33,051)
Ombudsman (30)								340	(170)						
Legislature (31)		7,574		(11,345)	(36,444)	59,146	(19,039)	29,504	(26,052)	6,888	(52,173)	51,822	(61,850)		(34,629)
Leg Audit (33)		580		(430)	(2,792)	4,435	(2,492)	1,975	(1,630)	751	401		, , ,		. ,,
Court System (41)		12,404		(16,540)	(59,685)	98,990	(15,717)	32,295	(32,363)		(5,032)	21,114	854,339	(676,477)	55,694
Univ of Alaska (45)						13			. ,		124,186			(,/)	,,
Other	7						(2,066)	78	(107)		6,485	3,027	8,553	(6,618)	32,801
SUMMARY TOTAL	\$1,161,098	\$1,721,213	(\$193,653	(\$361,492)	(\$1,327,791)	\$2,383,065	(\$1,111,315)	\$1,453,316	(\$1,402,332)	\$505,500	\$1,973,751	\$1,016,953	\$985,041	(\$1,116,197)	(\$169,898)

Grantee Departments	DOT-Northern Facilities (cr)	DOT-Southeast Facilities	DOT-Southeast Facilities (cr)	TOTAL FIXED
Governor (1)	(\$487)	\$	\$	\$7,572
DOA-Commissioner				(2,147)
DOA-Admin Services				1,046
DOA-Personnel				22,852
DOA-Central Mail				1,532
DOA-Leasing				2,356
DOA-Telecommunication				30,127
DOA-Computer Svcs				13,198
DOA-Risk Mgmt				892
DOA-Pub Office Comm				2,592
DOA-Retirement				38,344
DOA-Admin Hearings				2,566
DOA-Public Defender				34,676
DOA-Public Advocacy				27,108
DOA-Oil Gas Cons				7,329
DOA-Motor Vehicle	(10,149)			20,626
DOA-PBF				6,730
DOA-Info Tech Support				1,732
DOA-Violent Crime				557
DOA-Federal Surplus				155
DOA-E-Travel				26,659
DOA-ALDER				(162,577)
DOA-TAS-ASSET				(9,426)
DOA-IRIS				1,396,819
Law (3)	(426)	11,457	(11,150)	123,371
Revenue (4)				354,718
Education (5)				419,871
Health (DHSS) (6)	(45,611)	(35,359)	(6,530)	226,879
Labor (7)	(25,948)	23,184	(12,064)	139,409
Commerce (8)	(17,405)			101,945
Military (9)				149,477
Natural Resources (10)	(3,765)	7,725	(8,346)	427,603
Fish & Game (11)	(39,858)	(340,029)	(19,415)	(87,510)
Public Safety (12)	(66,264)	5,342	(5,771)	32,397
HECWF (16)				3,811
Environmental (18)	(3,031)	(12,348)	1	221,497
Corrections (20)	(182)	22,228	(19,628)	309,847
DOT Central Facilities				15,080
DOT North Facilities				27,752
DOT SC Facilities		(135))	1,791
Transportation (25)	(337)	(1,725)	(2,497)	609,323
Ombudsman (30)				170
Legislature (31)	(304)			(86,902)
Leg Audit (33)				798
Court System (41)	(147,429)	367,221	(293,168)	195,646
Univ of Alaska (45)				124,199
Other	(30,535)			11,618
SUMMARY TOTAL	(\$391,731)	\$47,561	(\$378,569)	\$4,794,520

ALASKA STATEWIDE COST ALLOCATION PLAN SUMMARY OF FIXED COSTS FOR FISCAL YEAR 2017

EXHIBIT A 2 OF 2

APPENDIX G

FY2018 TAX COLLECTION ACTIVITY



STATE UNEMPLOYMENT INSURANCE AGENCY TAX COLLECTION ACTIVITY DESCRIPTION OF UNIT OPERATION

The Unemployment Insurance Tax Unit is responsible for the collection of taxes from Alaska employers for Unemployment Insurance (UI) Tax and two state programs: the State Employment and Training Program (STEP) and the Alaska Technical and Vocational Education Program (TVEP). The Tax Unit incurs costs directly related to UI and costs that benefit both UI and state programs. Costs directly related to UI are recorded directly into a cost center established for UI on the state accounting system (IRIS). Costs benefiting both UI and state programs are allocated or split between UI and state programs on the ratio established by U.S. Department of Labor, currently 81% to UI and 19% to state programs.

Collection activities and processes of the Tax Unit were reviewed by the U.S. Department of Labor, Division of Cost Determination, soon after STEP began. After the review, a shared cost agreement was reached between the state and federal partners that the state portion of shared costs would be 19%. This agreement has been in place since 1994. On January 25, 2002, the Alaska Department of Labor and Workforce Development requested that the agreement to split common tax collection costs 81% UI and 19% state be reconfirmed. The U.S. Department of Labor, Employment and Training Administration, confirmed that the agreement is still valid and in effect.

The total Tax Unit cost benefitting both UI and state programs for FY2018 was \$3,733,262. Of that amount, \$3,023,942 or 81% was paid with UI Administrative funds, \$354,660 or 9.5% was paid with STEP funds and \$354,660 or 9.5% was paid with TVEP funds.

This is to certify that we collect other taxes that were used to fund non-UI programs. As a result of the execution of our approved shared tax cost agreement, \$709,320 was paid from non-federal sources for fiscal year ending June 30, 2018.

Governmental Unit: State of Alaska, Department of Labor and Workforce Development
Signature: Wilken Grobest
Name of Official: William Endicott
Title: Acting Director, Division of Administrative Services
Date of Execution: $4/29/20$





FY2020 ICRP

APPENDIX H

FY2018 UNEMPLOYMENT INSURANCE PENALTIES AND INTEREST ACTIVITY



STATE UNEMPLOYMENT INSURANCE AGENCY PENALTIES AND INTEREST ACTIVITY DESCRIPTION OF UNIT OPERATION

The Unemployment Insurance Benefit Payment Control Unit (BPC) is responsible for auditing Unemployment Insurance (UI) claims, detecting fraud, declaring benefit overpayments, collecting overpayments and assessing penalties on fraudulent UI claims. The State of Alaska assesses administrative penalties, but not interest, when benefit overpayments from fraud occurs (AS 23.20.390).

In order to isolate the costs of assessing and collecting penalties, the department first had to identify the costs associated with fraud. The department looked at the last two state fiscal years of cases (FY2017 and FY2018). The total cases for FY2017 and FY2018 was 16,433 with 2,237 (13.61%) attributable to fraud cases.

To isolate further the costs of assessing and collecting penalties, the department analyzed the way investigators manage their cases to determine the methodology used in allocating these costs. Penalties are assessed when specific data elements are entered in the Benefit Audit, Reporting and Tracking System (BARTS). The process of penalty assessment and generating collection letters is automated with the interface between the BARTS and UI database. A daily batch run identifies and calculates the penalties for each individual claim and rolls the data in the UI database. Investigators use 31 screens when they manage fraud cases and 6 of those screens (19.35%) have data elements that must be entered in order for penalties to be assessed.

The total cost incurred by the Benefit Payment Control (BPC) Unit in FY2018 was \$2,116,683 with \$288,141 attributable to fraud. Out of the \$288,141 attributable to fraud, 19.35% or \$55,769 were the costs associated with penalties.

In accordance with state and federal law, 30% of the fraud penalties collected are deposited into the UI Trust Fund and the remaining 70% collected are transferred to the state general fund. Therefore, from \$55,769 costs associated with penalties in FY2018, \$39,038 or 70% was attributable to the state general fund.

STATE UNEMPLOYMENT INSURANCE AGENCY PENALTIES AND INTEREST ALLOCATION BASED ON PRIOR YEAR EXPENDITURES

DESCRIPTIONS				
UI Overpayment Cases	FRAUD	N	ION-FRAUD	TOTAL
FY2017 Cases	1,226		7,616	8,842
FY2018 Cases	1,011		6,580	7,591
Total UI Overpayment Cases	2,237		14,196	16,433
2 Year Average Percentages	 13.61%		86.39%	100.009
Benefit Payment Control Expenditures				
FY2018 Expenditures	\$ 288,141	\$	1,828,542	\$ 2,116,683
BARTS Screens				
Screens used to manage cases	6		25	31
Percentage	19.35%		80.65%	100.009
Total Costs associated with assessing penalties	\$ 55,769	\$	1,474,631	\$ 1,530,400
Breakdown of costs for assessing penalties	STATE		UCF	TOTAL
Penalties Collected				
FY2018 Penalty Revenue Collected	\$ 1,214,585.40	\$	520,536.60	\$1,735,122.00
Statutorily Percentages on Penalties Collected	70.00%		30.00%	100.009
Penalty Costs Attributable to Non-UCF	\$ 39,038			

This is to certify that I have reviewed the penalties and interest activities submitted herewith and to the best of my knowledge and belief:

- 1. All costs of the penalties and interest collected were used only for the benefit of the Unemployment Insurance program.
- 2. As a result of the execution of the cost allocation plan for fiscal year ending June 30, 2018, \$39,038 was contributed to the UI appropriation from non-federal sources in the form of UI lease costs paid for with state general funds.

I declare that the foregoing is true and correct.

Governmental Unit: State of Alaska, Department of Labor and Workforce Development
Signature:
Name of Official: William Endicott
Title: Acting Director, Division of Administrative Services
Date of Execution: $4/29/20$





FY2020 ICRP

APPENDIX I INCOME ELIGIBILITY VERIFICATION SYSTEM



INCOME ELIGIBILITY VERIFICATION SYSTEM

As the State Unemployment Insurance (UI) Agency for the State of Alaska, the Alaska Department of Labor and Workforce Development operates the State's Income Eligibility Verification System (IEVS). The department's UI program operates the system in accordance with applicable sections of the Social Security Act (SSA). UI operates the system and allows authorized agencies access to wage and unemployment compensation data maintained on the system. UI is also authorized to acquire and maintain any information from state agencies identified in Section 1113 of the SSA.

- ☐ The following agencies are utilizing Alaska's Income and Eligibility Verification System pursuant to Sec. 1137 (42.U.S.C. 1320b-7):
 - Alaska Department of Health and Social Services (DHSS) Electronic data access is provided "online" to DHSS. Benefiting DHSS administered programs include the Alaska Temporary Assistance Program, Medicaid, Adult Public Assistance, Chronic and Acute Medical Assistance, General Relief Assistance, Supplemental Nutrition Assistance Program (a.k.a. Food Stamp Program), and Energy Assistance Program.
 - Alaska Department of Revenue (DOR) Electronic data access is provided "online" to DOR. The Child Support Enforcement Division of DOR utilizes the system.
 - Central Council of Tlingit and Haida Indian Tribes of Alaska (CCTHITA) Electronic data access is provided via the provision of data sets automatically extracted and available to CCTHITA through connections with the Alaska Department of Administration's mainframe. CCTHITA administers Temporary Assistance to Needy Families (TANF) programs in southeast Alaska native communities in cooperation with U.S. Department of Health and Human Services (U.S. DHHS).
 - Association of Village Council Presidents (AVCP) Electronic data access is provided via the provision of data sets automatically extracted and available to AVCP through connections with the Alaska Department of Administration's mainframe. AVCP administers TANF programs in Bethel region native communities in cooperation with U.S. DHHS.
 - Other State Agencies Any other state agencies authorized in SSA to receive data maintained on IEVS.
 - Social Security Administration (SSA) Electronic data access is provided "online" to a limited number of SSA employees located within Alaska's borders.
- ☐ Copies of written agreements with requesting departments and agencies utilizing the system are available upon request.

The department does not recover any costs from requesting agencies for costs associated with the data acquisition, data entry, or maintenance and operation of IEVS. IEVS is maintained on the Department of Administration's (DOA) mainframe computer system. Data processing costs associated with online access and mainframe acquisition of data sets is billed directly to agencies by DOA.
The department has virtually eliminated costs for provision of IEVS data to authorized agencies by allowing agencies either online access through DOA or by the provision of data sets available on the DOA mainframe computer system. Agencies with online access are linked to IEVS through authorized workstations. Agencies without online access may acquire data through connection with DOA's mainframe. A mainframe computer program automatically extracts data records from the department's database and places data sets in an accessible file automatically and on a scheduled routine. In this manner, agencies utilizing IEVS recover the data and incur all costs associated with acquisition of the data from IEVS.
The only agency that the department has a separate agreement with for tape matching services is the Alaska Department of Revenue (DOR), Tax Division. States are required to share wage and unemployment compensation records with the U.S. Internal Revenue Service (IRS) for the purposes of the Federal Unemployment Tax Act. An agreement is not required. IRS issues a summons for records.
The department's agreement with DOR is to supply wage data for the purpose of verifying the Alaska payroll reported on the apportionment schedule of the Alaska Corporation Net Income Tax Returns required by Alaska Statute 43.20. Data sharing is authorized by AS 23.20.110(a).
As previously stated, the department has recovered no funds from other agencies related to IEVS.



FY2020 ICRP

APPENDIX J
TREND ANALYSIS, FY2019 AND FY2020



DEPARTMENT-WIDE

FISCAL YEARS 2019 and 2020

	Р	ROJECTED	Р	ROJECTED	V	ARIANCE for 20	018 and 2019
DEPARTMENTAL OVERHEAD		<u>2019</u>		<u>2020</u>	:	<u>AMOUNT</u>	<u>PERCENT</u>
Wages	\$	2,529,846	\$	2,438,420	\$	(91,426)	-3.75%
Benefits		1,501,051		1,451,959		(49,092)	-3.38%
Travel		38,221		40,740		2,518	6.18%
Contract Services		770,685		1,037,207		266,522	25.70%
Communications		72,896		72,510		(385)	-0.53%
Printing		5,715		5,200		(515)	-9.90%
Repairs & Maintenance		5,016		5,089		73	1.43%
Equipment Rental		-		-		-	
Transportation		15,428		17,100		1,672	9.78%
Premises Rent		90,721		89,523		(1,198)	-1.34%
Other		106,940		121,876		14,936	12.26%
Supplies		50,455		50,115		(340)	-0.68%
Equipment		-		-		-	
Sub-Total Indirect Costs		5,186,974		5,329,738		142,765	2.68%
SWCAP	\$	139,409	\$	139,409		-	0.00%
Leases paid from State funds		357,336		373,112		15,776	4.23%
Administrative Systems (IRIS/ALDER) Unbilled		22,433		54,802		32,369	59.07%
Audit Costs		58,687		33,296		(25,391)	-76.26%
Carryforward		(990,848)		142,266		1,133,114	796.48%
Total Indirect	\$	4,773,991	\$	6,072,623	\$	1,298,632	21.39%
Base	\$	70,003,803	\$	69,658,421	\$	(345,382)	-0.50%
	Ψ	. 0,000,000	Ψ	33,000,421	Ψ	(0-10,002)	0.007
Department-Wide Rate		6.32%		7.40%		1.08%	14.59%
Statewide Rate		0.50%		1.31%		0.81%	61.83%
Combined Dept-Wide and Statewide Rates		6.82%		8.71%		1.89%	21.70%

DEPARTMENT-WIDE

FISCAL YEARS 2019 and 2020

	P	ROJECTED	PROJECTED		VARIAN	ICE
DVR		<u>2019</u>		<u>2020</u>	<u>AMOUNT</u>	<u>PERCENT</u>
Wages	\$	555,148.62	\$	560,879	\$ 5,730	1.02%
Benefits		329,851		316,975	(12,876)	-4.06%
Travel		10,000		16,600	6,600	39.76%
Contract Services		218,600		206,000	(12,600)	-6.12%
Communications		19,000		19,000	-	0.00%
Printing		-		-	-	
Repairs & Maintenance		3,000		3,000	-	0.00%
Equipment Rental		-		-	-	
Transportation		-		-	-	
Premises Rent		25,600		25,600	-	0.00%
Other		11,200		11,200	-	0.00%
Supplies		60,000		60,000	-	0.00%
Equipment		-		-	-	
Sub-Total Indirect Costs		1,232,400		1,219,254	(13,146)	-1.08%
Carryforward	\$	(132,622)	\$	(184,031)	(51,409)	27.93%
Total Indirect	\$	1,099,778	\$	1,035,223	\$ (64,555)	-6.24%
Base	\$	11,661,300	\$	12,154,146	\$ 492,846	4.05%
DVR Division Rate		9.43%		8.52%	-0.91%	-10.68%
Department-Wide Rate		6.32%		7.40%	1.08%	14.59%
Statewide Rate		0.50%		1.31%	0.81%	61.83%
Total Rate		16.25%		17.23%	0.98%	5.69%

DEPARTMENT-WIDE

FISCAL YEARS 2019 and 2020

	Р	ROJECTED	PROJECTED <u>2020</u>		VARIANCE			
<u>DETS</u>		<u>2019</u>			<u>AMOUNT</u>		PERCENT	
Wages	\$	608,429	\$	563,745	\$	(44,684)	-7.93%	
Benefits		355,829		320,107		(35,722)	-11.16%	
Travel		15,000		16,500		1,500	9.09%	
Contract Services		95,400		95,400		-	0.00%	
Communications		18,800		18,800		-	0.00%	
Printing		1,000		1,000		-	0.00%	
Repairs & Maintenance		5,600		5,600		-	0.00%	
Equipment Rental		-		-		-		
Transportation		-		-		-		
Premises Rent		19,100		19,100		-	0.00%	
Other		5,000		62,700		57,700	92.03%	
Supplies		21,600		21,600		21,600	100.00%	
Equipment		-		-		-		
Sub-Total Indirect Costs		1,145,758		1,124,553		395	0.04%	
Carryforward	\$	(141,083)	\$	(62,222)		78,861	0.00%	
Total Indirect	\$	1,004,675	\$	1,062,331	\$	79,256	7.46%	
Base	\$	29,213,342	\$	28,308,947	\$	(904,395)	-3.19%	
DETS Division Rate		3.44%		3.75%		0.31%	8.27%	
Department-Wide Rate		6.32%		7.40%		1.08%	14.59%	
Statewide Rate		0.50%		1.31%		0.81%	61.83%	
Total Rate		10.26%		12.46%		2.20%	17.66%	



ALASKA DEPARTMENT OF
LABOR AND WORKFORCE DEVELOPMENT

THE END